

Marchwood £550,000





### Property

An exciting opportunity arises to purchase this substantial and versatile detached family home situated in a desirable non-estate road within the ever popular residential village of Marchwood. The ground floor layout begins with an entrance porch leading through to the hallway which in turn takes you to: a spacious lounge, open-plan family room, dining room, kitchen-breakfast room, conservatory, and a W.C accessed via the porch. The first floor accommodation consists of four bedrooms, three of which are generous double rooms, and the master benefits from the use of an en-suite bathroom. From the landing there is also a shower room. To the front of the property there is an established garden with ample driveway parking that in turn leads to a garage/workshop. The tandem length garage measures 38 feet in depth and has an 'up-and-over' door to the front and double doors to the rear as well as integral access from within the property. To the rear of the property there is a large garden measuring approximately 125ft in depth and the total plot is approximately a fifth of an acre. The garden is laid to lawn with large patio seating area, allotment area and an array of established plants, bushes, and shrubs. The location is set along a desirable non-through road and is within walking distance of the village amenities. Rarely do properties of this nature stay on the market for long and Brantons expect this to be no exception. As a result of this, an early viewing comes highly recommended to avoid any later disappointment.



### Features

- Substantial Detached Family Home
  Four Bedrooms
- Lounge With Feature Fireplace
- Open-Plan Family Room/ Dining Room
- Spacious Kitchen With Breakfast Bar
- Shower Room & En-suite Bathroom to Master
- Establised Front Garden & Driveway Parking
- Integral Garage/Workshop 38ft in Depth
- Rear Garden Measuring Approx 125ft in Length
- Desirable Non-Estate Location

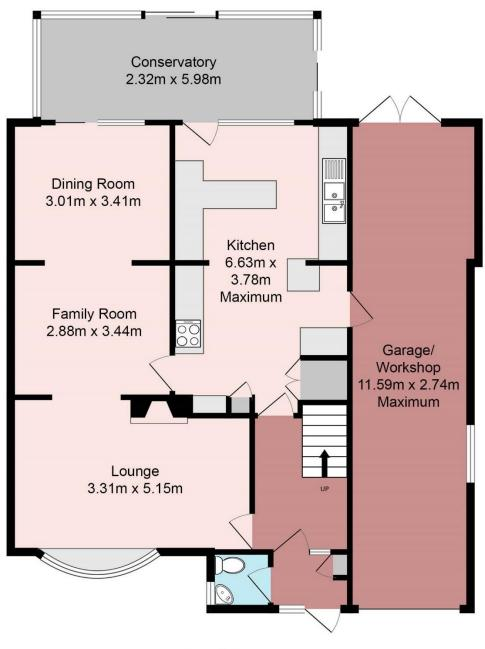


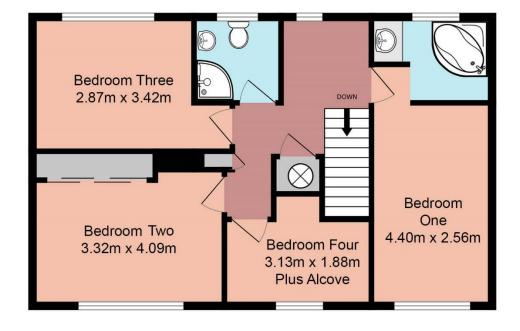
•

#### Area

Marchwood is a village situated on the Eastern edge of the New Forest National Park. The village lies between the towns of Totton and Hythe on the Western shore of Southampton Water. The community expanded rapidly during the 1980s with the development of many new homes.

The older parts of the village retain its character with some of the original homes and properties still remaining. Locally there are both infant and junior schools, small shops and a doctors surgery. The larger commercial centre of Southampton is approximately 7 miles away via the





1st Floor 60.8 sq.m. approx.

Ground Floor 111.6 sq.m. approx.

## Accommodation

Porch 4' 0'' x 5' 7'' (1.22m x 1.71m) Hall 9' 4'' x 6' 9'' (2.85m x 2.05m) Lounge 10' 10'' x 16' 11'' (3.31m x 5.15m) Family Room 9' 5'' x 11' 3'' (2.88m x 3.44m) Dining Room 9' 11'' x 11' 2'' (3.01m x 3.41m) Conservatory 7' 7'' x 19' 7'' (2.32m x 5.98m) Kitchen-Breakfast Room 21' 9'' x 12' 5'' (6.63m x 3.78m) Maximum Downstairs W.C 4' 0'' x 4' 2'' (1.23m x 1.26m) Bedroom One 14' 5'' x 8' 5'' (4.40m x 2.56m) En-suite Bathroom 5' 11'' x 8' 4'' (1.80m x 2.54m) Maximum Bedroom Two 10' 11" x 13' 5" (3.32m x 4.09m) Excl. Wardrobes Bedroom Three 9' 5" x 11' 3" (2.87m x 3.42m) Bedroom Four 10' 3" x 6' 2" (3.13m x 1.88m) Plus Alcove Shower Room 6' 1" x 5' 11" (1.85m x 1.81m)

Integral Garage 38' 0'' x 8' 6'' (11.59m x 2.58m)







### Directions

From our office head south on Salisbury Road/A36. At the roundabout take the 3rd exit on to Ringwood Road /A336. At the round-a-bout take the first exit on to Maynard Road and continue on Juction Road going throught the train gates. At the junction with Rumbridge St turn left then immediatley right on to Eling Lane. Take 2nd right into Rose Road. Take 2nd right into Bartram Road. Join the A35 and at the round-about take the left turn onto A326. At the next junction turn left just before the traffic lights onto Jacobs Gutter Lane. At the round-about take the first exit onto Normandy Way. Turn left into Cracknore Hard Lane.

Distances		Information		
Motorway: 4.0 miles		Local Authority: New Forest District Council		
Southampton Airport: 11.9 miles		Council Tax Band: D		
Southampton City Centre: 7.8 miles		Tenure Type: Freehold		
New Forest Park Boundary: 1.2 miles		School Catchments	Infant:	Marchwood
Train Stations As	hurst: 5.2 miles		Junior	Marchwood
Тс	tton: 3.9 miles		Senior	: Applemore







# **Energy Performance**

Energy performance certificate (EPC) - Find an energy certificate - GOV.UK

MARCHWOOD SOUTHAMPTON SO40 4	Energy rating	Valid until: 21 June 2031	
		Certificate number:	
Property type	C	etached house	
Total floor area	135 square metres		

#### Rules on letting this property

Properties can be let if they have an energy rating from A to E.

You can read guidance for landlords on the regulations and exemptions (https://www.gov.uk/guidance/domestic-private-rented-property-minimum-energy-efficiency-standard-landlordguidance).

#### Energy rating and score

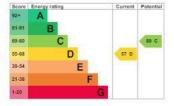
The graph shows this property's current and potential energy rating.

and score, the lower your energy bills are

This property's energy rating is D. It has the potential to be C.

s D. It has the Properties get a rating from A (best) to G (worst) and a score. The better the rating

See how to improve this property's energy efficiency.



likely to be. For properties in England and Wales:

the average energy rating is D the average energy score is 60



# www.brantons.co.uk

Brantons Independent Estate Agents, 9a Salisbury Road, Totton, Southampton, SO40 3HW

# t: 02380 875 020 e: enquiries@brantons.co.uk



While we endeavour to make our sales particulars fair, accurate and reliable, they are only a general guide to the property and, accordingly, if there is any point which is of particular importance to you please contact the office and we will be pleased to check it for you, especially if you are contemplating travelling some distance to view the property. These approximate distances and room sizes are only intended as general guidance. You must verify the dimensions carefully before ordering carpets or any built in furniture. Please note we have not tested the services or any of the equipment or appliances in this property, accordingly we strongly advise prospective buyers to commission their own survey or service report before finalising their offer to purchase. These particulars are issued in good faith but do not constitute representations of fact or form part of any offer or contract. The matters referred to in these particulars should be independently verified by prospective buyers or tenants. Neither Brantons LLP nor any of its employees or agents has any authority to make or give any representation or warranty.