

Guide Price £650,000 Freehold

- Detached Chalet Style Home
  Flexible Four/Three Bedrooms
  Two Bathrooms
- Living Room & Consevatory
  Double Garage & Off Road
  Parking
- South Facing Rear Garden
  Tenure Freehold
- Council Tax E

• EPC - C

Robert Luff & Co are delighted to offer to market this well presented, versatile extended chalet style bungalow situated in the popular location of South Goring, close to local amenities, bus routes and a short distance from Goring sea front. Accommodation comprises an entrance hall, 18fl lounge or Bedroom 1, fitted kitchen, further reception room, conservatory, three further double bedrooms, a bathroom and separate shower room. Other benefits include gas fired central heating and double glazing. Externally is parking to the front for several vehicles, a 30ft double length garage and good size secluded South facing rear garden.





# **Accommodation**

Part glazed door leading into;

#### Entrance Hall

Leaded light double glazed window, Storage cupboard, Double panel radiator, Stairs leading up, Coved and skimmed ceiling.

#### Lounge / Potential Bedroom One 18'0' x 11'11' (5.51 x 3.65)

Double glazed bay window to the front, Two leaded light double glazed windows to the side, Gas, coal effect fireplace with ornamental surround and hearth, Four double panel radiators, Picture Rail, Coved Ceilings

# Kitchen 11'11" x 11'9" (3.65 x 3.60)

Double glazed door and window to the rear, Roll edge worktops with inset stainless steel, one and a half bowl, single drainer sink unit with mixer tap. Range of base units and drawers with matching wall mounted cupboards including a glass fronted display cabinet. Fitted double oven with four ring gas hob above and extractor hood over. Space and plumbing for a washing machine. Space for a fridge freezer. Integrated freezer. Double panel radiator. Tiled flooring.

# Dining Room / Potential Living Room 13'11" $\times$ 11'11" (4.26 $\times$ 3.65)

Double glazed double opening doors to the conservatory. Double panel radiator. Picture rail, Coved ceiling with attractive rose.

#### Conservatory 10'11" x 10'0" (3.35 x 3.07)

Brick base and pitched roof with double glazed double opening doors to the side. Double glazed windows to three sides overlooking the garden. Two double panel radiators.

### Bedroom Three 12'2" x 10'11" (3.73 x 3.35)

Double glazed window to the front. Leaded light double glazed window to the side. Range of fitted wardrobe cupboards and drawers. Double panel radiator. Picture rail, Coved ceiling.

Bedroom Four 10'11'  $\times$  10'2' (3.35  $\times$  3.10) Double glazed window to the side. Triple fitted wardrobes. Single panel radiator. Picture rail. Coved ceiling.

## Shower Room / Wet Room 8'7" x 8'4" (2.64 x 2.56)

Double glazed window to the side. Corner shower with wall mounted controls. Additional walk in shower cubicle. Pedestal wash hand basin. Low level WC. Bidet. Heated towel rail. Part filed walls.

Stairs to half landing, leaded light double glazed window to the side.

# First Floor Landing

Double glazed Veluxe style window to the side.

### Bedroom One 16'2" x 11'6" (4.95 x 3.53)

Two double glazed Veluxe style windows to the side. Fitted storage cupboards. Double panel radiator. Skimmed ceiling.

Double glazed Veluxe style window to the side. Panel enclosed bath with mixer tap and telephone style hand held shower attachment. Low level WC. Pedestal wash hand basin. Storage cupboards. Double panel radiator.

### Garage (Double Length )

Up and over door. Double glazed door giving side access. Double glazed window to the side

Mainly block paved providing off road parking for several cars. Area of lawn with shrubs.

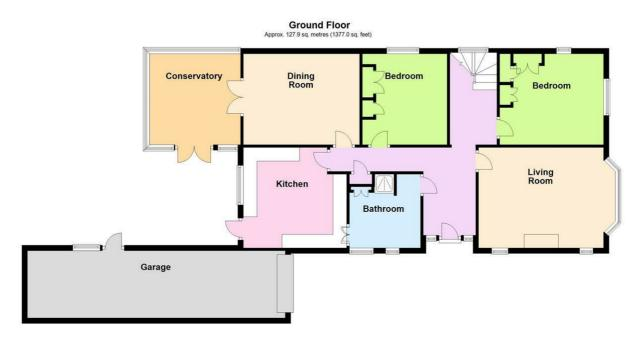
Enclosed and being of a Southerly aspect with a block paved patio area and an area of lawn with mature shrubs and trees. Totally enclosed and secluded.







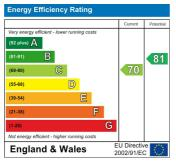





First Floor



Total area: approx. 163.0 sq. metres (1754.7 sq. feet)





The information provided about this property does not constitute or form any part of an offer or contract, nor may it be regarded as representations. All interested parties must verify accuracy and your solicitor must verify tenure/lease information, fixtures and fittings and, where the property has been extended/converted, planning/building regulation consents. All dimensions are approximate and quoted for guidance only as are floor plans which are not to scale and their accuracy cannot be confirmed. References to appliances and/or services does not imply that they are necessarily in working order or fit for the purpose.