

Total area: approx. 143.6 sq. metres (1545.3 sq. feet)






Estate Agency Act 1979

These particulars, whilst believed to be accurate, are set out for guidance only and do not constitute any part of an offer or contract - intending purchasers or tenants should not rely on them as statements or representations of fact, but must satisfy the mselves by inspection or otherwise as to their accuracy. No person in the employment of JH Homes has the authority to make any representation or warranty in relation to the property. All electrical appliances mentioned, power points or heating systems have not been tested by this office and therefore cannot be guaranteed to be in working order. All measurements are approximate in these details





3



12 Manor Park, Barrow-in-Furness, LA13 9UW

For more information call 01229 445004

2 New Market Street Ulverston Cumbria LA12 7LN www.jhhomes.net or contact@jhhomes.net

3

£399,000



2



GARAGE & PARKING

Executive style detached family home set towards the head of a highly desirable cul-de-sac nestled between Abbey Road and Rating Lane, Barrow in Furness which is being sold with no chain. Built circa 1988, this wonderful home has been well maintained and updated to include an extension above the garage offering an additional reception room with dual aspect windows, upgraded kitchen, Karndean flooring, luxury en-suite and ground floor cloaks/WC. Comprising of entrance hallway, spacious lounge with living flame gas fire, dining room with French Style double doors, ground floor cloakroom, fully fitted kitchen and to the first floor three double bedrooms, master with en suite, family bathroom and secondary reception room. Complete with gas central heating system, uPVC and wooden double glazing, off road parking, garage, gardens to front and enclosed rear patio. Conveniently close is Furness General Hospital, Barrow Sixth Form College, St Bernard's Catholic High School, Chetwynde School and regular bus routes to and from Barrow to Ulverston.







DIRECTIONS

Entering Barrow via Abbey Road from Mill Brow roundabout and with Furness General Hospital on your right, continue past the left turn into Rating Lane, and take the next left into Leith Flat Brow and immediate right into Manor Park where the property can be found on your right hand side.

The property can be found by using the following "What Three Words" https://w3w.co/writings.fluctuate.briefer






GENERAL INFORMATION


TENURE: Freehold

COUNCIL TAX: E

LOCAL AUTHORITY: Westmorland & Furness District Council

SERVICES: Mains drainage, gas, water and electricity are all connected





Accessed through a PVC door with glazed inserts into:

ENTRANCE HALL

Radiator, door to lounge, kitchen, cloaks/WC and stairs to first floor.

LOUNGE

16' 2" x 12' 4" (4.94m x 3.77m) Two uPVC double glazed window to front and side, feature coal effect living flame gas fire with modern surround and lighting, radiator and double doors to:

DINING ROOM

9' 2" x 8' 10" (2.81m x 2.70m) PVC double doors to rear garden, radiator, coving to ceiling and ceiling light point.

KITCHEN

14' 0" x 9' 0" (4.28m x 2.75m) Fitted with a superior range of base, wall and drawer units with granite style worktop over incorporating sink with mixer tap and matching splashbacks/upstands. Space and point for Belling range style cooker, integrated fridge/freezer and washing machine. Radiator, spot lights to ceiling, uPVC double glazed window and door leading to rear garden.

CLOAKROOM/WC

Two piece suite comprising of WC and wash hand vanity basin. Radiator, window to front and ceiling light point.

GALLERIED LANDING

Access to all bedrooms, secondary reception room and family bathroom. Airing cupboard housing hot water tank and radiator.



MASTER BEDROOM

15' 3" x 9' 2" (4.66m x 2.80m) Double room with two uPVC double glazed windows to side and rear, ceiling light point and radiator. Door to:

ENSUITE

Three piece suite comprising of WC, pedestal wash hand basin with mixer tap and shower cubicle. Heated towel rail, fully tiled to walls, spot light to ceiling and uPVC double glazed window.

BEDROOM

12' 2" x 10' 0" (3.72m x 3.07m) Further double room with wooden double glazed bow window to front, ceiling light point and radiator.

BEDROOM

11' 1" x 7' 1" (3.40m x 2.17m) UPVC double glazed window to front, ceiling light point and radiator.

SECONDARY RECEPTION ROOM/POTENTIAL BEDROOM

17' 3" x 9' 1" (5.27m x 2.78m) Dual aspect wooden windows, wooden flooring, ceiling light point and radiator.

BATHROOM

Three piece suite comprising of WC, pedestal wash hand basin with mixer tap and corner bath. Tiled to midway height, ceiling light point and opaque uPVC double glazed window.

GARAGE

17' 3" x 9' 1" (5.27m x 2.78m)

Window, up and over door, wall mounted boiler for the hot water and heating system, light and power. Inspection pit and pedestrian door to rear garden.

EXTERIOR

Off road parking giving access to the garage, front garden area with lawn and two side aspect accesses. Enclosed rear garden with lawned area. feature patio and seating area.

WORKSHOP

Light and power.