



Summit Road, Walthamstow, London, E17 Offers In Excess Of £400,000

Leasehold

- Ground floor conversion flat
- 2 Double bedrooms
- Double glazed & gas central heating
- Open plan lounge/kitchen
- Walthamstow Village location
- Walthamstow Central Tube station: 0.5 mile
- EPC rating: D (64)
- Council tax band: B
- Communal front garden
- Internal: 519 sq ft (48 sq m)

This charming ground-floor flat in Walthamstow Village features two bedrooms and offers the perfect blend of modern comfort and functional living, ideal for a young professional.

Step inside the home, to a spacious open-plan living room and kitchen, with plenty of sleek storage. The well-designed layout offers a comfortable and practical living space, ideal for relaxing and entertaining. Moving down the hall, you'll find a bedroom, a bathroom, and a second bedroom.

Right outside your front door is a treasure trove of local amenities on Orford Road. From award-winning shops and cosy cafes to vibrant pubs and restaurants, including Eat 17, The Nags Head, and the Village Bakery, there's something for everyone. Explore The Ravenswood Estate, with an eclectic mix of breweries, a gin palace, and the famous God's Own Junkyard. Commuting is a breeze with Walthamstow Central Station just a short walk away, offering access to the Overground and Victoria Line.

This delightful flat offers a unique opportunity to live in one of London's most sought-after neighbourhoods. Shall we take a look?

Summit Road, Walthamstow, London, E17

DIMENSIONS

FLOORPLAN

Entrance Via front entrance door leading directly into:

Open Plan Lounge/kitchen 15'3 x 13'9 (4.65m x 4.19m)

Bedroom One 11'4 x 8'6 (3.45m x 2.59m)

Bedroom Two 9'11 x 7'5 (3.02m x 2.26m)

Bathroom 9'11 x 5'1 (3.02m x 1.55m)

Communal Front Garden

Additional Information:

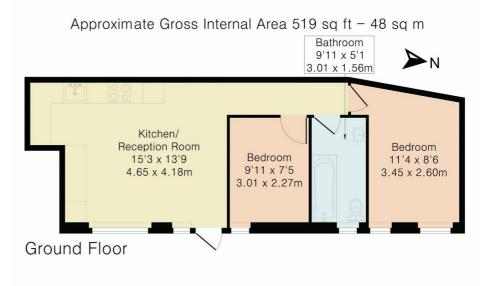
Lease Term: From and including 1 January 2015 to and including 31 December 2139 (124 year term) Lease remaining: 115 years remaining. Ground Rent: £0 per annum. Service Charge: £150 per annum. Local Authority: London Borough Of Waltham Forest Council Tax Band: B

Notice:

All photographs are provided for guidance only.

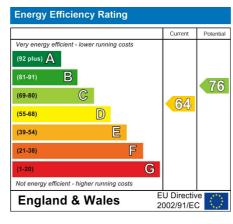
Disclaimer:

The information provided about this property does not constitute or form part of any offer or contract, nor may it be relied upon as representations or statements of fact. All measurements are approximate and should be used as a guide only. Any systems, services or appliances listed herein have not been tested by us and therefore we cannot verify or guarantee they are in working order. Details of planning and building regulations for any works carried out on the property should be specifically verified by the purchasers' conveyancer or solicitor, as should tenure/lease information (where appropriate).

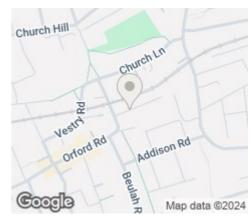




EPC RATING



LOCATION



hello@estateseast.co.uk 020 8520 9300 estateseast.co.uk



You may download, store and use the material for your own personal use and research. You many not republish, retransmit or otherwise make the material available to any party or make the same available on any website, online service or bulletin board of your own or of any other party or make the same available in hard copy or in any other media without the website owner's express prior written consent. The website owner's copyright must remain on all reproductions of material taken from this website.