



'NEWBUILD' SHOULD BE A DIRTY WORD

Refurbished and redesigned workspace, offering a range of suites from 3,945 sq ft to 19,335 sq ft

SAME & DIFFERENT


The original, only better.

One of the most established business parks in Europe, Stockley Park has been home to numerous companies across a wide range of sectors. Refurbished and distinctive, with activated space to strengthen community-building, the park is accessible to all business sizes.

We encourage taking time for physical, mental and social wellbeing, offering 88 acres dotted with lakes and 140,000 trees along with amenities like jogging and cycle paths, a Think-Tank meeting pod, picnic tables and street-food vendors.









ATTHEHEART OF THINGS

Offering an Event Space and Communal 1,260 sq ft Business Lounge with access for all


ACCESSIBLE TO ALL SIZES **OF BUSINESS**

These high quality refurbished suites have been designed with flexibility in mind and can be conjoined as necessary. Big is not always better and the quality of the suites combined with the thoughtfully designed business lounge will provide SMEs as well as established larger business the right space to thrive.













TAKE A WALK ON THE WILD SIDE



INNUMBERS

7

Awarded with a Green Flag 7 years in a row

15

Minutes from Heathrow Airport 2

Elizabeth Line stations in close proximity

88

Acres of award winning parks

140

Thousand trees and dotted with lakes

75%

Less energy used from LED light bulbs

100%

Of garden waste is recycled

10

Lakes stocked with carp, golden orf and goldfish


37

Opened 37 years ago by The Prince of Wales

23

Breeding bird species

21





Stockley Park boasts 88 acres of beautiful Grade II listed parks and gardens, replete with several lakes and 140,000 trees. The space has been thoughtfully augmented with features to boost wellbeing, from jogging and cycle paths to picnic tables and street food traders - there's even a Think-Tank meeting pod.


DESIGNED TO LAY DOWN ROOTS











OVER 100 EVENTS PER YEAR

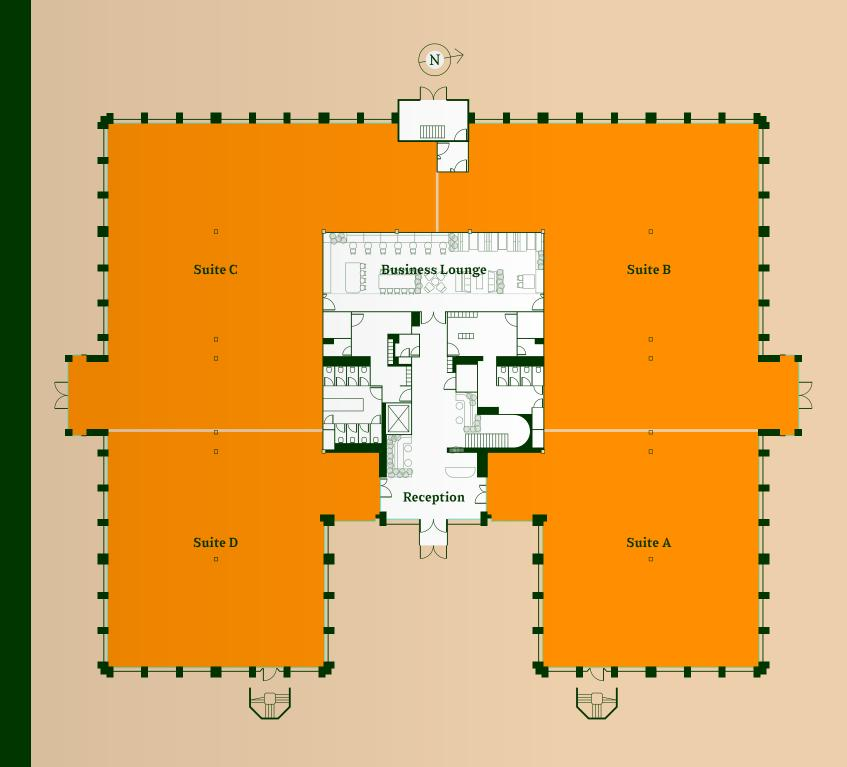


A varied and wide-ranging enlivenment programme runs year-round, combining seasonal activities with regular events to offer boundless opportunities for run, learning, relaxation and social engagement. It's easy to join up using the Stockley Portal.




SCHEDULE OF AREAS

Ground Floor	sq ft	sq m
Suite A	3,965 sq ft	368 sq m
Suite B	5,645 sq ft	525 sq m
Suite C	5,800 sq ft	539 sq m
Suite D	3,945 sq ft	366 sq m
Ground Floor Office Total	19,355 sq ft	1,797 sq m
Business Lounge	1,260 sq ft	117 sq m



26 Stockley Park
Plan not so scale. For indicative purposes only.



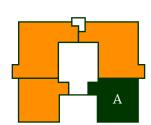




SUITE A

 $3,965 \operatorname{sq} \operatorname{ft} / 368 \operatorname{sq} \operatorname{m}$

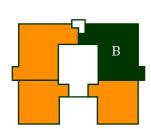






SUITE B $5,645 \operatorname{sq} \operatorname{ft} / 525 \operatorname{sq} \operatorname{m}$



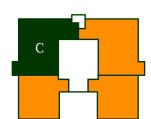




SUITE C

 $5,800 \, \text{sq ft} / 539 \, \text{sq m}$









ESTABLISHED BUT ALWAYS CHANGING.





Communal 1,260 sq ft Business Lounge with beverage offering



Generous reception area providing touch down spaces and banquette seating zones



Concierge service provided within reception, including numerous building events



Building is in a lakeside location set within Grade II listed parks and gardens



Communal outdoor breakout space with landscaping



Awarded the Wildlife Trusts Biodiversity Benchmark Award



143 parking spaces, parking ratio of 1:283 sq ft



20 EV charging spaces provided by 10 dual electrical charging points.



38 secure cycle spaces, including hub for basic maintenance



5 showers in total, with basic provisions as standard



48 lockers, providing ample space to prepare for the day ahead



LED street lights fitted across all estate roads reducing energy consumption by 75%

PLANE & SIMPLE

Only 15 mins from Heathrow with access to central London in under 40 mins

3TFL BUS ROUTES

AND FREE SHUTTLE
BUSES TO NATIONAL
RAIL SERVICES

7 MINUTES – BUS EVERY 12 MINUTES

TO HAYES AND HARLINGTON STATION

15 MINUTES

TO HEATHROW INTERNATIONAL AIRPORT

40 MINUTES

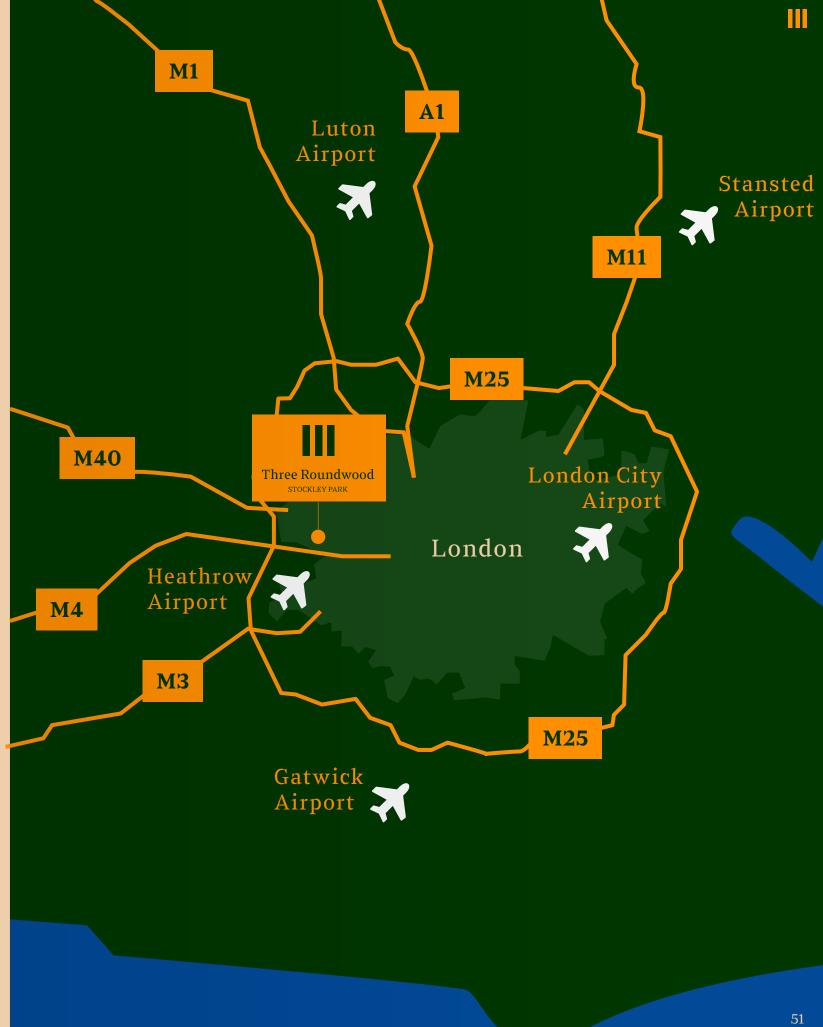
INTO CENTRAL LONDON VIA THE ELIZABETH LINE

ELIZABETH LINE

(VIA HAYES AND HARLINGTON)

- Hayes & Harlington
- Ealing Broadway
 11 mins
- London Paddington
 20 mins
- Bond Street24 mins
- London Heathrow (T5)





ON SITE

Park Management

1 Management & Security

Food and Drink

- 2 Quayside
- 3 Costa
- 4 Greggs
- 5 Subway
- 6 The Set
- 7 The Orangery

Accommodation

8 Travelodge

Fitness

- 9 Nuffield Health
- 10 Trim Trail

Recreational Areas

- 11 Science Corner
- 12 The Retreat
- 13 Turtle Mound Dock
- 14 The Squareabout
- **15** Boules Junction





threeroundwood.com



Guy Parkes

gparkes@vailwilliams.co.uk 07788188874 **Andrew Baillie**

abaillie@vailwilliams.co.uk 07502 233 770



Kate Clark

kate.clark@jll.com 07802789702

These particulars are not an offer or contract, nor part of one. Any information given is entirely without responsibility. April 2024.