



HI

HIVE PROVIDES HIGH QUALITY

**CONTEMPORARY OFFICE** 

ACCOMMODATION WITHIN A BEAUTIFU PARK SETTING.

join world class companies within a vibrant business community and established office location





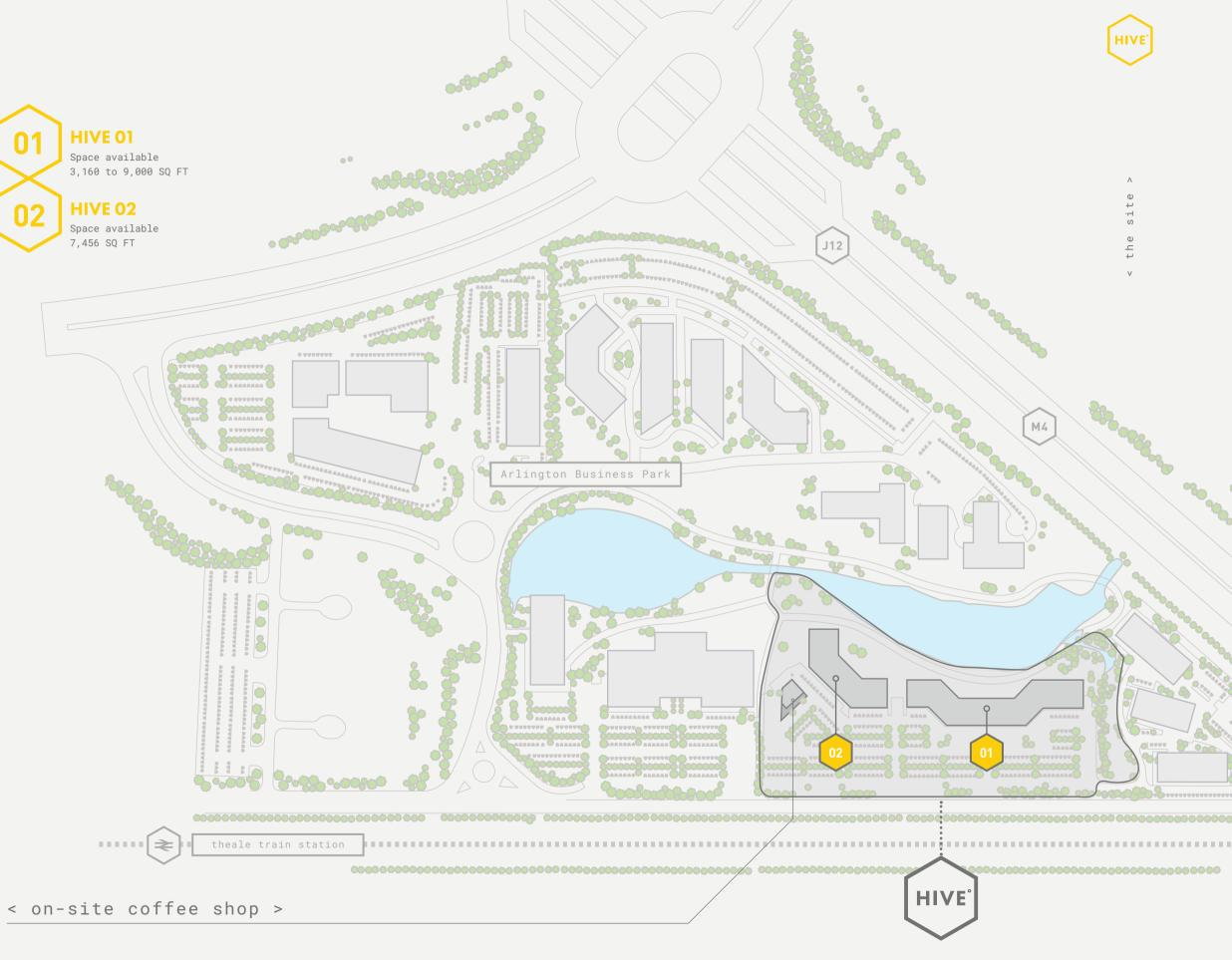
## < the site >

The hive is set within Arlington Business Park, Theale, which is home to a number of well known companies such as Nokia, Wrigley and Direct Wines.

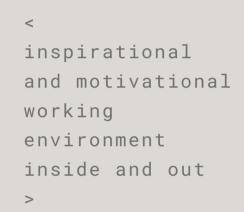
The park location combines a breathtaking natural environment with an abundance of facilities and amenities including a new cafe outside the front of Hive 2.

















< reception >

**MAKE AN** 



contemporary reception with direct access and views of the lake and landscaped grounds

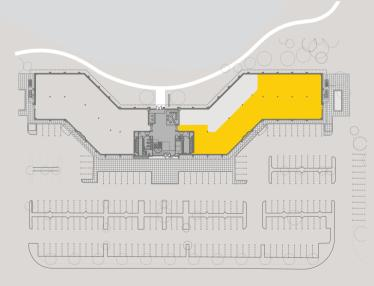












The bright and efficient floor space is framed by stunning views across the lake and landscaping.

FLOOR	SUITE	SQ FT SQ M
01	-	LET TO NOKIA
GROUND	WEST	LET TO NOKIA
GROUND	PART EAST	LET TO WESTCOAST
GROUND	PART EAST	9,000 836

- + Double height lobby/reception
- + Passenger lifts and feature stairs
- + WCs and dedicated shower block
- + New suspended metal ceiling
- + LED LG 7 lighting
- + EPC B rating
- + Variable refrigerant volume system
- + Building Management System (BMS)
- + Door access system/intercom and CCTV cameras
- + Fully accessed raised floor
- + Car parking ratio 1:209
- + On-site café amenity









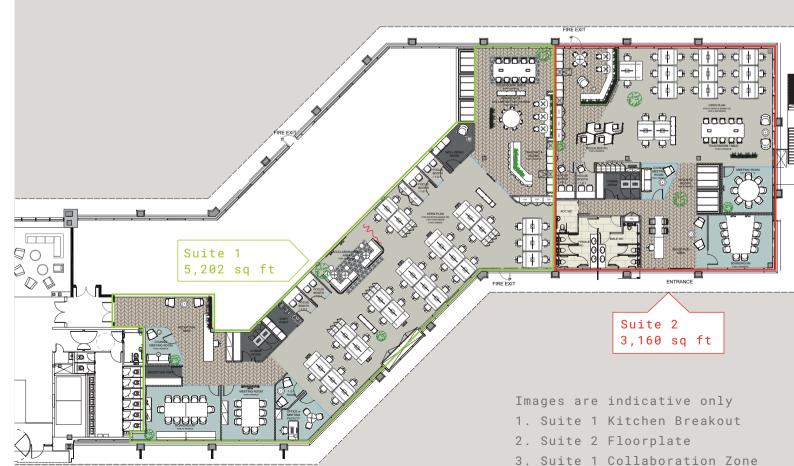
## SUITE ONE

- 1 x Reception Area
- 1 x Lounge Meeting Room
- 1 x Reception Prep Room
- 1 x Boardroom (12 Person)
- 1 x Meeting Room (8 person)
- 1 x One to One Meeting Room
- 1 x Comms Room
- 4 x One to One Focus Booths (enclosed)
- 1 x Collaboration Area (10 person)
- 1 x Copy Area (Office Hub)
- 1 x Office with Meeting Facility
- 40 x Open Plan Desks
- 6 x Open Plan Hot Desks
- 1 x Well Being Room
- 1 x Tea Point and Island Unit
- 1 x Break out and Collaboration Lounge
- 1 x Touch Down Table (10 person)
- 3 x Acoustic Booths

Various Locker and Storage Options

## SUITE TWO

- 1 x Reception Area
- 1 x Lounge Meeting Room
- 1 x Boardroom (10 Person)
- 2 x Acoustic Booths
- 1 x Meeting Room (8 Person)
- 1 x Comms Room
- 2 x One to One Focus Booths (enclosed)
- 4 x Focus Booths (open)
- 1 x Touchdown Table (10 person)
- 20 x Open Plan Desks
- 1 x Tea Point and Break out Area
- 2 x Open One to One Meeting Spaces
- Various Locker and Storage Options
- Male, Female and Accessible Toilets









Hive 02 has undergone a stunning transformation to provide contemporary office accommodation.

>






A fully glazed, double height reception creates a bright and welcoming arrival experience



**ARRIVE IN** 






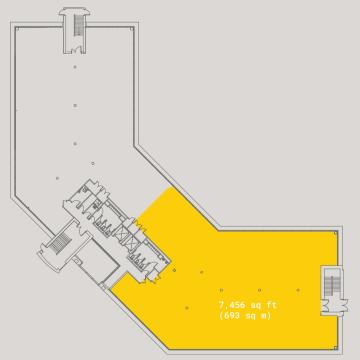












Light and open floor space with panoramic lakeside views creates a perfect working environment.

FLOOR	SQ FT	SQ M
02	LET TO CORNERSTONE	
PART 01	LET TO ARCUM	
PART 01	7,456	693
PART GR	LET TO ROLAND EUROPE	
PART GR	LET TO IC RESOURCES	

- Impressive double height lobby/reception
- Passenger lifts
- WCs and showers
- Suspended ceiling
- LED lighting
- EPC Rating C
- Air condition system
- Building Management System (BMS)
- Door access system/intercom and CCTV cameras
- Fully accessed raised floor
- Car parking ratio of 1:209 sq ft
- On-site café amenity









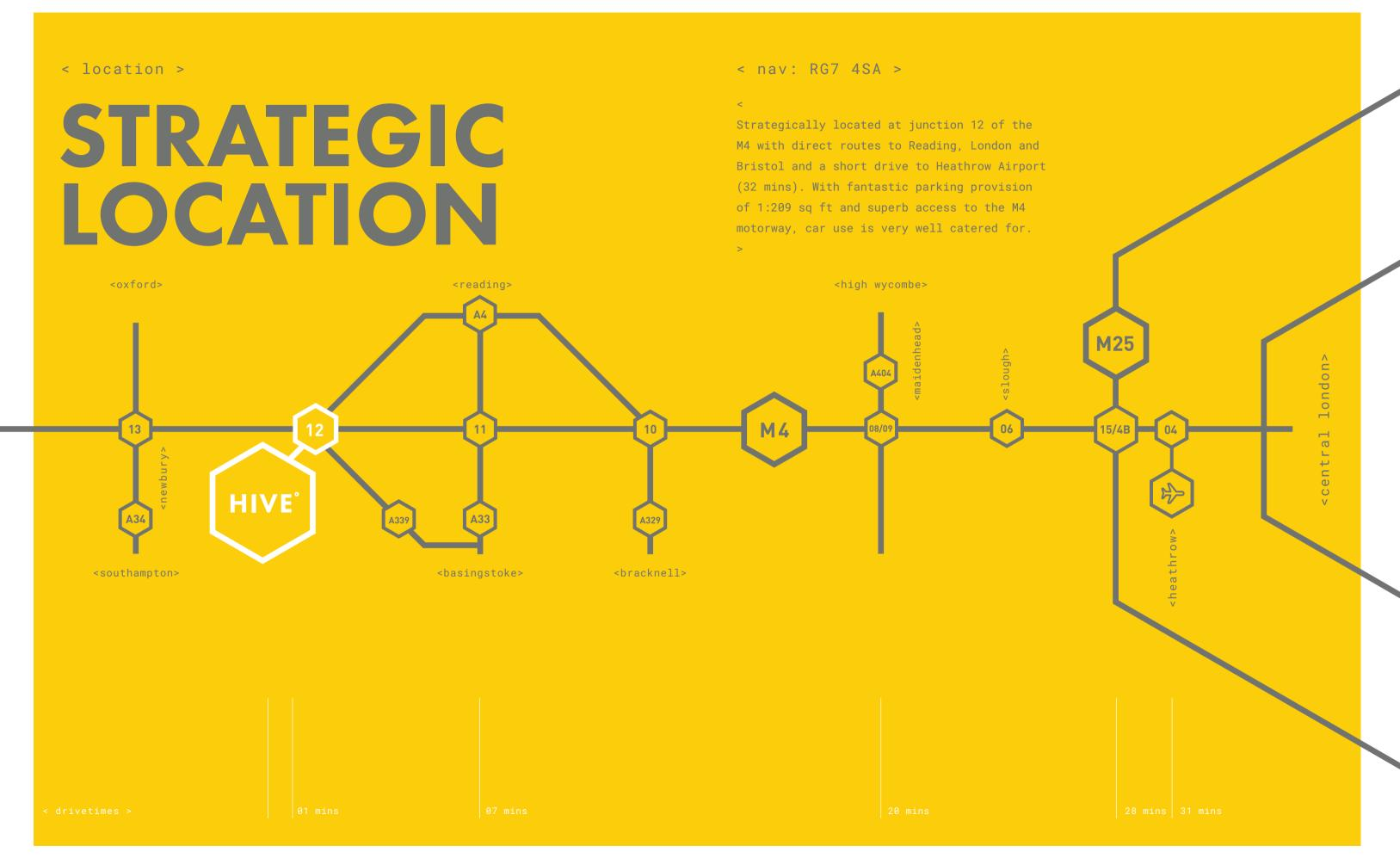




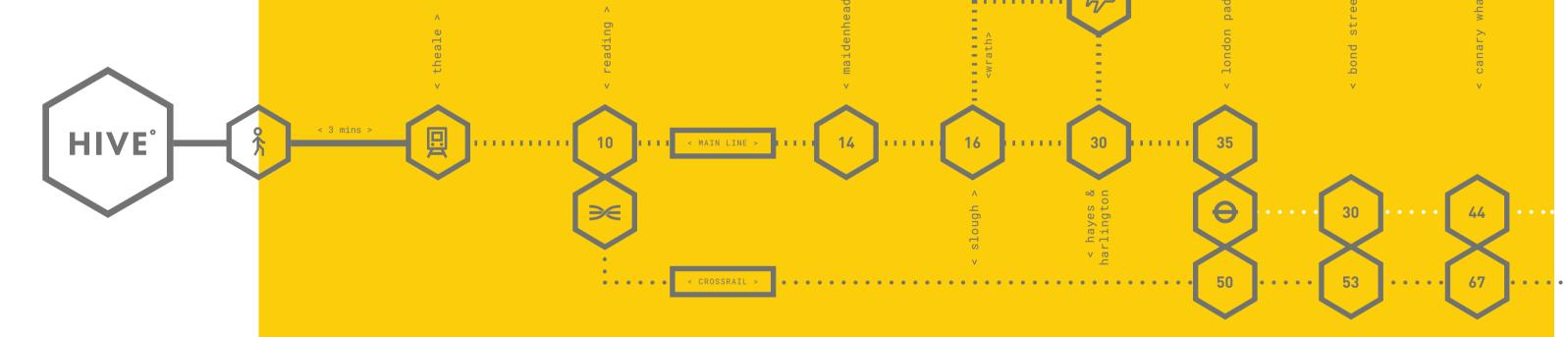
The first floor suite is to be provided fully fitted ready for occupation. The suite will allow for expansion of workstations as required and offers extensive space for collaboration and informal meetings.

- 1 x Welcome Zone (8 Person Collaboration Table)
- 2 x Meeting Room (4 Person)
- 1 x Open Collaboration Zone (6 People)
- 1 x Open Collaboration Zone (5 Person)
- 2 x Acoustic Booths
- 1 x Storeroom
- 1 x Quiet Working Area / Room
- 1 x Comms Room
- 1 x Kitchen / Breakout Area (25 Person)
- 2 x Meeting Room (8 Person)
- 1 x Meeting Room (6 Person)
- 1 x Soft Meeting Room (5 Person)
- 50 x Open Plan Desks

Various Lockers and Storage



# BE CONNECTED



< connections >

Train (existing)

Train (future)

London Underground

Theale Railway station, a few minutes walk from The Hive provides direct access to London Paddington taking 45 minutes, together with a local service to Reading and Newbury.

Reading station has undergone a £850M upgrade with 5 new platforms, a new concourse and provides fast connections to Bristol and Wales, Oxford and Birmingham and Basingstoke and the South Coast.

Elizabeth Line trains run from Reading directly to numerous key London locations.

- + Reading to Paddington 25 minutes
- + Reading to West End (Bond St) 30 minutes
- + Reading to City (Liverpool St) 36 minutes
- + Reading to Canary Wharf 44 Minutes

The bus stop on the Park provides public transport every 20 minutes at peak times to and from Reading Town Centre.



<

In addition to the excellent local amenities, The Hive has recently launched a stylish coffee shop/ café between Hive 02 and Hive 03. Whether it's a morning meeting, a private place to work or simply a lunch break, Blend



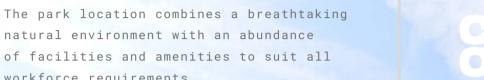








PARK LIFE























# HIVE 01

Space available 3,160 to 9,000 sq ft

**n**2

# HIVE 01

Space available 7,456 sq ft

## Arabella Macrae

- e. amacrae@vailwilliams.com
- m. 07775 862 913

#### Andrew Baillie

- e. abaillie@vailwilliams.com
- m. 07502 233 770



#### Andy Nixon

- e. andy.nixon@knightfrank.com
- m. 07973 924 947

### Oliver Appleyard

- e. oliver.appleyard@knightfrank.com
- m. 07790 974 577



For themselves and for vendors or lessors of this property, whose agents they are, gives notice that: 1/ The particulars are produced in good faith, but are a general guide only and do not constitute any part of a contract. 2/ No person in the employment of the agent(s) has any authority to make or give any representation or warranty whatsoever in relation to this property. 3/ The property is offered subject to contract and unless otherwise stated all rents are quoted exclusive of VAT. 4/ Nothing in these particulars should be deemed a statement that the property is in good condition, or that any services or facilities are in working order. 5/ Unless otherwise stated, no investigations have been made regarding pollution, or potential land, air or water contamination. Interested parties are advised to carry out their own investigations if required.



