

Floor Plan

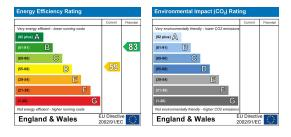
CHURCHILL AVENUE Approximate Gross Internal Area 1370 sq ft / 127.3 sq m LIVING ROOM 23'4" x 12'6" (7.1m x 3.8m) GROUND FLOOR GROSS INTERNAL FLOOR AREA 953 SQ FT FIRST FLOOR GROSS INTERNAL FLOOR AREA 417 SQ FT

Although every attempt has been made to ensure accuracy, all measurements are approximate and no responsibility is taken for any error, omission, or mid-statement. This floor plan is for illustrative purposes only and not to scale. Measured in accordance to RICS standards.


Viewing

Please contact us on 02477 170170 if you wish to arrange a viewing appointment for this property or require further information.

Energy Efficiency Graph



These particulars, whilst believed to be accurate are set out as a general outline only for guidance and do not constitute any part of an offer or contract. Intending purchasers should not rely on them as statements of representation of fact, but must satisfy themselves by inspection or otherwise as to their accuracy. No person in this firms employment has the authority to make or give any representation or warranty in respect of the property.








156 Churchill Avenue

Foleshill, Coventry CV6 5JG





156 Churchill Avenue

Foleshill, Coventry CV6 5JG

Offers Over £220,000



Approach

Lounge/Dining 23'5 x 12'4

Kitchen 19'9 x 7'8

Ground Floor Shower Room $6'10 \times 6'2$

Hallway Landing

Bedroom One 11'9 x 11'9

Bedroom Two 10'9 x 10'9

Bedroom Three 7'10 x 7'2

Rear Garden

Garage 20'4 × 10'9

Family Bathroom 5'10 x 5'6





