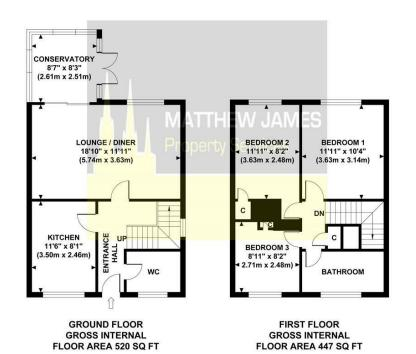


Floor Plan

HILLFRAY DRIVE Approximate Gross Internal Area 967 sq ft / 89.80 sq m

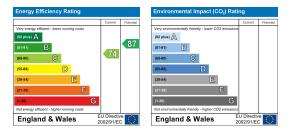


Although every attempt has been made to ensure accuracy, all measurements are approximate and no responsibility is taken for any error, omission, or mid-statement. This floor plan is for illustrative purposes only and not to scale. Measured in accordance to RICS standards.

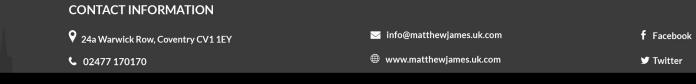
Viewing

Please contact us on 02477 170170 if you wish to arrange a viewing appointment for this property or require further information.

Energy Efficiency Graph



These particulars, whilst believed to be accurate are set out as a general outline only for guidance and do not constitute any part of an offer or contract. Intending purchasers should not rely on them as statements of representation of fact, but must satisfy themselves by inspection or otherwise as to their accuracy. No person in this firms employment has the authority to make or give any representation or warranty in respect of the property.





39 Hillfray Drive

Whitley, Coventry CV3 4FW



Property Services

39 Hillfray Drive

Whitley, Coventry CV3 4FW

Offers Over £225,000



Driveway

Entrance Hallway

Downstairs Cloakroom 6'10 x 5'6

Kitchen 11'6 x 8'1

Lounge/Diner 18'10 x 11'11

Conservatory 8'7x 8'3

Upstairs Landing

Bedroom One 11'11 × 10'4

Bedroom Two 11'11 x 8'2

Bedroom Three 8'11 x 8'2

Family Bathroom 10'1 × 5'5

Rear Garden

Garage





