

Grade II Listed 18th Century townhouse Elegant period features Generous proportions and beautifully presented 4 double bedrooms, 2 bathrooms 2 reception rooms Large 100ft walled garden Town centre position Useful outbuildings









The Barn, Swan Barton, Sherston, Wiltshire, SN16 OLJ James Pyle Ltd trading as James Pyle & Co. Registered in England & Wales No: 08184953

Price Guide: £665,000

Approximately 1,824 sq.ft excluding outbuildings

'A truly beautiful Grade II listed Georgian townhouse coupled with a wonderful 100ft walled garden'



This beautiful Grade II listed townhouse is a prime example of the elegance and charm of Georgian architecture. Dating back to the early 18th Century with a later Victorian extension at the rear, the property boasts superb proportions emphasised by excellent ceiling height and large sash windows providing ample natural light. An abundance of original period features have been retained including magnificent flagstone flooring, wooden floorboards and timber beams. Spanning over three floors, the generous and tastefully presented accommodation extends to around 1,824 sq.ft. coupled with a range of useful outbuildings.

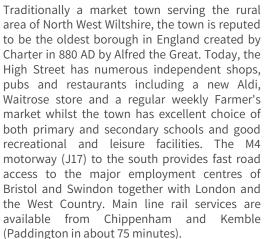
An entrance hall to the side opens to the principal ground floor accommodation comprising two reception rooms and a kitchen. The living room and the dining room both feature open fireplaces. The bespoke fitted kitchen includes an integrated dishwasher, fridge and Rangecooker, whilst a stable door opens to the wonderful garden. Beside the stairs, there is a useful WC/utility room and store cupboard. On on the southern edge of The Cotswolds.

the first floor, there are three double bedrooms and the family bathroom. The main bathroom is superbly equipped with dual sinks, a large walkin shower and separate bath. On the top floor there is a further double bedroom with an ensuite shower room plus a charming office offering versatility.

The property is accompanied by surprisingly large walled garden which is a particular feature extending to around 100ft long. Benefitting from a sunny easterly aspect, the garden has been thoughtfully landscaped incorporating a secluded seating terrace off the back of the house ideal for entertaining. Well-established borders of lavender and hydrangeas adjoin the large lawn interspersed with fruit trees which leads to another patio terrace at the far end. There is a range of useful outbuildings providing storage with electricity connected, offering great scope for evolving subject to planning.

Situation

Malmesbury is an ancient hilltop town situated



Additional Information

The property is Freehold with mains gas central heating, mains drainage, water and electricity. The property is located within a conservation area. Superfast broadband is available and there are some limitations to mobile phone coverage. Information taken from the Ofcom mobile and broadband checker, please see the website for

more information. Wiltshire Council Tax Band E.

Directions

From the market cross follow the one-way street and turn left onto Oxford Street. The property is then found on the right hand side.

Postcode SN16 9AX What3words: ///extensive.impulsive.amending











James Pyle Holdings Ltd and any parties they are acting for hereby give notice that these details are for

trading name of James Pyle Holdings Ltd, registered in England & Wales. Registered number 10927906



Main House Area: 169.5 m.sq ... 1824 sq.ft Total Area: 187.1 m² ... 2014 ft²

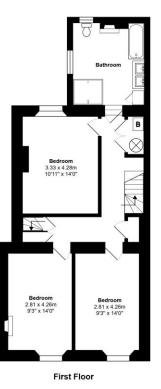
All measurements are approximate and for display purposes only

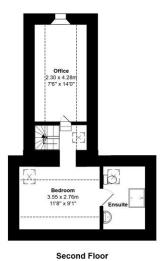












guidance only and cannot guarantee accuracy of any description, dimension, condition or any required permission for occupation and use. It is not company policy to test any services or appliances in properties offered for sale and these should be verified by the purchaser's solicitors. James Pyle Holdings Ltd will not be liable for any loss arising from the use of these details. No responsibility is taken for any errors, omissions or misstatements within these particulars. It should not be assumed that the property has all the necessary planning, building regulation or other consents. These particulars do not form any part of any offer or contract and must not be relied upon as statements or representations of fact. James Pyle & Co is a

COTSWOLD & COUNTY (HEAD OFFICE) The Barn, Swan Barton, Sherston SN16 oLJ 01666 840 886 or 01452 812 054 | 0207 0791 577

LONDON (ASSOCIATE OFFICE) 121 Park Lane, Mayfair W1k 7AG