

Double-fronted period cottage Outstanding rural position with fabulous views Haven for peace and quiet Character features 3 bedrooms Living room with wood-burning stove Mature sunny garden Garage No onward chain



01666 840 886 jamespyle.co.uk





The Barn, Swan Barton, Sherston, Wiltshire, SN16 OLI James Pyle Ltd trading as James Pyle & Co. Registered in England & Wales No: 08184953

Price Guide: £510,000

Approximately 1,196 sq.ft excluding garage

'An idyllic rural location for total peace and quiet overlooking the Cotswold escarpment, a pretty double-fronted period cottage available with no onward chain'



## **The Property**

Offering peace and tranquillity, this traditional double fronted period cottage occupies an enviable position within Inglestone Common boasting far-reaching views over the Cotswold escarpment. Constructed of natural stone, the cottage showcases many character features Situation internally whilst sitting within a goodextends to around 1,200 sq.ft. arranged over two floors.

The ground floor layout includes a large dual-aspect reception room with a woodburning stove set within a stone fireplace, window seats, and timber stairs rising to woodland. This is a protected area which the first floor. The modern fitted kitchen/breakfast room adjoins a large L- Interest. Only 1 mile away is the excellent shaped conservatory. On the first floor, village of Hawkesbury Upton which has a

bathroom. The main bedroom is fitted with ample wardrobes.

Externally, the garden is arranged to the southerly aspect of the cottage benefitting from the sun all day. The cottage has the excellent addition of a single garage.

sized mature plot. The accommodation Inglestone Common is one of the best locally kept secret locations, nestled against the Cotswold escarpment providing a beautiful backdrop of rolling hills, Inglestone Common is a Wildlife Trust nature reserve of some 700 acres of common land and magnificent ancient is designated as a Site of Special Scientific there are three bedrooms and a host of facilities including a popular

primary school, village shop, two pubs Directions and an active village hall. Local towns include Wotton-under-Edge (5 miles) and From the A46, follow France Lane to Chipping Sodbury (6 miles) which have further amenities and secondary school options. The centre of Bristol is accessible within 30 minutes drive. Yate train station is only 8 miles away whilst the A46 is just 3 miles away providing easy access to the M4 and M5.

## **Additional Information**

We understand the property is Freehold with electric storage heating, shared septic tank drainage, mains water and electricity. Fibre optic broadband is available and there are some limitations to mobile phone coverage. Please check the Ofcom mobile and broadband checker website for more information. South Gloucestershire Council Tax Band E.

Hawkesbury Upton. Proceed through the village continuing towards Hillesley. By the Somerset Monument, take the left hand turn towards Wickwar. At the bottom of the hill, pass over the cattle grid and the cottage is located on the left overlooking the triangle.

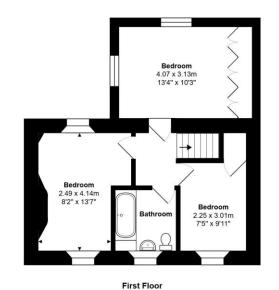
Postcode GL9 1BP What3words: ///success.different.downfield



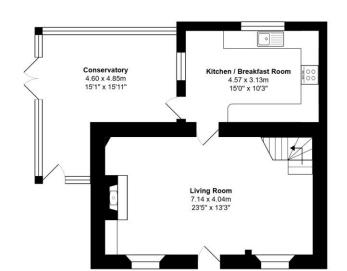






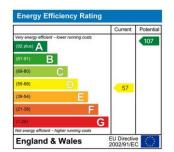






**Ground Floor** 





James Pyle Holdings Ltd and any parties they are acting for hereby give notice that these details are for guidance only and cannot guarantee accuracy of any description, dimension, condition or any required permission for occupation and use. It is not company policy to test any services or appliances in properties offered for sale and these should be verified by the purchaser's solicitors. James Pyle Holdings Ltd will not be liable for any loss arising from the use of these details. No responsibility is taken for any errors, omissions or misstatements within these particulars. It should not be assumed that the property has all the necessary planning, building regulation or other consents. These particulars do not form any part of any offer or contract and must not be relied upon as statements or representations of fact. James Pyle & Co is a trading name of James Pyle Holdings Ltd, registered in England & Wales. Registered number 10927906

Total Area: 111.1 m<sup>2</sup> ... 1196 ft<sup>2</sup> (excluding garage) All measurements are approximate and for display purposes only

2.54 x 5.61m 8'4" x 18'5"

> COTSWOLD & COUNTY (HEAD OFFICE) The Barn, Swan Barton, Sherston SN16 oLJ 01666 840 886 or 01452 812 054 | 0207 0791 577

LONDON (ASSOCIATE OFFICE) 121 Park Lane, Mayfair W1k 7AG