





£1,650 pcm

Peakdale Road, Droylsden, M43 6JY

Bedrooms: 5 Bathrooms: 1 Reception Rooms: 2

FIVE BEDROOM DETACHED TWO RECEPTION ROOMS POPULAR LOCATION
FITTED KITCHEN FAMILY BATHROOM DRIVEWAY PARKING



FIVE BEDROOMED DOUBLE EXTENDED DETACHED FAMILY HOME TWO RECEPTION ROOMS** POPULAR LOCATION** CLOSE TO METRO LINK ** DRIVEWAY PARKING** FRONT AND REAR GARDENS ** AVAILABLE NOW ** Saltsman and Co Estate Agents welcome to the rental market this well presented five bedroomed detached family home. This property is available now and is perfectly located to provide easy access to local amenities, popular primary/ secondary schools, and transport connections, including the Manchester City Centre Metro link station and Manchester M60 motorway junctions. Briefly, the accommodation comprises; entrance porch, entrance hall, lounge, dining room, and kitchen to the ground floor. Five bedrooms and family bathroom to the first floor. To the front of the property is a low maintenance garden and driveway providing off road parking. To the rear of the property is an enclosed family garden. This larger than average family home is uPVC double glazed and warmed via gas central heating. Early viewing is advised.











Saltsman & Co Estate Agents 116 Market Street, Droylsden, Manchester, M43 7AA sales@saltsmans.co.uk | 0161 370 1445 Website: https://saltsman.globalnoticeboard.com












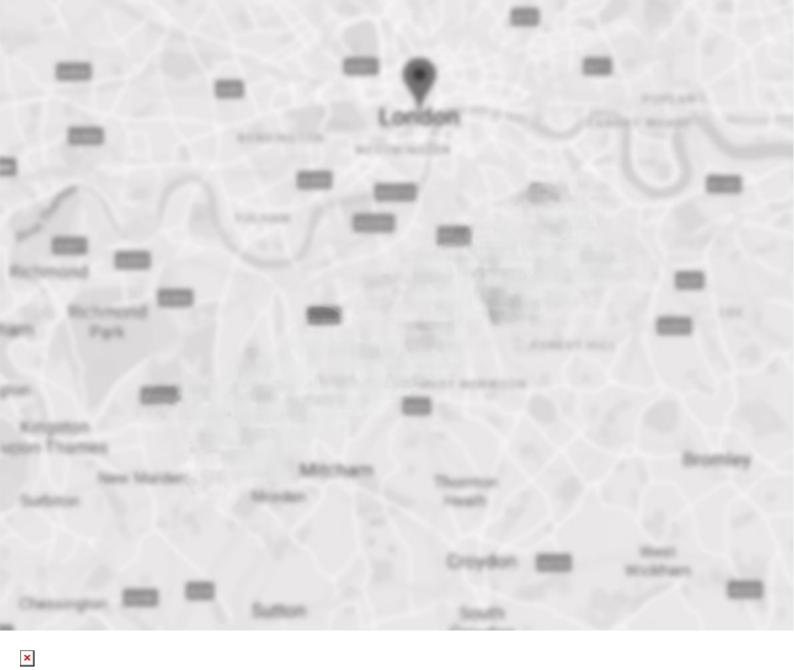






Saltsman & Co Estate Agents 116 Market Street, Droylsden, Manchester, M43 7AA sales@saltsmans.co.uk | 0161 370 1445 Website: https://saltsman.globalnoticeboard.com









Energy performance certificate (EPC)

97 Peakdale Road Droylsden MANCHESTER M43 6JY Energy rating

Valid until: 1 November 2034

Certificate number:

2162-0121-1800-1114-8181

Property type Detached house

Total floor area 113 square metres

Rules on letting this property

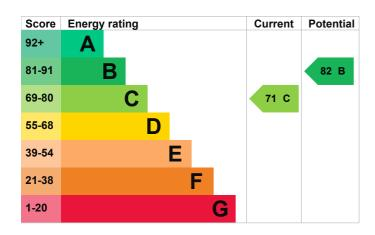
Properties can be let if they have an energy rating from A to E.

You can read guidance for landlords on the regulations and exemptions (https://www.gov.uk/guidance/domestic-private-rented-property-minimum-energy-efficiency-standard-landlord-guidance).

Energy rating and score

This property's energy rating is C. It has the potential to be B.

See how to improve this property's energy efficiency.



The graph shows this property's current and potential energy rating.

Properties get a rating from A (best) to G (worst) and a score. The better the rating and score, the lower your energy bills are likely to be.

For properties in England and Wales:

the average energy rating is D the average energy score is 60

Breakdown of property's energy performance

Features in this property

Features get a rating from very good to very poor, based on how energy efficient they are. Ratings are not based on how well features work or their condition.

Assumed ratings are based on the property's age and type. They are used for features the assessor could not inspect.

Feature	Description	Rating
Wall	Cavity wall, filled cavity	Average
Roof	Pitched, 200 mm loft insulation	Good
Window	Fully double glazed	Average
Main heating	Boiler and radiators, mains gas	Good
Main heating control	Programmer, room thermostat and TRVs	Good
Hot water	From main system	Good
Lighting	Low energy lighting in all fixed outlets	Very good
Floor	Suspended, no insulation (assumed)	N/A
Floor	Solid, no insulation (assumed)	N/A
Secondary heating	None	N/A

Primary energy use

The primary energy use for this property per year is 189 kilowatt hours per square metre (kWh/m2).

How this affects your energy bills

An average household would need to spend £1,220 per year on heating, hot water and lighting in this property. These costs usually make up the majority of your energy bills.

You could save £105 per year if you complete the suggested steps for improving this property's energy rating.

This is **based on average costs in 2024** when this EPC was created. People living at the property may use different amounts of energy for heating, hot water and lighting.

Heating this property

Estimated energy needed in this property is:

- 12,439 kWh per year for heating
- 2,000 kWh per year for hot water

Impact on the environment

This property's environmental impact rating is D. It has the potential to be C.

Properties get a rating from A (best) to G (worst) on how much carbon dioxide (CO2) they produce each year.

Carbon emissions

An average household produces

6 tonnes of CO2

This property produces	3.8 tonnes of CO2		
This property's potential production	2.5 tonnes of CO2		

You could improve this property's CO2 emissions by making the suggested changes. This will help to protect the environment.

These ratings are based on assumptions about average occupancy and energy use. People living at the property may use different amounts of energy.

Steps you could take to save energy

Step	Typical installation cost	Typical yearly saving
1. Floor insulation (suspended floor)	£800 - £1,200	£62
2. Solar water heating	£4,000 - £6,000	£44
3. Solar photovoltaic panels	£3,500 - £5,500	£434

Advice on making energy saving improvements

Get detailed recommendations and cost estimates (www.gov.uk/improve-energy-efficiency)

Help paying for energy saving improvements

You may be eligible for help with the cost of improvements:

• Heat pumps and biomass boilers: Boiler Upgrade Scheme (www.gov.uk/apply-boiler-upgrade-scheme)

Who to contact about this certificate

Contacting the assessor

If you're unhappy about your property's energy assessment or certificate, you can complain to the assessor who created it.

Assessor's name	Jack Berry
Telephone	07854409279
Email	jackberry693@gmail.com

Contacting the accreditation scheme

If you're still unhappy after contacting the assessor, you should contact the assessor's accreditation scheme.

Accreditation scheme	ECMK	
Assessor's ID	ECMK304489	
Telephone	0333 123 1418	
Email	info@ecmk.co.uk	
About this assessment		
Assessor's declaration	No related party	
Date of assessment	2 November 2024	
Date of certificate	2 November 2024	
Type of assessment	RdSAP	