
Mountain Ash, CF45 3BD

Asking Price Of



Estate Agents and Chartered Surveyors









**Detached House** 









# **Property Description**

\*\* NEW HOME \*\* FIVE DOUBLE BEDROOMS \*\* WITH STUNNING VIEWS \*\* MGY are pleased to offer this modern five bedroom detached home situated in an imposing, elevated position within the popular area of Mountain Ash, offering stunning views over the valley. The property was built by the current owner in 2019 and sits within a large plot. The accommodation briefly comprises, impressive double height hallway, lounge, kitchen/dining room, utility room and bedroom one with en-suite. To the first floor are four double bedrooms including second en-suite and the family bathroom. Integral garage with electric roller shutter door. Gas central heating. Spacious gardens with views, driveway to front. EPC rating: A

Tenure Freehold

Council Tax Band

Floor Area Approx 1,736 sq. ft.

Viewing Arrangements
Strictly by appointment

## LOCATION

Located in Mountain Ash, the property has easy access to beautiful local parks, sporting venues and schools. The High Street is just a short walk offering various amenities and Mountain Ash railway station which provides services to Aberdare, Pontypridd, Cardiff, Barry and Barry Island. There is a wealth of outdoor activities on offer nearby for residents such as Bike Park Wales, the UK's number 1 mountain biking destination; Mountain Ash Golf Club which provides breath-taking views which stretch to the Brecon Beacons; Dare Valley Country Park; Gravity Family Bike Park and Zip World which to is home to 13 unique adventures.

## **ENTRANCE**

Entered via gated, block paved driveway to double glazed composite front door and electric roller shutter garage door. Laid to lawn with boundary wall. Access to rear garden.

# **HALLWAY**

20' 4" x 9' 0" (6.22m x 2.76m)

A superb, double height facade with feature vaulted ceiling and uPVC double glazed window to front. Stairs rising to first floor with quarter galleried landing over. Tiled flooring. Two electric radiators. Under stair storage cupboard. Doors to lounge, kitchen/dining room, bedroom with en-suite, and integral garage.

### LOUNGE

12' 4" x 12' 2" (3.78m x 3.72m) uPVC double glazed window to front. Electric radiator. Laminate wood flooring.

## KITCHEN/DINING ROOM

12' 2" x 10' 3" (3.73m x 3.13m)

Fitted with a wide range of base and eye level units incorporating one and a half bowl stainless steel sink and drainer with complementary work surfaces. Fitted electric double oven, microwave and hob with extractor hood over. Integrated dishwasher. Tiled flooring and splash backs. uPVC double glazed window to rear with stunning views. Extractor fan. Electric radiator. Door to:

# **UTILITY ROOM**

9' 3" x 6' 8" (2.82m x 2.04m)

Fitted with base and eye level units with complementary work surfaces. Space for washing machine and American fridge/freezer. Tiled flooring. Electric radiator. uPVC double glazed window and external door to rear. Extractor fan.

### **BEDROOM ONE**

13' 8" (max) x 12' 4" (4.18m x 3.78m) uPVC double glazed window to rear with fantastic views. Gas radiator. Laminate wood flooring.



# Mountain Ash, CF45 3BD

## **EN SUITE**

6' 1" x 3' 4" (1.87m x 1.02m)

Modern low level WC, vanity enclosed wash hand basin and fitted shower cubicle with electric shower over. Tiled flooring and splash backs. uPVC double glazed window to side. Extractor fan.

#### **FIRST FLOOR**

## **LANDING**

Quarter galleried landing with feature vaulted ceiling. Doors to four bedrooms and the family bathroom. Electric radiator.

## **BEDROOM TWO**

12' 5" x 10' 6" (3.80m x 3.21m)

uPVC double glazed French doors to rear balcony with views. Vaulted ceiling. Gas radiator. Laminate wood flooring. Door to en-suite.

#### **ENSUITE TWO**

8' 3" x 2' 5" (2.53m x 0.75m)

Low level WC, vanity enclosed wash hand basin and fitted shower cubicle. Tiled flooring and splash backs. Extractor fan. uPVC double glazed window to side. Gas towel radiator.

# **BEDROOM THREE**

12' 5" x 12' 2" (3.80m x 3.73m)

Vaulted ceiling with uPVC double glazed window to front. Laminate wood flooring. Gas radiator.

# **BEDROOM FOUR**

13' 9" x 12' 5" (4.21m x 3.80m)

Vaulted ceiling with uPVC double glazed window to front. Laminate wood flooring. Gas radiator.

# **BEDROOM FIVE**

12' 6" x 12' 2" (3.82m x 3.73m)

uPVC double glazed French doors to rear balcony with views. Vaulted ceiling. Gas radiator. Laminate wood flooring.

## **FAMILY BATHROOM**

12' 2" x 10' 7" (3.73m x 3.23m)

A spacious bathroom suite comprising low level WC, vanity enclosed wash hand basin and panelled bath with shower attachment and glass screen. Laminate wood flooring and splash backs. Gas towel radiator. Extractor fan. uPVC double glazed French patio doors to rear balcony.

## **OUTSIDE**

# **REAR GARDEN**

A spacious garden situated over three levels with panoramic views beyond. Mainly laid to lawn with steps down to patio area. Boundary wall and fence. Garden room and pond. Sunken flower beds. Outside tap.

# **INTEGRAL GARAGE**

A larger than single garage with electric roller shutter door. Wall mounted gas central heating boiler. Alternative air source heat pump (currently not being used). Light and power.

# VIEWERS MATERIAL INFORMATION

Please note that although the property has an EPC Rating of A, this is based on the use of the 'Air Source Heat Pump' which is not currently in use.




# Mountain Ash, CF45 3BD

















# Mountain Ash, CF45 3BD













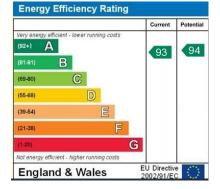




# Mountain Ash, CF45 3BD

GROUND FLOOR 921 sq.ft. (85.6 sq.m.) approx.





TOTAL FLOOR AREA: 1736 sq.ft. (161.3 sq.m.) approx.

Whilst every attempt has been made to ensure the accuracy of the floorplan contained here, measurements of doors, windows, rooms and any other items are approximate and no responsibility is taken for any error, prospective purchaser. The services, systems and appliances shown have not been tested and no guarantee as to their operability or efficiency can be given. Made with Merophic @2023.

# Radyr 029 2084 2124

Radyr, 6 Station Road, Radyr, Cardiff, South Glamorgan, CF15 8AA









mgy.co.uk

Important Notice: These particulars are prepared for guidance only and do not form whole or any part of any offer or contract. Whilst the particulars are given in good faith, they are not to be relied upon as being a statement or representation of fact. They are made without responsibility on the part of MGY Ltd or Vendor/lessor and the prospective purchaser/lessee should satisfy themselves by inspection or otherwise as to their accuracy. Neither MGY Ltd nor anyone in their employ, or the vendor/lessor, imply, make or give any representation/warranty whats oever in relation to this property.