

Godalming is a delightful place to live with a picturesque High Street that's home to family businesses as well as familiar High Street names including branches of both Waitrose and Sainsbury's along with a number of cosy pubs. Days out are easy to plan with so many options close by. Visit Bramley or Milford Golf Club, go walking at Loseley Park, Puttenham Common or on the National Trust Estate or simply head into town for a spot of shopping and a coffee break. For summer days take a trip down the A3 to the south coast, Portsmouth and Chichester or West Wittering.



For families, Godalming is served by many excellent schools such as Godalming College, St Hilary's School and St Edmunds Catholic Primary School as well as St Marks and All Saints Primary School just opposite the development. Those seeking private education can look a short way down the road to one of the UK's leading independent boarding schools, Charterhouse.



The River Wey passes directly through the subject property and on through the town and provides a pleasant environment for walking, cycling and some limited water sports opportunities. The Town is surrounded by rolling countryside of the Surrey Hills, much of which is owned by the National Trust which also provides a wide variety of outdoor leisure opportunities.

TRANSPORT LINKS

Travel links are also impressive, with Godalming Station approximately 250 metres away from the development and providing regular services to London Waterloo, Woking and Portsmouth Harbour.



The A3 bypasses the town providing fast access to London & the south coast and the wider motorway network via the M25.

International airports at Gatwick and Heathrow are accessible by train and by road (via M25) with an approximate distance to both airports of 30 miles and journey time of one hour.



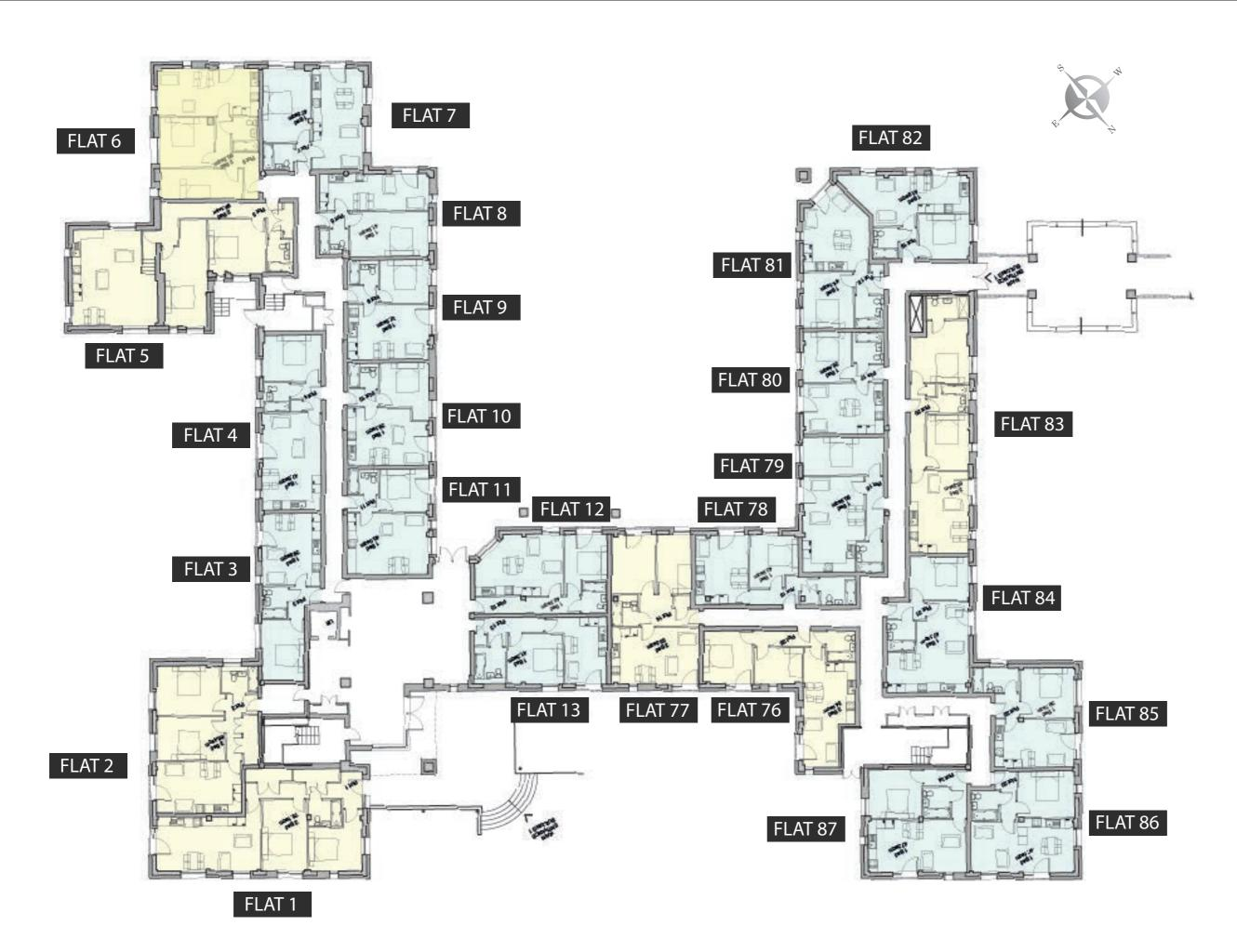
This is a development of 128 units comprising of studios, 1 & 2 bedroom apartments.

At present the subject property comprises three buildings and significant areas of car parking and landscaping on a site which extends to 11.5 acres and includes areas of Meadow / amenity land.

The three main buildings on site all of which are adjacent to the river that runs through the site to the south of the buildings.



BUILDING 1 - GROUND FLOOR



- Flat 1 2 Bed 78.1 sqm
- Flat 2 2 Bed 68.4 sqm
- Flat 3 1 Bed 39.9 sqm
- Flat 4 1 Bed 47.8 sqm
- Flat 5 2 Bed 95.1 sqm
- Flat 6 2 Bed 60.8 sqm
- Flat 7 1 Bed 47.5 sqm
- Flat 8 1 Bed 41.9 sqm
- Flat 9 1 Bed 37.8 sqm
- Flat 10 1 Bed 39.1 sqm
- Flat 11 1 Bed 40.0 sqm
- Flat 12 1 Bed 46.8 sqm
- Flat 13 1 Bed 41.3 sqm
- Flat 76 2 Bed 54.9 sqm
- Flat 77 2 Bed 58.5 sqm • Flat 78 - 1 Bed - 40.9 sqm
- Flat 79 1 Bed 50.9 sqm
- Flat 80 1 Bed 38.4 sqm
- Flat 81 1 Bed 44.1 sqm
- Flat 82 1 Bed 41.9 sqm
- Flat 83 2 Bed 68.2 sqm
- Flat 84 1 Bed 47.1 sqm
- Flat 85 1 Bed 39.7 sqm
- Flat 86 1 Bed 47.1 sqm
- Flat 87 1 Bed 47.3 sqm

BUILDING 1 - FIRST FLOOR



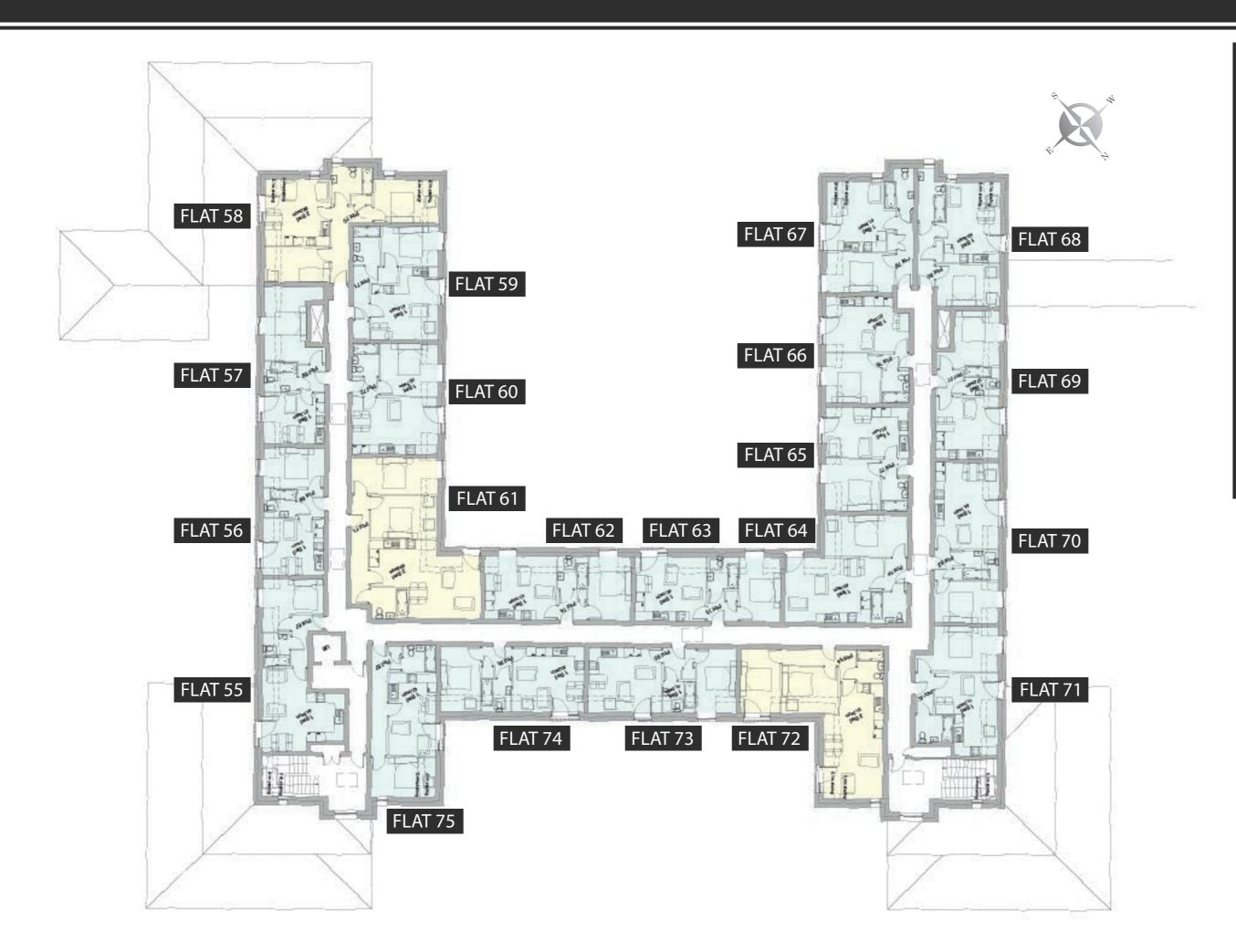
- Flat 14 2 Bed 83.8 sqm
- Flat 15 1 Bed 47.7 sqm
- Flat 16 1 Bed 45.8 sqm
- Flat 17 2 Bed 67.2 sqm
- Flat 18 1 Bed 44.9 sqm
- Flat 19 1 Bed 43.9 sqm
- Flat 20 2 Bed 62.2 sqm
- Flat 21 1 Bed 45.3 sqm
- Fl : 20 4 B | 27.0
- Flat 22 1 Bed 37.9 sqm
- Flat 23 1 Bed 38.9 sqm
- Flat 24 1 Bed 41.9 sqm
- Flat 25 1 Bed 56.0 sqm
- Flat 26 1 Bed 41.5 sqm
- Flat 27 1 Bed 40.4 sqmFlat 28 1 Bed 38.9 sqm
- Flat 29 1 Bed 42.2 sqm
- Flat 30 1 Bed 38.4 sqm
- Flat 31 2 Bed 91.2 sqm
- Flat 32 1 Bed 38.9 sqm
- Flat 33 1 Bed 38.8 sqm
- Flat 34 1 Bed 38.6 sqm
- Flat 35 2 Bed 86.5 sqm

BUILDING 1 - SECOND FLOOR



- Flat 36 2 Bed 54.3 sqm
- Flat 37 2 Bed 57.1 sgm
- Flat 38 2 Bed 62.4 sqm
- Flat 39 1 Bed 40.8 sqm
- Flat 40 1 Bed 39.1 sqm
- Flat 41 2 Bed 68.0 sqm
- Flat 42 1 Bed 39.4 sqm
- Flat 43 1 Bed 40.7 sqm
- Flat 44 2 Bed 70.7 sqm
- Fl : 45 4 D | 00.7 3411
- Flat 45 1 Bed 38.7 sqm
- Flat 46 1 Bed 40.4 sqmFlat 47 2 Bed 62.3 sqm
- Flat 48 1 Bed 36.2 sqm
- Flat 49 1 Bed 44.1 sqm
- Flat 50 1 Bed 38.7 sqm
- Flat 51 2 Bed 61.5 sqm
- Flat 52 1 Bed 41.0 sqm
- Flat 53 1 Bed 40.4 sqm
- Flat 54 1 Bed 42.2 sqm

BUILDING 1 - THIRD FLOOR



- Flat 55 1 Bed 44.6 sqm
- Flat 56 1 Bed 37.0 sqm
- Flat 57 1 Bed 37.2 sqm
- Flat 58 2 Bed 56.3 sqm
- Flat 59 1 Bed 41.5 sqm
- Flat 60 1 Bed 40.7 sqm
- Flat 61 2 Bed 69.5 sqm
- Flat 62 1 Bed 41.1 sqm
- Flat 63 1 Bed 40.1 sqm
- Flat 64 1 Bed 49.3 sqm
- Flat 65 1 Bed 37.0 sqm
- Flat 66 1 Bed 37.0 sqm • Flat 67 - 1 Bed - 41.9 sqm
- Flat 68 1 Bed 43.2 sqm • Flat 69 - 1 Bed - 37.3 sqm
- Flat 70 1 Bed 44.1 sqm
- Flat 71 1 Bed 41.3 sqm
- Flat 72 2 Bed 61.3 sqm
- Flat 73 1 Bed 41.0 sqm
- Flat 74 1 Bed 40.2 sqm
- Flat 75 1 Bed 42.1 sqm

BUILDING 2 - GROUND FLOOR

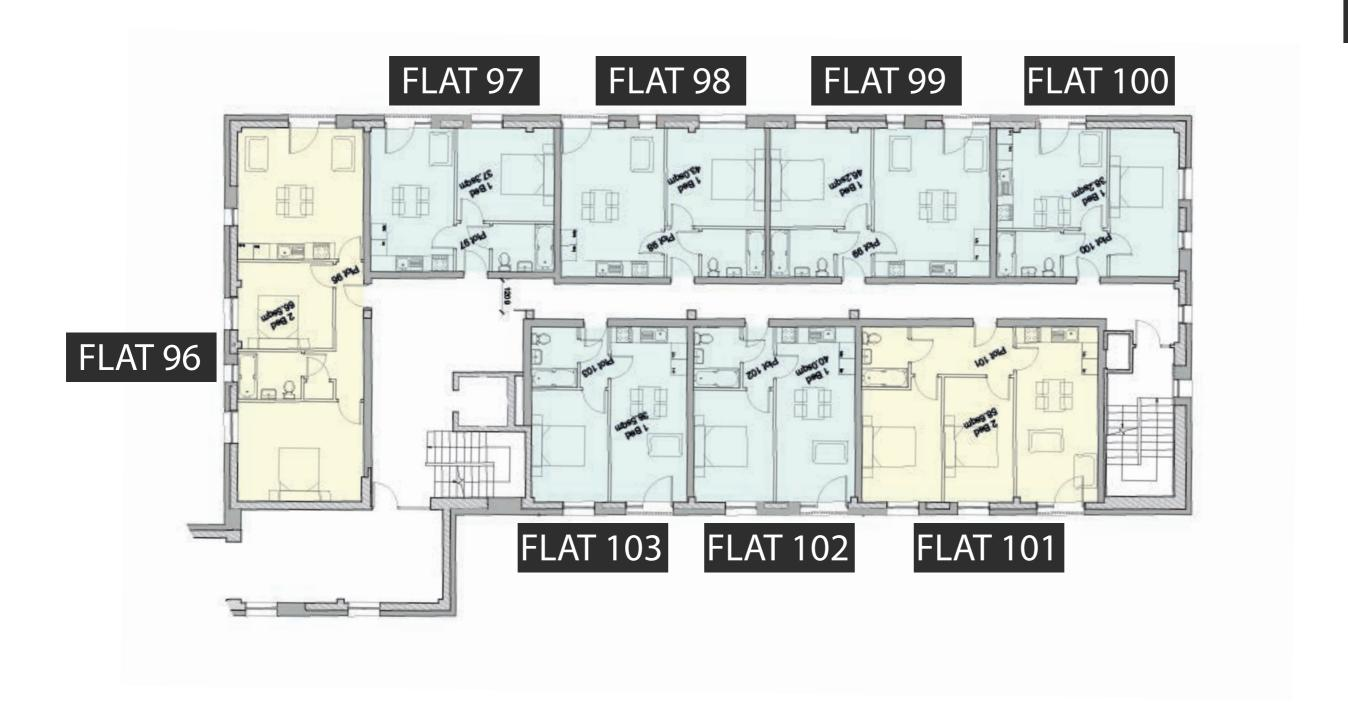




- Flat 88 2 Bed 66.3 sqm
- Flat 89 2 Bed 56.9 sqm
- Flat 90 1 Bed 46.6 sqm
- Flat 91 1 Bed 38.8 sqm
- Flat 92 1 Bed 37.9 sqm
- Flat 93 1 Bed 49.4 sqm
- Flat 94 1 Bed 37.8 sqm
- Flat 95 1 Bed 38.1 sqm

BUILDING 2 - FIRST FLOOR





- Flat 96 2 Bed 86.5 sqm
- Flat 97 1 Bed 37.3 sqm
- Flat 98 1 Bed 43.0 sqm
- Flat 99 1 Bed 48.2 sqm
- Flat 100 1 Bed 38.2 sqm
 Flat 101 2 Bed 58.6 sqm
- Flat 102 1 Bed 40.0 sqm
- Flat 103 1 Bed 38.5 sqm

BUILDING 2 - SECOND FLOOR





- Flat 104 2 Bed 67.1 sqm
- Flat 105 1 Bed 37.8 sqm
- Flat 106 1 Bed 43.6 sqm
- Flat 107 1 Bed 43.3 sqm
- Flat 108 1 Bed 38.6 sqm
- Flat 109 2 Bed 58.6 sqm
- Flat 110 1 Bed 40.0 sqm
- Flat 111 1 Bed 38.7 sqm

BUILDING 2 - THIRD FLOOR





- Flat 112 2 Bed 68.4 sqm
- Flat 113 1 Bed 37.0 sqm
- Flat 114 1 Bed 43.1 sqm
- Flat 115 1 Bed 45.0 sqm
- Flat 116 1 Bed 38.1 sqm
- Flat 117 2 Bed 58.3 sqm
- Flat 118 1 Bed 39.8 sqm
- Flat 119 1 Bed 38.4 sqm

BUILDING 3 - GROUND FLOOR





- Flat 120 Studio 26.5 sqm
- Flat 121 Studio 33.8 sqm
- Flat 122 Studio 31.7 sqm
- Flat 123 Studio 27.8 sqm
- Flat 124 1 Bed 40.9 sqm
- Flat 125 1 Bed 45.6 sqm
- Flat 126 1 Bed 47.7 sqmFlat 127 1 Bed 40.1 sqm
- Flat 128 1 Bed 39.7 sqm

LETTING AGENTS



333A London Road Surrey CR4 4BE

0208 715 9333 enquiries@toomeyestateagents.co.uk

www.toomeyestateagents.co.uk



17 High Street Godalming GU7 1AZ

01483 414 104
lettingsenquiries@masellacoupe.co.uk
www.masellacoupe.co.uk

The particulars within this brochure are intended as a guide only and must not be relied upon as a statement of fact. They do not form the basis of a contract or any part thereof. Plans are not drawn to scale, the descriptions, distances and all other information are believed to be correct, but their accuracy is in no way guaranteed. Any intending purchaser must therefore satisfy themselves by inspection or otherwise as to their correctness. Internal images are computer generated and are included for indicative purposes only. Travel times mentioned



"Since the company's formation in 2010, Stonegate Homes has sought to sympathetically redevelop existing brownfield sites for residential and mixed-use schemes.

We have completed a range of developments over recent years, delivering units throughout Greater London and the home counties, either by ourselves or in joint ventures with trusted and well regarded delivery partners

We pride ourselves on delivering quality schemes, carefully designed to be in keeping with the surrounding landscape. Our focus continues to be on creating excellent places to live in well-connected locations."

www.stonegatehomes.co.uk