# Dourish&Day



# **Market Drayton**

Cemetery Road Market Drayton Shropshire

Finding a large family home close to the town centre and set within generous sized gardens is not as easy as you may think so this five bedroom detached house with double garage is bound to be popular.

There is ample parking to the front with extra space to the side ideal for a caravan or similar and the large private rear garden is perfect for a young or growing family. Internally the home offers lots of character and comprises entrance hall with wood block floor, lounge with marble fireplace, conservatory, dining kitchen, second hallway and guest WC. Upstairs there are five bedrooms and bathroom with separate WC.









- Mature Detached Character Home
- Set Within Large Mature Gardens
- Five Bedrooms
- Spacious Lounge, Dining Kitchen & Conservatory
- First Floor Bathroom With Separate WC
- Large Double Garage With Workshop Space

You can reach us 9am to 9pm, 7 days a week

01630 658888

28/29 High Street, Market Drayton, Shropshire, TF9 1QF

hellomarketdrayton@dourishandday.co.uk

# Dourish & Day



#### **Entrance Hall**

Having a stained glass and leaded front entrance door leading into the hallway with wood block floor, staircase to the first floor, shelved cupboard and door to the garage.

## **Guest WC**

Fitted with a low level WC, wall mounted wash basin and secondary double glazed window.

# **Lounge** 15' 1" x 13' 0" (4.6m x 3.95m)

A double glazed box bay window overlooks the private rear garden and has a marble fireplace and hearth with coal effect gas fire and two radiators.

# **Dining Kitchen** 17' 7" x 12' 0" (5.37m x 3.65m)

Fitted with base units with drawer tops and work surfaces over to two sides incorporating a one and a half bowl stainless steel sink, drainer and mixer tap. Integral four ring gas hob with canopy cooker hood over and





You can reach us 9am to 9pm, 7 days a week

01630 658888

28/29 High Street, Market Drayton, Shropshire, TF9 1QF

# Dourish&Day

electric cooker below. Double glazed window to the front and to the dining area there is a stove style cola effect electric fire set within the chimney breast with butler cupboard to the side, radiator and double glazed French doors to the conservatory.

# **Conservatory** 11' 4" x 9' 1" (3.45m x 2.78m)

Double glazed construction set on a low brick wall with tiling to the floor and double glazed French doors to the rear.

# Side Hallway

Located off the kitchen with double glazed window to the side and door to the garden.

# Landing

Having cupboard housing the gas central heating boiler, loft access, two radiators, double glazed window to the front and mid landing level and a further two double glazed window to the front.

## **Bedroom One** 13' 1" x 13' 0" (3.98m x 3.96m)

A large double bedroom with built in wardrobe and cupboards, radiator and double glazed window to the rear.

## **Bedroom Two** 11' 1" x 10' 10" (3.39m x 3.3m)

A further double bedroom with built in wardrobe, radiator and double glazed window to the rear.

# **Bedroom Three** 11' 0" x 9' 11" (3.35m x 3.03m)

Another double bedroom with radiator and double glazed window to the rear.

## **Bedroom Four** 11' 0" x 9' 10" (3.35m x 3.0m)

A further double bedroom with radiator and double glazed window to the rear.

# **Bedroom Five** 6' 4" x 11' 8" (1.92m x 3.56m)

Radiator and double glazed window to the front.

### **Family Bathroom** 6' 1" x 9' 11" (1.86m x 3.03m)

Fitted with a panel bath with electric shower over, tiled shower cubicle and pedestal wash basin. Tiling around suite area, radiator and double glazed window to the front.









You can reach us 9am to 9pm, 7 days a week

# Dourish & Day



# Separate WC

Fitted with a low level WC, half tiling to the walls and secondary double glazed window to the front.

# **Outside Front**

The home is set behind an established front boundary hedge with wide tarmac driveway leading to the attached double garage with double gates to the side leading to further parking ideal for the housing of a caravan or similar. There is a corner garden to the front which is mostly lawned.

# **Attached Double Garage** 18' 3" x 20' 0" (5.56m x 6.1m)

A large double garage with two double doors to the front, door and window to the rear, power and lighting. A door to the side leads into the house.





You can reach us 9am to 9pm, 7 days a week

01630 658888

# Dourish & Day


## **Rear Garden**

The home has a large rear garden with is well screened with fencing and established trees to the borders. The garden is mostly lawned and has a patio adjacent to the house.













# Floor Plan Awaited









IMPORTANT NOTICE Dourish & Day for themselves and for the vendor or lessors of this property whose agents they are given notice that: (i) the particulars are set out as a general outline only for the guidance of intending purchasers or lessees, and do not constitute, nor constitute part of, an offer of contract, (ii) all descriptions, dimensions, references to condition and necessary permissions for use and occupation, and other details are given in good faith and are believed to be correct but any intending purchasers or tenants should not rely on them as statement or representation of fact but must satisfy themselves by inspection or otherwise as to the correctness of each of them, (iii) no person in the employment of Dourish & Day has any authority to make or give any representation or warranty whatever in relation to this property.

You can reach us 9am to 9pm, 7 days a week

01630 658888