



2 ALBERBURY AVENUE, WA15 7LJ £375,000















DESCRIPTION

AN IMMACULATELY PRESENTED THREE-BEDROOM SEMI-DETACHED HOME BOASTING 940 SQFT OF BEAUTIFULLY FINISHED LIVING SPACE, INCLUDING A STUNNING MASTER BEDROOM WITH EN-SUITE.

This superb property is perfect for those seeking a move-in-ready home with no need for costly updates or renovations. It would make an ideal purchase for first-time buyers or those looking to downsize. Highlights include a newly fitted kitchen with space for a dining table, a stylish newly tiled bathroom, and a quality conservatory opening onto the private rear garden. A driveway also provides off-road parking for three vehicles.

The accommodation comprises an entrance porch that offers excellent storage for shoes and coats, leading to a generously sized living room, ideal for both relaxing and entertaining. The newly fitted kitchen offers a sleek range of units, ample workspace, and space for a dining table. From here, French doors lead to the impressive conservatory, which provides a versatile additional living space with views over the exceptionally private rear garden. Upstairs, there are three well-proportioned bedrooms, including a spacious master complete with fitted wardrobes and a modern en-suite shower room. The newly tiled family bathroom has been stylishly appointed with a contemporary white suite and part-tiled walls. Externally, the rear garden is designed for easy maintenance, featuring two seating areas perfect for alfresco dining during warmer months. The front of the property offers a driveway with ample parking for three vehicles.

Located within a popular modern development, the property is ideally positioned for access to Timperley Village and the thriving Market Town of Altrincham, both offering a wealth of amenities and excellent transport links.

KEY FEATURES

- Immaculate condition Move-in ready
- · New kitchen With dining space
- Open-plan living Ideal for entertaining
- Entrance porch Shoe/coat storage
- Three bedrooms Master with en-suite
- New bathroom Modern white suite
- Conservatory Garden views
- Private garden & driveway Parking for 3 cars









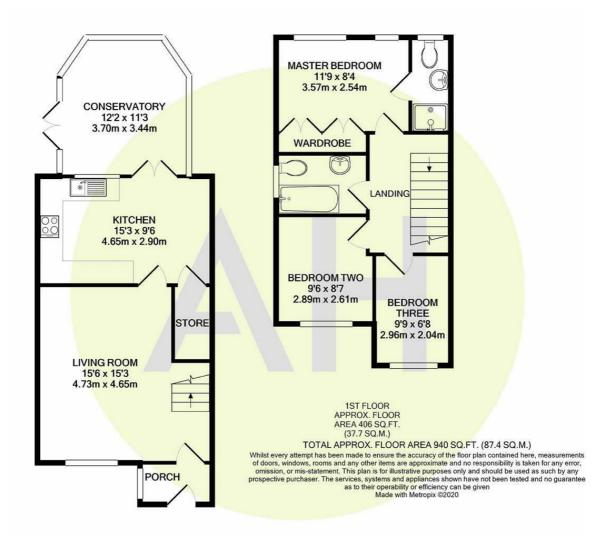




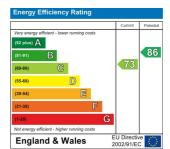









GROUND FLOOR APPROX. FLOOR AREA 534 SQ.FT. (49.6 SQ.M.)







ASHWORTH HOLME

16-18 CROSS STREET, SALE, CHESHIRE M33 7AE

T 0161 973 6680 E INFO@ASHWORTHHOLME.CO.UK

WWW.ASHWORTHHOLME.CO.UK









