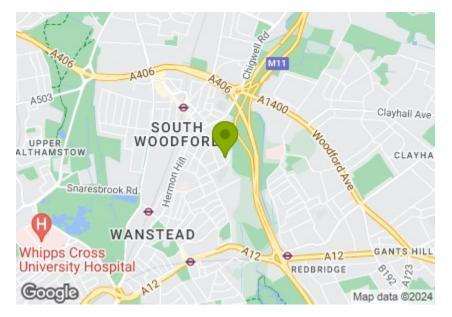
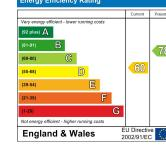
# 2.27 x 2.57m 7'5" x 8'5" GARDEN ROOM Area: 8.5 m<sup>2</sup> ... 91 ft<sup>2</sup> GARDEN STORAGE Area: 4.3 m<sup>2</sup> ... 47 ft<sup>2</sup> N 🔶 I (ITCHEN/DINE 5.74 x 4.60m 18'10" x 15'1" .25 x 3.70 1 RECEPTION 3.69 x 4.72m 12'1" x 15'6" 8.25 x 4.72n 2.28 x 2.55r 7'6" x 8'4" LOFT GROUND FLOOR FIRST FLOOR

Total Area (Excluding Garden Room & Garden Storage): 126.2 m<sup>2</sup> ... 1359 ft<sup>2</sup> Whilst every attempt has been made to ensure the accuracy of the floor plan contained here, lows, rooms and any other items are approximate and no responsibility is taken for any error, ion, or mis-statement.





### E11, E7, E12 & E15 hello11@stowbrothers.com 0203 397 2222

E4 & N17 hello4@stowbrothers.com 0203 369 6444

E17 & E10 hello17@stowbrothers.com 0203 397 9797

E18 & IG8 hello18@stowbrothers.com 0203 369 1818

E8, E9, E5, N16, E3 & E2 hellohackney@stowbrothers.com 0208 520 3077

**New Homes** newhomes@stowbrothers.com 0203 325 7227

Investment & Development id@stowbrothers.com 0208 520 6220

Property Maintenance propertymanagement@stowbrothers.com 0203 325 7228

STOWBROTHERS.COM **ASTOWBROTHERS** 

# THE STOW **BROTHERS**



# CADOGAN GARDENS, SOUTH WOODFORD Offers In Excess Of £875,000 Freehold 4 Bed House - Semi-Detached

# Features:

- \*\*\* SOLD BY THE STOW BROTHERS \*\*\*
- Semi Detached
- Two Bathrooms + WC
- Driveway
- Landscaped Mature Garden
- Close to Highly Rated Schools
- 10min Walk to South Woodford Station
- Potential for Development (STP)

door to door.

You'll have more than 1350 square foot of sumptuous living space to enjoy here, and should your needs change in the future, there's potential to extend still further subject to permission. This is a real forever home in waiting. In the meantime you will have everything you need for easy daily life, including plenty of room for home working.

**REQUEST A VIEWING** 0203 3691818

# $\rightarrow$ SALES LETTINGS NEW HOMES INVESTMENT & DEVELOPMENT



An impeccable four bedroom semi detached home in sought after South Woodford, finished to a faultless high standard throughout, with landscaped garden and home gym. An impressive family home less than a half hour from the City















**REQUEST A VIEWING** 0203 3691818

### IF YOU LIVED HERE ...

First to the left off your welcoming hallway is your reception, with bow window and 190 square foot of bright space. An elegant fireplace sits between bespoke shelving and cupboards. Past the neat understairs WC is your 260 square foot kitchen diner. An abundance of cream fronted units contrast with dark glossy worktops, and outsize tiling lies underfoot. French doors open onto your impressive landscaped garden, with steps down from granite paving to perfect lawn framed by mature borders.

On the first floor you'll find your fully tiled family bathroom, with panel sided tub, vanity sink, and corner cubicle shower. Your first bedroom to the front has its own bay window, 170 square foot of space, and a wall of bespoke wardrobes with centred mirror doors. You'll find the same ample storage space in bedroom two, with 130 square foot of space. Your third bedroom gives you sixty five square foot. Lastly your skylit loft suite has 250 square foot of bedroom space, with storage to the corners and a semi open plan ensuite shower.

It's just ten minutes on foot to South Woodford station, from



A WORD FROM THE OWNER...

"We've loved our time on the street, it's a lovely safe family environment. There's a great atmosphere here, and the neighbours are always happy to help. We've enjoyed being close to the station with easy access to the city, but also close to the beautiful environment of Wanstead Park, which is great for a run. We love mooching around Wanstead High Street and South Woodford, taking advantage of the local amenities and the lovely cafés and restaurants."

FOLLOW US ↔ QSTOWBROTHERS STOWBROTHERS.COM

where the Central Line takes you to Liverpool Street in a quarter of an hour and Tottenham Court Road in half an hour, for easy City commutes and West End nights out alike. Roding Valley Park is right on your doorstep, and Epping Forest is just over a mile away whenever you want to lose yourself in nature. The North Circular is close at hand too, making it easy to get around or out of the city.

## WHAT ELSE?

- Your garden shed is a substantial sixty five square feet, powered and insulated and currently in use as a superb home gym, but with potential to be turned to all manner of purposes. - Schools rated 'Outstanding' nearby include Nightingale Primary and Wanstead Church School.

- Your new local is The Duke Wanstead, a beautiful and relaxed pub offering superlative Sunday roasts.

- The Odeon South Woodford is nearby whenever you want to indulge in a big screen outing.

- You are nearby a great selection of supermarkets, including Tesco which is just a short walk away.





**REQUEST A VIEWING** 0203 3691818





FOLLOW US ➡ @STOWBROTHERS STOWBROTHERS.COM





Reception 12'1" x 15'5"

Kitchen / Diner 18'9" x 15'1"

wc

Bedroom 7'5" x 8'4"

Bedroom 10'7" x 15'5"

Bedroom 10'7" x 12'1"



Bathroom

Bedroom 14'1" x 17'8"


Garden approx. 68'10" x 23'11"

Garden Room 7'5" x 8'5"

Storage 7'8" x 3'3"

Garden Storage 7'10" x 5'10"

**REQUEST A VIEWING** 0203 3691818



FOLLOW US → @STOWBROTHERS STOWBROTHERS.COM

