

Damson View

Eckington, Pershore

Asking Price: £700,000

- A beautifully presented detached family home of approx. 2,034 sq. ft
- Quiet cul-de-sac location backing onto the village recreational fields
- This exclusive development was built by Spitfire Homes and still has approx. 8-years remaining on the NHBC
- Dual aspect sitting room. Superb open plan kitchen/dining/family room and separate utility

- Kitchen fitted with Fjord Shaker units with quartz work surface and integrated appliances
- Ground floor bedroom with fitted wardrobes and ensuite
- Two further large bedrooms and family bathroom on the first floor
- Plenty of good sized storage cupboards
- · Garden with shed, garage and parking



Damson View

Eckington, Pershore

Asking Price: £700,000

A BEAUTIFULLY PRESENTED SPITFIRE HOME BACKING ON TO THE VILLAGE RECREATIONAL FIELDS. SPACIOUS ROOMS. NEUTRALLY DECORATED THROUGHOUT This spacious three double bedroom home of approx. 2,034 sq. ft. is presented to a very high standard throughout. Described by the developer as a "manageable home" it has one bedroom on the ground floor with an en-suite with two further bedrooms on the first floor. There is a large entrance hall with ceramic tiled floor and staircase with oak handrail and feature bottom step. The sitting room is dual aspect; superb open plan kitchen/dining/family room with bi-fold doors into the garden. The kitchen has a peninsula breakfast bar, quartz work surfaces and integrated appliances. Separate utility room. Further reception room/study. Under floor heating throughout the ground floor. Garage and parking. Garden with views to the Malvern Hills. Quiet cul-de-sac location. Sought after village with amenities.

Front

Located in the corner of a private estate road the property has an imposing vaulted open fronted entrance porch with two pillars and leads to the oak entrance door. The front garden is laid to lawn with planted borders. A driveway provides parking for at least three vehicles and leads to the garage with electric charging point.

Entrance Hall 22' 7" max x 15' 11" max (6.88m x 4.85m)

Staircase with oak handrail, feature bottom step and ample storage below. Two good sized walk-in storage cupboards (one cupboard housing electricity fuse box and high speed broadband connection). Curton grey ceramic tiled floor with under floor heating. Down lights to the ceiling.

Dual Aspect Sitting Room 16' o" x 15' 3" (4.87m x 4.64m)

Double glazed windows to the front and side aspects. Two pendant light fittings. Power points with USB sockets. Under floor heating.



Kitchen/Dining/Family Room 18' 9" x 15' 3"

(5.71m x 4.64m)

Another dual aspect room with double glazed window to the side aspect and bi-fold doors into the garden (fitted with electric blinds). Kitchen area is fitted with range of Fjord Shaker wall and base soft close units (with breakfast bar) surmounted by shimmer white quartz work surface with upstands. Ample cupboard storage with one cupboard housing recycling and waste and pan drawers with utensil drawer with integrated cutlery organiser. One and a half bowl stainless steel sink with mixer tap. Integrated appliances include: NEFF double oven and microwave, five ring induction with extractor hood, dishwasher; Zanussi fridge and freezer. There is a useful pop up electric power point supply in additional to wall sockets (some with USB points). Down lights to the ceiling. Curton grey ceramic tiled floor with under floor heating. Extractor fan.



Utility Room 7' 11" x 6' 5" (2.41m x 1.95m)

Double glazed door into the garden. Matching wall and base unit surmounted by work surface with upstands. Wall unit housing the Vaillant gas-fired combination boiler. Stainless steel sink and drainer with mixer tap. Plumbing and space for washing machine and tumble dryer. Curton grey ceramic tiled floor with under floor heating. Extractor fan.

Study 10' 5" x 9' 10" (3.17m x 2.99m)

Double glazed window to the front aspect. Pendant light fitting.


Cloakroom

Lovely feature tiling (Cumbria Oyster Groove) with wash hand basin and low level w.c. Tiled splash backs and Curton grey ceramic tiled floor (with under floor heating). Down lights and extractor fan.

Bedroom One - Ground Floor 17' 4" max x 14' 7"

max (5.28m x 4.44m)

Double glazed French doors into the garden with side windows (fitted with electric blinds). Full height mirrored door wardrobes with hanging rails and shelving. Under floor heating. Two pendant light fittings.



En-Suite 9' 6" x 5' 6" (2.89m x 1.68m)

Large walk-in shower cubicle with feature tiling (Monza Decor) and mains fed twin/rainfall shower heads. Built-in vanity shelving (with lighting) and mirrored units. Shaver point. Wash hand basin. Low level w.c. Monzs Blanco part tiled walls and floor. Heated towel rail. Down lights to the ceiling and extractor fan.




Landing

Double glazed Keylite sky light. Large walk-in storage cupboard with extractor fan. Access into loft (which is insulated only). Radiator. Down lights to the ceiling.

Bedroom Two 24' 2" max x 14' 10" (7.36m x 4.52m)

Double glazed window to the the front aspect - set in a bay. Two further double glazed Keylite skylights to the rear. Two radiators. Pendant light fitting. Door into roof space.



Bedroom Three 24' 2" x 11' 2" (7.36m x 3.40m)

Double glazed window to the the front aspect - set in a bay and window over looking the garden. Two further double glazed Keylite skylights to the rear. Two radiators. Pendant light fitting. Door into roof space.

Family Bathroom 9' 3" x 6' 3" (2.82m x 1.90m)

Double glazed Keylite skylight to the front aspect. Panelled bath with mixer/shower head tap and glass screen. Wash hand basin. Low level w.c. Part tiled Warwick grey walls and floor. Heated towel rail. Down lights to the ceiling and extractor fan.



General Information

This home is fitted with acoustic trickle vents which are the modern equivalent of window trickle vents but provide enhanced sound reduction. All the main rooms have a television point for a wall mounted t.v.

Garage19' 11" x 10' 9" (6.07m x 3.27m)

Electric remote controlled up and over door to the front. Double glazed pedestrian door to the rear/into the garden. Light and power. Storage into the roof space.

Garden

The enclosed fenced garden has gated side access leading to the front garden. predominantly laid to lawn with a patio for seating area and pathway leading to the rear of the garage. Good sized storage shed with light and power. Exterior lighting, watering tap and electricity point.





Tenure: Freehold Council Tax Band: F

Mobile and Broadband Information

To check broadband speeds and mobile coverage for this property please visit: https://www.ofcom.org.uk/phones-telecoms-andinternet/advice-for-consumers/advice/ofcom-checker and enter postcode WR10 3FD

Estate Service Charge

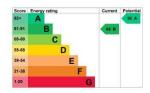
Currently £313.88 per annum - 1st January -31st December 2024





GROUND FLOOR

FIRST FLOOR



MISREPRESENTATION ACT 1991

These particulars do not constitute, nor constitute part of, an offer or contract. Whilst every care is taken to ensure accuracy, no responsibility for errors or misdescription is accepted. Any intending purchaser must satisfy himself by inspection or otherwise as to the correctness of each of the statements contained in these particulars. The vendor does not make or give to Nigel Poole and Hancox as Agents, nor any employees of the Agents any authority to make or give representation or warranty whatever in relation to the property.

N446 Ravensworth 01670 713330

