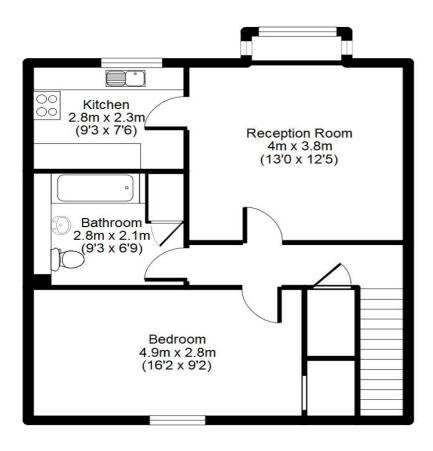
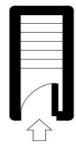
Woodpecker Close, Hatfield



Woodpecker Close, Hatfield, AL10

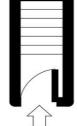
APPROX GROSS INTERNAL FLOOR AREA: 588 sq. ft / 55 sq. m





Energy Efficiency Rating Current Potential (92 Plus) A 78 78

First Floor



Ground Floor Entrance

For identification purposes only Measurements are approx and not to scale

THE CONSUMER PROTECTION REGULATIONS 2008 % THE BUSINESS PROTECTION FROM MISLEADING MARKETING REGULATIONS 2008. Please note that we have not tested any apparatus, equipment, fixtures, fittings or services and so cannot verify they are in working order or fit for purpose. The agent has not had sight of the Title documents. Referenced to the tenure are based on information supplied by the seller. A buyer is advised to obtain verification from their solicitor or surveyor. Furthermore, solicitors should confirm that items described in the sales particular are included in the sale since circumstances can change during marketing or negotiations. A final inspection prior to exchange of contracts is also recommended.

EU Directive





Woodpecker Close, Hatfield Leasehold Price £210,000



CHAIN FREE. A LARGER THAN AVERAGE one-bedroom first floor maisonette.

- First Floor Maisonette
- Larger Than Average
- One Bedroom

- Cul-de-sac Location
- Communal Gardens
- Allocated Parking Space







11 Market Place, Hatfield, Hertfordshire, AL10 OLJ Registration Number: 5546219 Tel: 01707 266885 Email: hatfield@raineandco.com https://www.raineandco.com Offices in Potters Bar, Hatfield, St Albans, Codicote. Overseas offices in Gibraltar and Costa Del Sol, Spain

England & Wales

Woodpecker Close, Hatfield

















Woodpecker Close, Hatfield



Entrance Hall

Via a glazed front door. Inset coir mat with tiled terracotta surround, carpeted stairs to first floor, double glazed window above staircase, radiator, storage cupboard and loft access. Doors to:

Lounge

Laminated flooring, double glazed window to front rear, radiator, and access to kitchen.

Kitchen

A modern fitted kitchen with a range of wall and base units with wood worktop surface, one and a half bowl stainless steel sink drainer with mixer taps, splash back tiles, space for a freestanding cooker with splash back tiles, space and plumbing for washing machine and fridge freezer. Double glazed window to rear aspect. Wall mounted boiler. Tiled Flooring.

Bedroom

Carpeted flooring, double glazed window to front aspect, radiator and alcove with shelving.

Bathroom

Tiled Flooring, radiator, white panelled bath with mixer taps and shower attachment, hand wash basin with taps, low flushing WC. Part tiled walls. Airing cupboard with hot water cylinder.

Further Details

The property is Leasehold Council Tax Band - Band C