

Welcome to

Vixen Place

Feel instantly at home at Vixen Place in Lordswood – a collection of threeand four-bedroom semi, detached and townhouse-style homes built by Roadhouse. Our vision was to create a safe, welcoming environment where people can put down roots, with house types that match modern lifestyles and an enduring quality of build.


From these strong foundations we add layers of architectural interest and design details. From the outside the homes possess the warm, traditional character seen across Kent, with honey-coloured brickwork and tile-hung elevations.

Inside, there is an elevated specification with no need to pay for extras. Included as standard is underfloor heating to the ground floor, all floor coverings, under cabinet lighting in the kitchen, and rainfall shower heads and storage alcoves with feature lighting in the bathrooms/ensuites. Those buying early in the construction phase will enjoy the benefit of tailoring interior choices, while some house types come with bifold doors, a separate utility and a games room/snug.

A new place to call home

The 20 houses at Vixen Place are laid out to form an attractive enclave, with three clusters of properties and a street scene softened by trees, lawned front gardens and attractive landscaping. Each property has designated parking, photovoltaic solar panels, an electric vehicle charging point, a superfast fibre internet connection and a lawned rear garden with patio.








Lordswood enjoys a super central location in the Medway, close to shops, schools, transport links and some of the most glorious swathes of the Kent countryside.

There's an impressive range of amenities for a relatively small, friendly neighbourhood, including Lordswood Leisure Centre, Lordswood Primary School, a sports and social club, a bowling alley, a library, several supermarkets and convenience stores, restaurants, take-aways and a health centre. Hempstead Valley Shopping Centre is just four miles away, increasing the choice of retail options.

A 10-minute walk from the development is access to Capstone Farm Country Park, where ancient woodlands, old orchards, meadows, a play park, a freshwater lake and a café are set across 114 hectares of unspoilt land. This wild expanse of nature, right on the doorstep, is a massive draw for families.



Sample the Medway magic



the North Downs Way and rest at Blue Bell Hill picnic site - an Area eat, drink shop and sightsee. Set on the banks of the River Medway, of Outstanding Natural Beauty where spectacular views are much photographed, or clip into your bindings and whizz down the slope at Chatham Snowsports Centre. Alternatively, book a tee time at Cobtree Manor Park Golf Course or step back in time at Leeds Castle.

The wider Medway is rich in historic towns. Chatham is just over leisure options. Theatres, art galleries and museums sit cheek-by-jowl three miles away, where you'll find the closest mainline train station, the Dockside Shopping Centre, the Historic Dockyard and Chatham Marina.

You only have to travel a few miles to enjoy other local delights. Walk

Rochester is just to the west of Chatham and an unmissable place to you can explore the iconic cathedral, a Norman castle and the Victorian buildings that inspired novelist Charles Dickens.

> Follow the Medway south and you'll come to Maidstone – Kent's county town and home to a rich assortment of cultural, retail and with High Street shopping, an Odeon cinema and a trampoline park - set against a backdrop of more than 2,000 listed buildings and a stunning waterside location.





Making the grade

As well as the eponymous Lordswood Primary School, there is no shortage of other educational options close to Vixen Place. Those with primary school-aged children can also choose from Maundene Primary School, Swingate Primary School, St Benedict's Catholic Primary School, Walderslade Primary School and Tunbury Primary School, which are all less than a mile from the new homes.

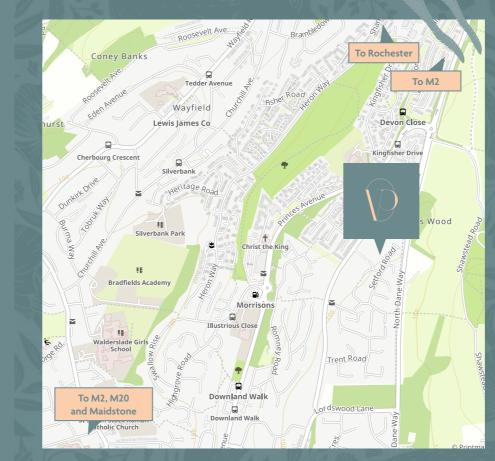
Older children in Lordswood are able to apply for a number of Kent's top performing selective schools. These include Holcombe Grammar School (boys), Sir Joseph Williamson's Mathematical School, (boys), Chatham Grammar (girls) and Fort Pitt Grammar School (girls). All operate a mixed, selective sixth form.

Non selective secondary-age education is provided by The Victory Academy, while the area has an exceptional provision for children with special educational needs, with the Inspire Academy, The Rowans and Bradfields Academy among the options. Post 18 education can be found at the Medway Campus of the University of Kent and the Rochester campus of the University for the Creative Arts.

For private education, there are a number of reputable schools in the area, Kings Preparatory School in Rochester, St Andrew's School in Rochester and Bryony School in Gillingham are all within a 15 minute drive.

Travel

Lordswood is a predominantly residential location where daily essentials are within walking distance. There are excellent road connections to the motorway network via the M2 and the M20, and superfast rail services from the closest train station at Chatham.



WALKING

BY TRAIN (from Chatham)

Ten Pin Bowling

Snowsports Centre

Country Park

The Curry Kitchen

 $16_{\rm mins}$ Primary School

 $23_{\rm min}$ Leisure Centre

Library

1.6mile

2.5mile

Junction 3

 3.4_{miles} Train Station

Hempstead Valley Shopping Centre

5.8₁

Rochester

 26_{\min} Faversham

 32_{min} Bromley South

 43_{mir} London St Pancras

56mi London Victoria

In the top 3% of energy efficient new homes

We have gone above and beyond what is required of housebuilders to create 20 new homes, each with an EPC rating of A – the highest, most energy efficient grade possible. To put this achievement into context, less than 3% of new builds had an EPC A rating in 2022. Additionally, 85% of new homes have an EPC score of around 82 out of 100, while at Vixen Place, that score is 96.

Vixen Place was highly rated thanks to its superior construction and first-class eco features, which include

- 6 flush-fit, photovoltaic solar panels per property, generating 3 kilowatts of power per [LL1]
- electric vehicle charging point to every property
- extra width cavity walls with the highest spec insulation
- extra insulated floors
- boilers that include heat recovery systems, which collect the
 waste hot air from the flue pipe and reuse it to heat the hot
 water. The home owner could save up to £380 per annum on
 their energy bills as a result.

As well as resulting in naturally warmer homes, lower fuel bills and reduced carbon emissions, the homes at Vixen Place carry long-lasting appeal thanks to their energy efficiency. Buyers with one eye on the future can relax knowing 40% of homebuyers looking to purchase a property in the next decade consider the EPC rating very important*.

*Research by NatWest and S&P Global









VIXEN CLOSE, LORDSWOOD, KENT ME5 8LL

Development layout

The Ashmead – 1646 sq ft 4/5 bedroom semi-detached home



The Ashmead 1646 sq ft

4/5 bedroom semi-detached home





Ground floor First floor Second floor

Ground floor

Fam	nily/Bedroom	3.8m x 3.2m	12′5″ x 10′
Вес	droom 5/Snug	5.2m x 3.6m	17'1" x 11'9

First floor

Living Room	5.2m x 3.8m (max) 17'1" x 12'5
Kitchen/Dining/Breakfast	5.2m x 4.9m (max) 17'1" x 16'1

Second floor

Bedroom 1	4.1m x 3.6m 13'5" x 11'9"
Bedroom 2	4.2m x 2.7m 13'9" x 8'10"
Bedroom 3	3.75m x 2.45m 12'3" x 8'0"

Floorplans shown are for approximate measurements only. Exact layout and sizes may vary. All measurements may vary within a tolerance of 5%.
The information in this brochure is indicative and is intended to act as a guide only as to the finished product. The computer generated images are indicative only and finishes may vary.



A specification for immediate style

Roadhouse is passionate about the specification it installs, with a desire to hand over a complete property that needs no further enhancement. As well as the energy efficient features, highlights include Benchmarx kitchens with integrated appliances, all floorcoverings supplied, rainfall shower heads to all bathrooms and under cabinet LED lights. Quality and craftsmanship is secured by a 10-year Protek structural warranty and a 1-year Roadhouse aftercare package.



MAIN HOUSE CONSTRUCTION

Highly sought after A rated EPC

Traditional brick and block construction

10 year Protek structural warranty

1 year Roadhouse aftercare package

White PVC-u double-glazed windows

Composite front entrance door

In-roof flush photovoltaic solar panels

Gas combi boiler with 3 zone underfloor heating to ground floor and radiators to upper floors

INTERNAL SPECIFICATION

Storage cupboards to all floors with internal light and double electric socket

All woodwork to be a satin white finish

White emulsion to walls

White painted staircase with oak handrail

Internal oak finished vertical five panel textured doors with chrome ironmongery

Choice of laminate flooring to kitchen and downstairs hallway areas subject to build stage

Choice of carpet colour to landings and bedrooms Loft storage area with loft hatch and lighting

KITCHEN AND APPLIANCES

High quality Benchmarx Sherwood Grey kitchen as standard with alternative options subject to stage of construction

Oak laminate worktops

5 ring gas on glass hob with wok burner

Integrated eye level double oven

Integrated full size dishwasher

Integrated 70/30 fridge freezer

Downlighters

Under cabinet LED lights

Composite kitchen sink

CLOAKROOMS, BATHROOMS AND ENSUITES

Ideal Standard Sanitaryware, vanity units and Ceraplan taps

Esteem Narva showers with rainfall head to all bathrooms

Choice of Porcelain Peitre tiles subject to stage of construction

Alcove with feature light to ensuites and bathrooms

Downlighters to cloakrooms, bathrooms and ensuites

Electrical point for bathroom cabinet

Large 180cm family shower bath to main bathroom

Chrome heated towel rail







ELECTRICAL

Mains operated smoke and carbon monoxide detectors

Cat 6 Data Cables, TV Points and USB socket throughout

Minimum of 4 double sockets to all bedrooms

Superfast fibre internet connection

Spotlights to entrance porch canopy

Outside rear and side alley lighting

Front and rear external double sockets

Zappi electric car charger

Automatic solar post light with back up battery supply to driveway

EXTERNAL

Bike store

External water tap to front and rear gardens


Slab Inset manholes covers to any paved areas

Boundary closeboard fencing 1.8m high

Side access gate

Large double width block paved driveway

14









01622 691911
RPCLANDANDNEWHOMES.CO.UK



