Aspen, Consort Place, Canary Wharf E14



- ONE BEDROOM

- 23RD FLOOR


- GYM AND POOL

- 24 HOUR CONCIERGE

SCREENING AND MEETING ROOM

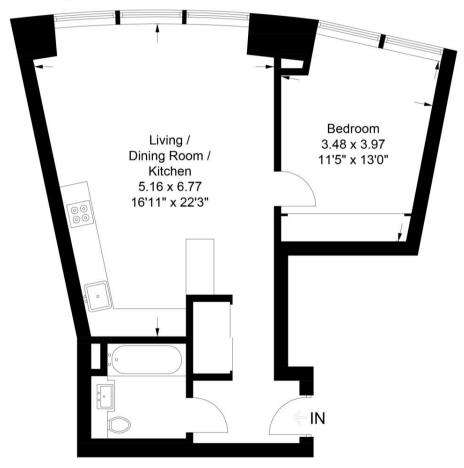
A large one bedroom apartment of approx 589 sq ft which will be set on the 23rd floor of a high spec development located within easy reach of Canary Wharf. Features will include a living room with wood flooring and full height windows, a well equipped open plan kitchen, a bedroom with built in wardrobes and a bathroom with contemporary fittings. Contract assignment.

£675,000 (Leasehold)





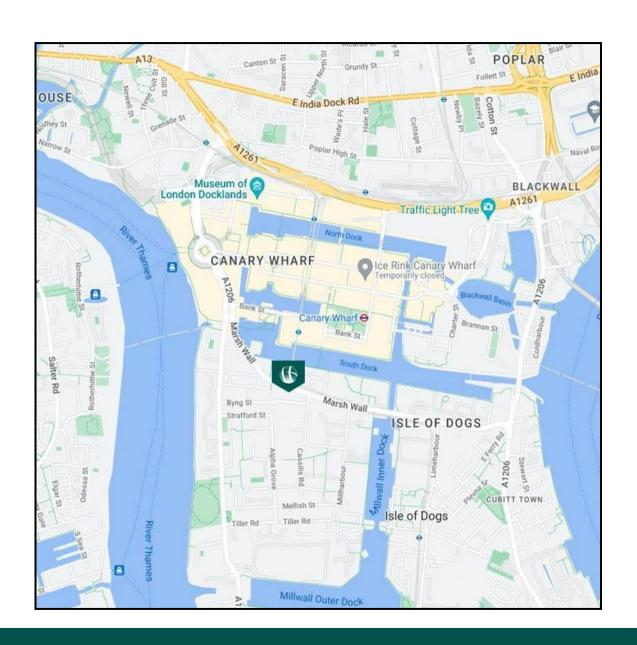
Aspen, Canary Wharf, E14
Approximate Gross Internal Area = 54.7 sq m / 589 sq ft



Chase Evans makes every attempt to ensure accuracy, however all measurements are approximate.

All aspects of this floor plan are for illustrative purposes only and not to scale. Errors and omissions excepted (E&OE).





View Property

Contact Information:

Pan Peninsula Office

1 Millharbour, London, E14 9XP

Tel: +44(0)207 536 7900

Email: panpeninsula@chaseevans.co.uk

