




See More Online

KFB: Key Facts For Buyers

A Guide to This Property & the Local Area

Wednesday 11th September 2024



JERMYN WAY, THARSTON, NORWICH, NR15

Whittley Parish | Long Stratton

Beatrix Potter Cottage, The Street Long Stratton NR15 2XJ 01508 531331 liam@whittleyparish.com www.whittleyparish.com









Property **Overview**





Property

Type: Semi-Detached

Bedrooms:

Floor Area: $850 \text{ ft}^2 / 79 \text{ m}^2$

Plot Area: 0.04 acres

2018 Year Built: **Council Tax:** Band C

£2,007 **Title Number:** NK486912 Tenure: Freehold

Local Area

Annual Estimate:

Local Authority: Norfolk **Conservation Area:** No

Flood Risk:

• Rivers & Seas No Risk Very Low

Surface Water

Estimated Broadband Speeds

(Standard - Superfast - Ultrafast)

12

80 mb/s

1000 mb/s

mb/s



Mobile Coverage:

(based on calls indoors)













Satellite/Fibre TV Availability:













Gallery **Photos**























Gallery **Photos**















JERMYN WAY, THARSTON, NORWICH, NR15



Property **EPC - Certificate**



| Jermyn Way, Tharston, NR15 | | | | | | |
|----------------------------|---------------|---------|-----------|--|--|--|
| Valid until 30.10.2028 | | | | | | |
| Score | Energy rating | Current | Potential | | | |
| 92+ | A | | | | | |
| 81-91 | В | | 89 B | | | |
| 69-80 | C | 73 C | | | | |
| 55-68 | D | | | | | |
| 39-54 | E | | | | | |
| 21-38 | F | | | | | |
| 1-20 | G | | | | | |

Property

EPC - Additional Data



Additional EPC Data

Property Type: House

Build Form: Semi-Detached

New dwelling **Transaction Type:**

Standard tariff **Energy Tariff:**

Main Fuel: Electricity: electricity, unspecified tariff

Flat Top Storey: No

Top Storey: 0

Previous Extension: 0

Open Fireplace:

Walls: Average thermal transmittance 0.25 W/m-¦K

Walls Energy: Very Good

Roof: Average thermal transmittance 0.1 W/m-¦K

Roof Energy: Very Good

Boiler and radiators, electric Main Heating:

Main Heating

Time and temperature zone control **Controls:**

Hot Water System: From main system

Hot Water Energy

Efficiency:

Poor

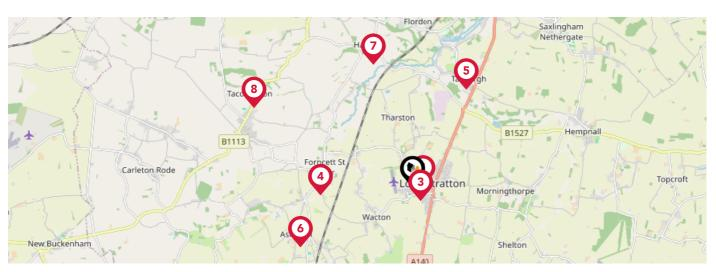
Lighting: Low energy lighting in all fixed outlets

Floors: Average thermal transmittance 0.15 W/m-¦K

Total Floor Area: $79 \, \text{m}^2$

Area **Schools**

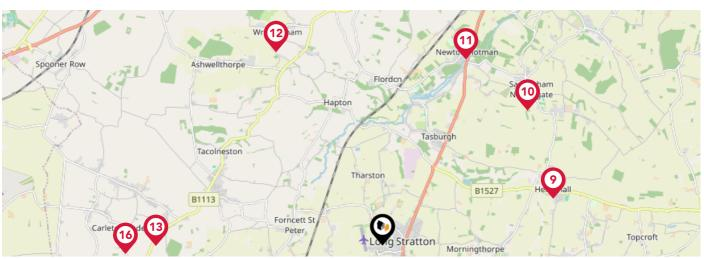




| | | Nursery | Primary | Secondary | College | Private |
|---|--|---------|--------------|--------------|---------|---------|
| 1 | St Mary's Church of England Junior Academy Ofsted Rating: Requires improvement Pupils: 176 Distance:0.2 | | ✓ | | | |
| 2 | Manor Field Infant and Nursery School Ofsted Rating: Good Pupils: 131 Distance:0.3 | | ▽ | | | |
| 3 | Long Stratton High School Ofsted Rating: Good Pupils: 694 Distance:0.3 | | | \checkmark | | |
| 4 | Forncett St Peter Church of England Voluntary Aided Primary School Ofsted Rating: Outstanding Pupils: 93 Distance:1.66 | | \checkmark | | | |
| 5 | Preston Church of England Voluntary Controlled Primary School Ofsted Rating: Good Pupils: 125 Distance: 2.02 | ol _ | \checkmark | | | |
| 6 | Aslacton Primary School Ofsted Rating: Good Pupils: 75 Distance: 2.3 | | ✓ | | | |
| 7 | Hapton Church of England Voluntary Aided Primary School Ofsted Rating: Requires improvement Pupils: 24 Distance: 2.31 | | ✓ | | | |
| 8 | Tacolneston Church of England Primary Academy Ofsted Rating: Good Pupils: 90 Distance:3.19 | | \checkmark | | | |

Area **Schools**





| | | Nursery | Primary | Secondary | College | Private |
|----------|--|---------|-----------------|-----------|---------|---------|
| 9 | Hempnall Primary School | | | | | |
| | Ofsted Rating: Good Pupils: 148 Distance: 3.19 | | | | | |
| 10 | Saxlingham Nethergate CofE VC Primary School | | | | | |
| | Ofsted Rating: Good Pupils: 63 Distance: 3.58 | | | | | |
| 11) | Newton Flotman Church of England Primary Academy | | | | | |
| <u> </u> | Ofsted Rating: Requires improvement Pupils: 102 Distance: 3.67 | | | | | |
| 12) | Wreningham VC Primary School | | | | | |
| | Ofsted Rating: Outstanding Pupils: 108 Distance: 3.97 | | | | | |
| 13 | Bunwell Primary School | | $\overline{\ }$ | | | |
| | Ofsted Rating: Requires improvement Pupils: 91 Distance:4.08 | | | | | |
| 12 | Tivetshall Community Primary School | | | | | |
| | Ofsted Rating: Good Pupils: 28 Distance:4.22 | | | | | |
| 15 | Pulham Church of England Primary School | | $\overline{\ }$ | | | |
| 9 | Ofsted Rating: Requires improvement Pupils: 122 Distance:4.32 | | | | | |
| _ | Carleton Rode Church of England Voluntary Aided Primary | | | | | |
| 16) | School | | \checkmark | | | |
| • | Ofsted Rating: Requires improvement Pupils: 57 Distance: 4.63 | | | | | |

Area

Transport (National)





National Rail Stations

| Pin | Name | Distance |
|-----|--|------------|
| • | Wymondham Abbey (Mid Norfolk Railway) | 7.45 miles |
| 2 | Diss Rail Station | 9.17 miles |
| 3 | Attleborough Rail Station | 8.67 miles |



Airports/Helipads

| Pin | Name | Distance | |
|-----|------------------|-------------|--|
| 1 | Southend-on-Sea | 67.5 miles | |
| 2 | Stansted Airport | 58.26 miles | |
| 3 | Manston | 79.33 miles | |
| 4 | Luton Airport | 79.95 miles | |



Area

Transport (Local)





Bus Stops/Stations

| Pin | Name | Distance | |
|-----|-----------------|------------|--|
| 1 | Poter Road | 0.28 miles | |
| 2 | High School | 0.23 miles | |
| 3 | Primary School | 0.27 miles | |
| 4 | Council Offices | 0.26 miles | |
| 5 | Francis Road | 0.32 miles | |

Whittley Parish | Long Stratton About Us





Whittley Parish | Long Stratton

At Whittley Parish, we strive to offer the best experience for all of our valued clients. We employ an experienced team and support our people with the best processes, cutting edge technology, marketing and training. We continue to improve and learn from feedback to strive to be the best at what we do and achieve.

Our proactive approach combined with advertising across four major property portals (Rightmove, Zoopla, onthemarket.com and Primelocation) as well as on social media platforms; coupled with our large database of registered applicants allows us to promote our properties to the widest target market.

With family roots still at the heart of all operations, Alex Parish ensures the original ethos and vision continues to run throughout the company's core, never comprising the personal service its reputation has been built upon.



Whittley Parish | Long Stratton **Testimonials**



Testimonial 1



It was a pleasure doing business with the Attleborough branch. Kept to every promise made and acted really fast. Made a stressful time far less stressful.

Testimonial 2



We asked Whittley Parish Diss to carry out a house valuation for us. Alex Parish came to do the job - he was kind, considerate and professional. The process was thorough but yet quick and easy for us. We couldn't ask for more - many thanks.

Testimonial 3



The whole team at Whitley Parish were first class from first introduction to final sale. With lots of estate agents in the Long Stratton area, this is the only one you need to know. Excellent would highly recommend.



/whittleyparishmanagementltd



/whittleyparish



/whittleyparish/?hl=en



Whittley Parish | Long Stratton **Data Quality**

We are committed to comprehensive property data being made available upfront to make the home buying and selling process quicker, easier and cheaper. This is why we have partnered with Sprift, the UK's leading supplier of property-specific data.



Contains public sector information licensed under the Open Government License v3.0

The information contained within this report is for general information purposes only and to act as a guide to the best way to market your property for the asking price.

Sprift Technologies Ltd aggregate this data from a wide variety of sources and while we endeavour to keep the information up to date and correct, we make no representations or warranties of any kind, express or implied, about the completeness, accuracy, reliability, of the information or related graphics contained within this report for any purpose.

Any reliance you place on such information is therefore strictly at your own risk. In no event will we be liable for any loss or damage including without limitation, indirect or consequential loss or damage, or any loss or damage whatsoever arising from loss of data or profits arising out of, or in connection with, the use of this report.



Whittley Parish | Long Stratton

Beatrix Potter Cottage, The Street Long
Stratton NR15 2XJ
01508 531331
liam@whittleyparish.com

www.whittleyparish.com





















