

Blenheim Gardens, NW2 £1,950,000





Blenheim Gardens, NW2

A wonderful Edwardian property, measuring in excess of 2,800 sq,ft. With accommodation spread across three floors, including six bedrooms, two reception rooms, two kitchens, two bathrooms, three cloakrooms, utility room and cellar. The property comes with a large mature garden and off-street parking.

With spacious accommodation arranged over three floors, including a large entrance hall with doors to both reception rooms, kitchen, cellar and a guest cloakroom. To the rear is a utility room, guest shower room and additional WC. The first floor comprises two bedrooms, additional kitchen, family bathroom and guest WC. The second floor features four further bedrooms and there are high ceilings and p eriod features throughout.

The house comes with a good size mature rear garden, off-street parking and there is scope to further improve and extend the property (STPP).

Blenheim Gardens is ideally situated close to Willesden Green with its many local amenities, delis, shops and cafés. Willesden Green (Jubilee Line) station is moments away as is Cricklewood Thameslink offering good transport links to the city and easy motorway access via the North Circular and the M1.

Features

Edwardian Family Home Six Bedrooms Two Reception Rooms Kitchen And Utility Room In Excess Of 2,800 Sq.Ft. Off-Street Parking





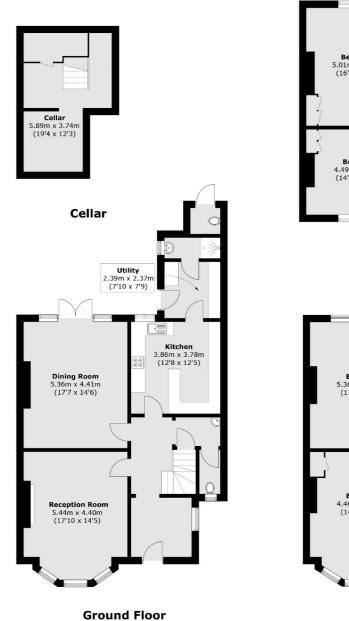


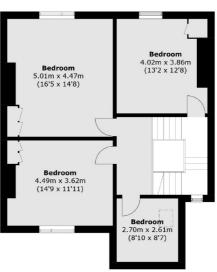




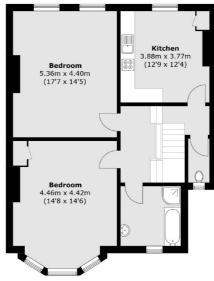


Blenheim Gardens, London, NW2





Second Floor



First Floor

Total area (approx.): 268.9 sq. m (2,894.3 sq. ft) (Including Cellar)

External WC: 1.5 sq. m (16.1 sq. ft)



020 7794 7710