HOME REPORT





ENERGY PERFORMANCE CERTIFICATE





Energy Performance Certificate (EPC)

Scotland

Dwellings

FLAT 3/2, 75 CLOUSTON STREET, GLASGOW, G20 8QW

Dwelling type:	Top-floor flat
Date of assessment:	04 January 2024
Date of certificate:	04 January 2024
Total floor area:	90 m ²
Primary Energy Indicator:	344 kWh/m2/year

Reference number: Type of assessment: Approved Organisation: Main heating and fuel:

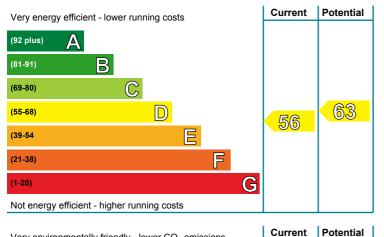
0147-1008-8209-3684-7200 RdSAP, existing dwelling Elmhurst Boiler and radiators, mains gas

You can use this document to:

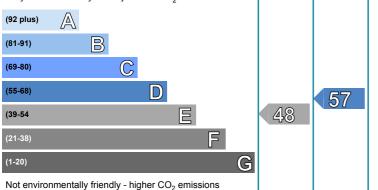
- Compare current ratings of properties to see which are more energy efficient and environmentally friendly
- Find out how to save energy and money and also reduce CO₂ emissions by improving your home

Estimated energy costs for your home for 3 years*	£8,298	See your recommendations
Over 3 years you could save*	£1,575	report for more information

 * based upon the cost of energy for heating, hot water, lighting and ventilation, calculated using standard assumptions



Very environmentally friendly - lower CO₂ emissions



Energy Efficiency Rating

This graph shows the current efficiency of your home, taking into account both energy efficiency and fuel costs. The higher this rating, the lower your fuel bills are likely to be.

Your current rating is band D (56). The average rating for EPCs in Scotland is band D (61).

The potential rating shows the effect of undertaking all of the improvement measures listed within your recommendations report.

Environmental Impact (CO₂) Rating

This graph shows the effect of your home on the environment in terms of carbon dioxide (CO_2) emissions. The higher the rating, the less impact it has on the environment.

Your current rating is **band E (48)**. The average rating for EPCs in Scotland is band D (59).

The potential rating shows the effect of undertaking all of the improvement measures listed within your recommendations report.

Top actions you can take to save money and make your home more efficient

Recommended measures	Indicative cost	Typical savings over 3 years
1 Internal or external wall insulation	£4,000 - £14,000	£1218.00
2 Double glazed windows	£3,300 - £6,500	£360.00

A full list of recommended improvement measures for your home, together with more information on potential cost and savings and advice to help you carry out improvements can be found in your recommendations report.

To find out more about the recommended measures and other actions you could take today to stop wasting energy and money, visit greenerscotland.org or contact Home Energy Scotland on 0808 808 2282.

THIS PAGE IS THE ENERGY PERFORMANCE CERTIFICATE WHICH MUST BE AFFIXED TO THE **DWELLING AND NOT BE REMOVED UNLESS IT IS REPLACED WITH AN UPDATED CERTIFICATE**

FLAT 3/2 , 75 CLOUSTON STREET, GLASGOW, G20 8QW 04 January 2024 RRN: 0147-1008-8209-3684-7200

Summary of the energy performance related features of this home

This table sets out the results of the survey which lists the current energy-related features of this home. Each element is assessed by the national calculation methodology; 1 star = very poor (least efficient), 2 stars = poor, 3 stars = average, 4 stars = good and 5 stars = very good (most efficient). The assessment does not take into consideration the condition of an element and how well it is working. 'Assumed' means that the insulation could not be inspected and an assumption has been made in the methodology, based on age and type of construction.

Element	Description	Energy Efficiency	Environmental
Walls	Sandstone or limestone, as built, no insulation (assumed)	*****	★★☆☆☆
Roof	Pitched, no insulation (assumed)	****	****
Floor	(another dwelling below)	—	_
Windows	Single glazed	****	*****
Main heating	Boiler and radiators, mains gas	★★★☆	★★★ ☆
Main heating controls	Programmer, room thermostat and TRVs	★★★☆	★★★ ☆
Secondary heating	None	—	_
Hot water	From main system	★★★☆	★★★ ☆
Lighting	Low energy lighting in all fixed outlets	****	****

The energy efficiency rating of your home

Your Energy Efficiency Rating is calculated using the standard UK methodology, RdSAP. This calculates energy used for heating, hot water, lighting and ventilation and then applies fuel costs to that energy use to give an overall rating for your home. The rating is given on a scale of 1 to 100. Other than the cost of fuel for electrical appliances and for cooking, a building with a rating of 100 would cost almost nothing to run.

As we all use our homes in different ways, the energy rating is calculated using standard occupancy assumptions which may be different from the way you use it. The rating also uses national weather information to allow comparison between buildings in different parts of Scotland. However, to make information more relevant to your home, local weather data is used to calculate your energy use, CO₂ emissions, running costs and the savings possible from making improvements.

The impact of your home on the environment

One of the biggest contributors to global warming is carbon dioxide. The energy we use for heating, lighting and power in our homes produces over a quarter of the UK's carbon dioxide emissions. Different fuels produce different amounts of carbon dioxide for every kilowatt hour (kWh) of energy used. The Environmental Impact Rating of your home is calculated by applying these 'carbon factors' for the fuels you use to your overall energy use.

The calculated emissions for your home are 61 kg CO₂/m²/yr.

The average Scottish household produces about 6 tonnes of carbon dioxide every year. Based on this assessment, heating and lighting this home currently produces approximately 5.5 tonnes of carbon dioxide every year. Adopting recommendations in this report can reduce emissions and protect the environment. If you were to install all of these recommendations this could reduce emissions by 1.1 tonnes per year. You could reduce emissions even more by switching to renewable energy sources.

Estimated energy costs for this home			
	Current energy costs	Potential energy costs	Potential future savings
Heating	£7,092 over 3 years	£5,502 over 3 years	
Hot water	£774 over 3 years	£777 over 3 years	You could
Lighting	£432 over 3 years	£444 over 3 years	save £1,575
Totals	£8,298	£6,723	over 3 years

These figures show how much the average household would spend in this property for heating, lighting and hot water. This excludes energy use for running appliances such as TVs, computers and cookers, and the benefits of any electricity generated by this home (for example, from photovoltaic panels). The potential savings in energy costs show the effect of undertaking all of the recommended measures listed below.

Recommendations for improvement

The measures below will improve the energy and environmental performance of this dwelling. The performance ratings after improvements listed below are cumulative; that is, they assume the improvements have been installed in the order that they appear in the table. Further information about the recommended measures and other simple actions to take today to save money is available from the Home Energy Scotland hotline which can be contacted on 0808 808 2282. Before carrying out work, make sure that the appropriate permissions are obtained, where necessary. This may include permission from a landlord (if you are a tenant) or the need to get a Building Warrant for certain types of work.

De			Typical saving	Rating after improvement	
Re	commended measures	Indicative cost	per year	Energy	Environment
1	Internal or external wall insulation	£4,000 - £14,000	£406	D 62	D 55
2	Replace single glazed windows with low- E double glazed windows	£3,300 - £6,500	£120	D 63	D 57

Choosing the right improvement package

For free and impartial advice on choosing suitable measures for your property, contact the Home Energy Scotland hotline on 0808 808 2282 or go to www.greenerscotland.org.



About the recommended measures to improve your home's performance rating

This section offers additional information and advice on the recommended improvement measures for your home

1 Internal or external wall insulation

Internal or external wall insulation involves adding a layer of insulation to either the inside or the outside surface of the external walls, which reduces heat loss and lowers fuel bills. As it is more expensive than cavity wall insulation it is only recommended for walls without a cavity, or where for technical reasons a cavity cannot be filled. Internal insulation, known as dry-lining, is where a layer of insulation is fixed to the inside surface of external walls; this type of insulation is best applied when rooms require redecorating. External solid wall insulation is the application of an insulant and a weather-protective finish to the outside of the wall. This may improve the look of the home, particularly where existing brickwork or rendering is poor, and will provide longlasting weather protection. Further information can be obtained from the National Insulation Association (www.nationalinsulationassociation.org.uk). It should be noted that a building warrant is required for the installation of external wall insulation. Planning permission may also be required and that building regulations apply to external insulation so it is best to check with your local authority on both issues.

2 Double glazed windows

Double glazing is the term given to a system where two panes of glass are made up into a sealed unit. Replacing existing single-glazed windows with double-glazed windows will improve comfort in the home by reducing draughts and cold spots near windows. Double-glazed windows may also reduce noise, improve security and combat problems with condensation. Building regulations apply to this work and planning permission may also be required, so it is best to check with your local authority on what standards need to be met. A building warrant is not required if the windows comply with the current requirements.

Low and zero carbon energy sources

Low and zero carbon (LZC) energy sources are sources of energy that release either very little or no carbon dioxide into the atmosphere when they are used. Installing these sources may help reduce energy bills as well as cutting carbon.

LZC energy sources present: There are none provided for this home

Your home's heat demand

In this section, you can see how much energy you might need to heat your home and provide hot water. These are estimates showing how an average household uses energy. These estimates may not reflect your actual energy use, which could be higher or lower. You might spend more money on heating and hot water if your house is less energy efficient. The table below shows the potential benefit of having your loft and walls insulated. Visit https://energysavingtrust.org.uk/energy-at-home for more information.

Heat demand	Existing dwelling	Impact of loft insulation	Impact of cavity wall insulation	Impact of solid wall insulation
Space heating (kWh per year)	19,422	(8,006)	N/A	(4,257)
Water heating (kWh per year)	2,187			

Addendum

This dwelling has stone walls and so requires further investigation to establish whether these walls are of cavity construction and to determine which type of wall insulation is best suited.

FLAT 3/2 , 75 CLOUSTON STREET, GLASGOW, G20 8QW 04 January 2024 RRN: 0147-1008-8209-3684-7200

About this document

This Recommendations Report and the accompanying Energy Performance Certificate are valid for a maximum of ten years. These documents cease to be valid where superseded by a more recent assessment of the same building carried out by a member of an Approved Organisation.

The Energy Performance Certificate and this Recommendations Report for this building were produced following an energy assessment undertaken by an assessor accredited by Elmhurst (www.elmhurstenergy.co.uk), an Approved Organisation Appointed by Scottish Ministers. The certificate has been produced under the Energy Performance of Buildings (Scotland) Regulations 2008 from data lodged to the Scottish EPC register. You can verify the validity of this document by visiting www.scottishepcregister.org.uk and entering the report reference number (RRN) printed at the top of this page.

Assessor's name: Assessor membership number: Company name/trading name: Address:	Mr. Alan Cunningham EES/009362 D M Hall Chartered Surveyors LLP 3 Centura Court Hillington Park Glasgow
Phone number: Email address: Related party disclosure:	G52 4PR 0131 477 6000 dmhall@dmhall.co.uk No related party

If you have any concerns regarding the content of this report or the service provided by your assessor you should in the first instance raise these matters with your assessor and with the Approved Organisation to which they belong. All Approved Organisations are required to publish their complaints and disciplinary procedures and details can be found online at the web address given above.

Use of this energy performance information

Once lodged by your EPC assessor, this Energy Performance Certificate and Recommendations Report are available to view online at www.scottishepcregister.org.uk, with the facility to search for any single record by entering the property address. This gives everyone access to any current, valid EPC except where a property has a Green Deal Plan, in which case the report reference number (RRN) must first be provided. The energy performance data in these documents, together with other building information gathered during the assessment is held on the Scottish EPC Register and is available to authorised recipients, including organisations delivering energy efficiency and carbon reduction initiatives on behalf of the Scottish and UK governments. A range of data from all assessments undertaken in Scotland is also published periodically by the Scottish Government. Further information on these matters and on Energy Performance Certificates in general, can be found at www.gov.scot/epc.

Advice and support to improve this property

There is support available, which could help you carry out some of the improvements recommended for this property on page 3 and stop wasting energy and money. For more information, visit greenerscotland.org or contact Home Energy Scotland on 0808 808 2282.

Home Energy Scotland's independent and expert advisors can offer free and impartial advice on all aspects of energy efficiency, renewable energy and more.





SINGLE SURVEY





survey report on:

Property address FLAT 3/2, 75 CLOUSTON STREET, GLASGOW, G20 8QW G20 8QW	
---	--

Customer	Mr Neil Hunt
----------	--------------

Customer address	Flat 3/2, 75 Clouston Street, Glasgow, G20 8QW
------------------	---

Prepared by	DM Hall LLP

Date of inspection	4th January 2024
--------------------	------------------

PART 1 - GENERAL

1.1 THE SURVEYORS

The Seller has engaged the Surveyors to provide the Single Survey Report and a generic Mortgage Valuation Report for Lending Purposes. The Seller has also engaged the Surveyors to provide an Energy Report in the format prescribed by the accredited Energy Company.

The Surveyors are authorised to provide a transcript or retype of the generic Mortgage Valuation Report on to Lender specific pro-forma. Transcript reports are commonly requested by Brokers and Lenders. The transcript report will be in the format required by the Lender but will contain the same information, inspection date and valuation figure as the generic Mortgage Valuation Report and the Single Survey. The Surveyors will decline any transcript request which requires the provision of information additional to the information in the Report and the generic Mortgage Valuation Report until the Seller has conditionally accepted an offer to purchase made in writing.

Once the Seller has conditionally accepted an offer to purchase made in writing, the Purchaser's lender or conveyancer may request that the Surveyors provide general comment on standard appropriate supplementary documentation. In the event of a significant amount of documentation being provided to the Surveyors, an additional fee may be incurred by the Purchaser. Any additional fee will be agreed in writing.

If information is provided to the Surveyors during the conveyancing process which materially affects the valuation stated in the Report and generic Mortgage Valuation Report, the Surveyors reserve the right to reconsider the valuation. Where the Surveyors require to amend the valuation in consequence of such information, they will issue an amended Report and generic Mortgage Valuation Report to the Seller. It is the responsibility of the Seller to ensure that the amended Report and generic Mortgage Valuation Report are transmitted to every prospective Purchaser.

The individual Surveyor will be a member of the Royal Institution of Chartered Surveyors who is competent to survey, value and report upon Residential Property¹.

If the Surveyors have had a previous business relationship within the past two years with the Seller or Seller's Agent or relative to the property, they will be obliged to indicate this by ticking the adjacent box.

The Surveyors have a written complaints handling procedure. This is available from the offices of the Surveyors at the address stated.

1.2 THE REPORT

The Surveyors will not provide an amended Report on the Property, except to correct factual inaccuracies.

The Report will identify the nature and source of information relied upon in its preparation.

The Surveyor shall provide a Market Value of the Property, unless the condition of the Property is such that it would be inappropriate to do so. A final decision on whether a loan will be granted rests with the Lender who may impose retentions in line with their lending criteria. The date of condition and value of the property will be the date of inspection.

Prior to 1 December 2008, Purchasers have normally obtained their own report from their chosen Surveyor. By contrast, a Single Survey is instructed by the Seller and made available to all potential Purchasers in expectation that the successful Purchaser will have relied upon it. The Royal Institution of Chartered Surveyors rules require disclosure of any potential conflict of interest when acting for the Seller and the Purchaser in the same transaction. The Single Survey may give rise to a conflict of interest and if this is of concern to any party they are advised to seek their own independent advice.

The Report and any expressions or assessments in it are not intended as advice to the Seller or Purchaser or any other person in relation to an asking price or any other sales or marketing decisions.

¹ Which shall be in accordance with the current RICS Valuation Standards (The Red Book) and RICS Codes of Conduct.



The Report is based solely on the Property and is not to be relied upon in any manner whatsoever when considering the valuation or condition of any other property.

If certain minor matters are mentioned in the Report it should not be assumed that the Property is free of other minor defects.

Neither the whole nor any part of the Report may be published in any way, reproduced or distributed by any party other than the Seller, prospective purchasers and the Purchaser and their respective professional advisers without the prior written consent of the Surveyors.

1.3 LIABILITY

The Report is prepared with the skill and care reasonably to be expected of a competent residential surveyor who is a member of the Royal Institution of Chartered Surveyors.

The Report is addressed to the Seller and was prepared in the expectation that it (or a complete copy) along with these Terms and Conditions (or a complete copy) would (or, as the case might be, would have been) be disclosed and delivered to:

- the Seller;
- any person(s) noting an interest in purchasing the Property from the Seller;
- any person(s) who make(s) (or on whose behalf is made) an offer to purchase the Property, whether or not that offer is accepted by the Seller;
- the Purchaser; and
- the professional advisers of any of these.

The Surveyors acknowledge that their duty of skill and care in relation to the Report is owed to the Seller and to the Purchaser. The Surveyors accept no responsibility or liability whatsoever in relation to the Report to persons other than the Seller and the Purchaser. The Seller and Purchaser should be aware that if a Lender seeks to rely on this Report they do so at their own risk. In particular, the Surveyors accept no responsibility or liability whatsoever to any Lender in relation to the Report. Any such Lender relies upon the Report entirely at their own risk.

1.4 GENERIC MORTGAGE VALUATION REPORT

The Surveyors undertake to the Seller that they will prepare a generic Mortgage Valuation Report, which will be issued along with the Single Survey. It is the responsibility of the Seller to ensure that the generic Mortgage Valuation Report is provided to every potential Purchaser.

1.5 TRANSCRIPT MORTGAGE VALUATION FOR LENDING PURPOSES

The Surveyors undertake that on being asked to do so by a prospective purchaser, or his/her professional advisor or Lender, they will prepare a Transcript Mortgage Valuation Report for Lending Purposes on terms and conditions to be agreed between the Surveyors and Lender and solely for the use of the Lender and upon which the Lender may rely. The decision as to whether finance will be provided is entirely a matter for the Lender. The Transcript Mortgage Valuation Report will be prepared from information contained in the Report and the generic Mortgage Valuation Report.²

1.6 INTELLECTUAL PROPERTY

All intellectual property rights whatsoever (including copyright) in and to the Report, excluding the headings and rubrics, are the exclusive property of the Surveyors and shall remain their exclusive property unless

² Which shall be in accordance with the current RICS Valuation Standards (The Red Book) and RICS Rules of Conduct

they assign the same to any other party in writing.

1.7 PAYMENT

The Surveyors are entitled to refrain from delivering the Report to anyone until the fee and other charges for it notified to the Seller have been paid. Additional fees will be charged for subsequent inspections and Reports.

1.8 CANCELLATION

The Seller will be entitled to cancel the inspection by notifying the Surveyor's office at any time before the day of the inspection.

The Surveyor will be entitled not to proceed with the inspection (and will so report promptly to the Seller) if after arriving at the property, the Surveyor concludes that it is of a type of construction of which the Surveyor has insufficient specialist knowledge to be able to provide the inspection satisfactorily. The Surveyor will also be entitled not to proceed if after arriving at the property, the surveyor concludes that the property is exempt under Part 3 of The Housing (Scotland) Act 2006 as detailed in the (Prescribed Documents) Regulations 2008. If there is a potential threat to their health or personal safety, the inspection may be postponed or cancelled, at the Surveyor's discretion.

In the case of cancellation or the inspection not proceeding, the Surveyor will refund any fees paid by the Seller for the inspection and Report, except for expenses reasonably incurred and any fee due in light of the final paragraph of this section.

In the case of cancellation by the Seller, for whatever reason, after the inspection has taken place but before a written report is issued, the Surveyor will be entitled to raise an invoice equivalent to 80% of the agreed fee.

1.9 PRECEDENCE

If there is any incompatibility between these Terms and Conditions and the Report, these Terms and Conditions take precedence.

1.1 DEFINITIONS

- the "Lender" is the party who has provided or intends or proposes to provide financial assistance to the Purchaser towards the purchase of the Property and in whose favour a standard security will be granted over the Property;
- the "Transcript Mortgage Valuation Report for Lending Purposes" means a separate report, prepared by the Surveyor, prepared from information in the Report and the generic Mortgage Valuation Report, but in a style and format required by the Lender. The Transcript Mortgage Valuation Report for Lending Purposes will be prepared with the skill and care reasonably to be expected from a surveyor who is a member of the Royal Institution of Chartered Surveyors and who is competent to survey, value and report on the Property;
- the "Generic Mortgage Valuation Report" means a separate report, prepared by the Surveyor from information in the Report but in the Surveyor's own format;
- the "Market Value" is the estimated amount for which a property should exchange on the date of valuation between a willing buyer and a willing seller in an arm's-length transaction after proper marketing wherein the parties had each acted knowledgeably, prudently and without compulsion;
- the "Property" is the property which forms the subject of the Report;

- the "Purchaser" is the person (or persons) who enters into a contract to buy the Property from the Seller;
- a "prospective Purchaser" is anyone considering buying the Property;
- the "Report" is the report, of the kind described in Part 2 of these Terms and Conditions and in the form set out in part 1 of Schedule 1 of the Housing (Scotland) Act 2006 (Prescribed Documents) Regulations 2008;
- the "Seller" is/are the proprietor(s) of the Property;
- the "Surveyor" is the author of the Report on the Property; and
- the "Surveyors" are the firm or company of which the Surveyor is an employee, director, member or partner (unless the Surveyor is not an employee, director, member or partner, when the "Surveyors" means the Surveyor) whose details are set out at the head of the Report.
- the "Energy Report" is the advice given by the accredited Energy Company, based on information collected by the Surveyor during the Inspection, and also includes an Energy Performance Certificate, in a Government approved format.

PART 2 - DESCRIPTION OF THE REPORT

2.1 THE SERVICE

The Single Survey is a Report by an independent Surveyor, prepared in an objective way regarding the condition and value of the Property on the day of the inspection, and who is a member of the Royal Institution of Chartered Surveyors. It includes an Energy Report as required by Statute and this is in the format of the accredited Energy Company. In addition, the Surveyor has agreed to supply a generic Mortgage Valuation Report.

2.2 THE INSPECTION

The Inspection is a general surface examination of those parts of the Property which are accessible: in other words, visible and readily available for examination from ground and floor levels, without risk of causing damage to the Property or injury to the Surveyor.

All references to visual inspection refer to an inspection from within the property at floor level and from ground level within the site and adjoining public areas, without the need to move any obstructions. Any references to left or right are taken facing the front of the property.

The Inspection is carried out with the Seller's permission, without causing damage to the building or contents. Furniture, stored items and insulation are not moved.

Unless identified in the report the Surveyor will assume that no harmful or hazardous materials have been used in the construction. The presence or possible consequences of any site contamination will not be researched.

The Surveyor will not carry out an asbestos inspection, and will not be acting as an asbestos inspector in completing a Single Survey of properties that may fall within the Control of Asbestos in the Workplace Regulations. In the case of flats it will be assumed that there is a duty holder, as defined in the Regulations and that a Register of Asbestos and effective Management Plan is in place, which does not require any expenditure, or pose a significant risk to health. No enquiry of the duty holder will be made.

2.3 THE REPORT

The Report will be prepared by the Surveyor who carried out the property inspection and will describe various aspects of the property as defined by the headings of the Single Survey report with the comments being general and unbiased. The report on the location, style and condition of the property, will be concise and will be restricted to matters that could have a material effect upon value and will omit items that, in the Surveyor's opinion, are not significant. If certain minor matters are mentioned, it should not be interpreted that the property is free of any other minor defects.

Throughout the Report, the following repair categories will be used to give an overall opinion of the state of repair and condition of the property.

- 1 <u>Category 3:</u> Urgent repairs or replacement are needed now. Failure to deal with them may cause problems to other parts of the property or cause a safety hazard. Estimates for repairs or replacement are needed now.
- 2 Category 2: Repairs or replacement requiring future attention, but estimates are still advised.
- 3 Category 1: No immediate action or repair is needed.

WARNING: If left unattended, even for a relatively short period, Category 2 repairs can rapidly develop into more serious Category 3 repairs. The existence of Category 2 or Category 3 repairs may have an adverse effect on marketability, value and the sale price ultimately achieved for the property. This is particularly true during slow market conditions when the effect can be considerable.

Parts of the property, which cannot be seen or accessed, will not be reported upon and this will be stated. If the Surveyor suspects that a defect may exist within an unexposed area and which could have a material effect upon the value, he may recommend further investigation by specialist contractors.

2.4 SERVICES

Surveyors are not equipped or qualified to test the services and therefore no comment can be interpreted as implying that the design, installation and function of the services are in accordance/compliance with regulations, safety and efficiency expectations. However, comment is made where there is cause to suspect significant defects or shortcomings with the installations. No tests are made of any services or appliances.

2.5 ACCESSIBILITY

A section is included to help identify the basic information interested parties need to know to decide whether to view a property.

2.6 ENERGY REPORT

A section is included that makes provision for an Energy Report, relative to the property. The Surveyor will collect physical data from the property and provide such data in a format required by an accredited Energy Company. The Surveyor cannot of course accept liability for any advice given by the Energy Company.

2.7 VALUATION AND CONVEYANCER ISSUES

The last section of the Report contains matters considered relevant to the Conveyancer (Solicitor). It also contains the Surveyor's opinion both of the market value of the property and of the re-instatement cost, as defined below.

"Market Value" The estimated amount for which a property should exchange on the date of valuation between a willing buyer and a willing seller in an arm's-length transaction after proper marketing wherein

Terms and Conditions

the parties had each acted knowledgeably, prudently and without compulsion. In arriving at the opinion of the Market Value the Surveyor also makes various standard assumptions covering, for example, vacant possession; tenure and other legal considerations; contamination and hazardous materials; the condition of un-inspected parts; the right to use mains services; and the exclusion of curtains, carpets etc. from the valuation. In the case of flats, the following further assumptions are made that:

- There are rights of access and exit over all communal roadways, corridors, stairways etc. and to use communal grounds, parking areas, and other facilities;
- There are no particularly troublesome or unusual legal restrictions;
- There is no current dispute between the occupiers of the flats or any outstanding claims or losses; and the costs of repairs to the building are shared among the co-proprietors on an equitable basis.

Any additional assumption, or any found not to apply, is reported.

"Re-instatement cost" is an estimate for insurance purposes of the current cost of rebuilding the Property in its present form unless otherwise stated. This includes the cost of rebuilding the garage and permanent outbuildings, site clearance and professional fees, but excludes VAT (except on the fees).

Sellers or prospective Purchasers may consider it prudent to instruct a reinspection and revaluation after a period of 12 weeks (or sooner if appropriate) to reflect changing circumstances in the market and/or in the physical condition of the Property.

1. Information and scope of inspection

This section tells you about the type, accommodation, neighbourhood, age and construction of the property. It also tells you about the extent of the inspection and highlights anything that the surveyor could not inspect.

All references to visual inspection refer to an inspection from within the property without moving any obstructions and externally from ground level within the site and adjoining public areas. Any references to left or right in a description of the exterior of the property refer to the view of someone standing facing that part of the property from the outside.

The inspection is carried out without causing damage to the building or its contents and without endangering the occupiers or the surveyor. Heavy furniture, stored items and insulation are not moved. Unless identified in the report the surveyor will assume that no harmful or hazardous materials or techniques have been used in the construction. The presence or possible consequences of any site contamination will not be researched.

Services such as TV/cable connection, internet connection, swimming pools and other leisure facilities etc. will not be inspected or reported on.

Description	Top floor front leftmost flat set within a purpose built four storey plus attic over basement in height mid terraced tenement. The building is category C Listed of architectural/historical interest.

Accommodation	Top Floor: Entrance hall, living room, bedroom, dining room with
	kitchen off and bathroom.

Gross internal floor area (m²)	Approximately 90 sq.ms. or thereby.
--------------------------------	-------------------------------------

Neighbourhood and location	The subjects are situated on the southern side of Clouston Street, a short distance east from its junction with Kelvin Drive/Garrioch Road, in a popular and established residential area to the west of Glasgow's city centre. The surrounding area comprises a variety of preparty types. The Retensis Cardena with the Diver Kelvin area
	property types. The Botanic Gardens with the River Kelvin are close by. Convenient for access to all local amenities and facilities. The property is located within Glasgow's West conservation area.

Age	Built circa 1865. The flat has been converted, the date of which is
	unknown.

Weather	Overcast with rain showers. A period of mixed weather preceded my visit.

Chimney stacks	Visually inspected with the aid of binoculars where appropriate.
	Mutual pointed stone and cement rendered brick chimney heads with visible flashings formed in lead.

Rooting including foot space Sloping roofs were visually inspected with the aid of binculars where appropriate. Flat roofs were visually inspected from vantage points within the property and where safe and reasonable to do so from a 3m ladder externally. Roof spaces were visually inspected and were entered where there was safe and reasonable access, normally defined as being from a 3m ladder within the property. If this is not possible, then physical access to the roof space may be taken by other means if the Surveyor deems it safe and reasonable to do so. The roof is pitched, ridged and clad with concrete tiles. The front bay window projections and rear dormer window projections have pitched roofs clad with sales. The root structure on the stain head of the close. The hatch is in excess of 3 metres from the landing therefore in keeping with health and safety directives no root void is from a hatch on the stain head of the close. The hatch is in excess at 3 metres from the landing therefore in keeping with health and safety directives no root void inspection is readily achievable. Rainwater fittings Visually inspected with the aid of binoculars where appropriate. Main walls Visually inspected with the aid of binoculars where appropriate. Main walls Visually inspected with the aid of binoculars where appropriate. Windows, external doors and joinery Internal and external doors were opened and closed where kees were available. Kandom window were available. Random windows were opened and closed where kees were available. Main walls Visually inspect		
the property and where safe and reasonable to do so from a Sin ladder externally. Roof spaces were visually inspected and were entered where there was safe and reasonable access, normally defined as being from a 3m ladder within the property. If this is not possible, then physical access to the roof space may be taken by other means if the Surveyor deems it safe and reasonable to do so. The roof is pitched, ridged and clad with concrete tiles. The front bay window projections and rear dommer window projections have pitched roofs clad with slates. The roof structure incorporates velux/skylight windows. Access to the common roof void is from a hatch on the stair head of the close. The hatch is in excess of 3 metres from the landing therefore in keeping with health and safety directives no roof void inspection is readily achievable. Rainwater fittings Visually inspected with the aid of binoculars where appropriate. Main walls Visually inspected with the aid of binoculars where appropriate. Main walls Visually inspected with the aid of binoculars where appropriate. Foundations and concealed parts were not exposed or inspected. Foundations and concealed parts where appropriate. Windows, external doors and joinery Internal and external doors were opened and closed where possible. Doors and windows were opened and closed where possible. Doors and windows were opened and closed where possible. Main walls Visually inspected with the aid of binoculars where appropriate.	Roofing including roof space	Sloping roofs were visually inspected with the aid of binoculars where appropriate.
Here was safe and reasonable access, normally defined as being from a 3m ladder within the property. If this is not possible, then physical access to the roof space may be taken by other means if the Surveyor deems it safe and reasonable to do so. The roof is pitched, ridged and clad with concrete tiles. The front bay window projections and rear dormer window projections have pitched roofs clad with slates. The roof structure incorporates velux/skylight windows. Access to the common roof void is from a hatch on the stair head of the close. The hatch is in excess of 3 metres from the landing therefore in keeping with health and safety directives no roof void inspection is readily achievable. Rainwater fittings Visually inspected with the aid of binoculars where appropriate. At the front the guttering is of concealed wall head parapet type lined with lead or similar (not seen). The gutters at the rear are half round pvc design. Downpipes are a mixture of round cast iron and round pvc sections. Main walls Visually inspected with the aid of binoculars where appropriate. Foundations and concealed parts were not exposed or inspected. Traditional solid sandstone wall construction having a pointed stone external finish. The front elevation incorporates decorative stone features. Windows, external doors and joinery Internal and external doors were opened and closed where keys were available. Random windows were not forced open. WiNDOWS: Timber framed single glaze sash and case units. The bathroom window incorporates leaded glass. EXTERNAL DOORS: The subjects are accessed from the co		the property and where safe and reasonable to do so from a
may be taken by other means if the Surveyor deems it safe and reasonable to do so. The roof is pitched, ridged and clad with concrete tiles. The front bay window projections and rear dormer window projections have pitched roofs clad with slates. The roof structure incorporates velux/skylight windows. Access to the common roof void is from a hatch on the stair head of the close. The hatch is in excess of 3 metres from the landing therefore in keeping with health and safety directives no roof void inspection is readily achievable. Rainwater fittings Visually inspected with the aid of binoculars where appropriate. At the forn the guitering is of concealed wall head parapet type lined with lead or similar (not seen). The guiters at the rear are half round pvc design. Downpipes are a mixture of round cast iron and round pvc design. Downpipes are a mixture of round cast iron and round pvc design. Downpipes are not exposed or inspected. Main walls Visually inspected with the aid of binoculars where appropriate. Foundations and concealed parts were not exposed or inspected. Traditional solid sandstone wall construction having a pointed stone external finish. The front elevation incorporates decorative stone features. Windows, external doors and joinery Internal and external doors were opened and closed where possible. Doors and windows were ont forced open. WiNDOWS: Timber framed single glaze sash and case units. The batroom window incorporates leaded glass. EXTERNAL DOORS: The subjucts are accessed from the communal vestibule through a timber panelled door with glass inserts.		there was safe and reasonable access, normally defined as
bay window projections and rear dormer window projections have pitched roofs clad with slates. The roof structure incorporates velux/skylight windows. Access to the common roof void is from a hatch on the stair head of the close. The hatch is in excess of 3 metres from the landing therefore in keeping with health and safety directives no roof void inspection is readily achievable. Rainwater fittings Visually inspected with the aid of binoculars where appropriate. At the front the guttering is of concealed wall head parapet type lined with lead or similar (not seen). The gutters at the rear are half round pvc design. Downpipes are a mixture of round cast iron and round pvc design. Downpipes are a mixture of round cast iron and round pvc sections. Main walls Visually inspected with the aid of binoculars where appropriate. Foundations and concealed parts were not exposed or inspected. Traditional solid sandstone wall construction having a pointed stone external finish. The front elevation incorporates decorative stone features. Windows, external doors and joinery Internal and external doors were opened and closed where possible. Doors and windows were not forced open. WiNDOWS: Timber framed single glaze sash and case units. The bathroom window incorporates leaded glass. EXTERNAL DOORS: The subjects are accessed from the communal vestibule through a timber panelied door with glass inserts.		may be taken by other means if the Surveyor deems it safe
the close. The hatch is in excess of 3 metres from the landing therefore in keeping with health and safety directives no roof void inspection is readily achievable. Rainwater fittings Visually inspected with the aid of binoculars where appropriate. At the front the guttering is of concealed wall head parapet type lined with lead or similar (not seen). The gutters at the rear are half round pvc design. Downpipes are a mixture of round cast iron and round pvc design. Downpipes are a mixture of round cast iron and round pvc sections. Main walls Visually inspected with the aid of binoculars where appropriate. Foundations and concealed parts were not exposed or inspected. Traditional solid sandstone wall construction having a pointed stone external finish. The front elevation incorporates decorative stone features. Windows, external doors and joinery Internal and external doors were opened and closed where keys were available. Random windows were opened and closed where bathroom window incorporates leaded glass. EXTERNAL DOORS: The subjects are accessed from the communal vestibule through a timber panelled door with glass inserts.		bay window projections and rear dormer window projections have pitched roofs clad with slates. The roof structure incorporates
appropriate.At the front the guttering is of concealed wall head parapet type lined with lead or similar (not seen). The gutters at the rear are half round pvc design. Downpipes are a mixture of round cast iron and round pvc sections.Main wallsVisually inspected with the aid of binoculars where 		the close. The hatch is in excess of 3 metres from the landing therefore in keeping with health and safety directives no roof void
appropriate. At the front the guttering is of concealed wall head parapet type lined with lead or similar (not seen). The gutters at the rear are half round pvc design. Downpipes are a mixture of round cast iron and round pvc sections. Main walls Visually inspected with the aid of binoculars where appropriate. Foundations and concealed parts were not exposed or inspected. Traditional solid sandstone wall construction having a pointed stone external finish. The front elevation incorporates decorative stone features. Windows, external doors and joinery Internal and external doors were opened and closed where keys were available. Random windows were not forced open. WiNDOWS: Timber framed single glaze sash and case units. The bathroom window incorporates leaded glass. EXTERNAL DOORS: The subjects are accessed from the communal vestibule through a timber panelled door with glass inserts.		
lined with lead or similar (not seen). The gutters at the rear are half round pvc design. Downpipes are a mixture of round cast iron and round pvc sections. Main walls Visually inspected with the aid of binoculars where appropriate. Foundations and concealed parts were not exposed or inspected. Traditional solid sandstone wall construction having a pointed stone external finish. The front elevation incorporates decorative stone features. Windows, external doors and joinery Internal and external doors were opened and closed where keys were available. Random windows were opened and closed where possible. Doors and windows were not forced open. WINDOWS: Timber framed single glaze sash and case units. The bathroom window incorporates leaded glass. EXTERNAL DOORS: The subjects are accessed from the communal vestibule through a timber panelled door with glass inserts.	Rainwater fittings	
Windows, external doors and joinery Internal and external doors were opened and closed where possible. Boors and windows were opened and closed where possible. Doors and windows were opened and closed where possible. Doors and windows were opened and closed where possible. Doors and windows were opened and closed where possible. Doors and windows were opened and closed where possible. EXTERNAL DOORS: Timber framed single glaze sash and case units. The bathroom window incorporates leaded glass. EXTERNAL DOORS: The subjects are accessed from the communal vestibule through a timber panelled door with glass inserts.		lined with lead or similar (not seen). The gutters at the rear are half round pvc design. Downpipes are a mixture of round cast iron and
inspected.Traditional solid sandstone wall construction having a pointed stone external finish. The front elevation incorporates decorative stone features.Windows, external doors and joineryInternal and external doors were opened and closed where keys were available.Random windows were opened and closed where possible. Doors and windows were not forced open.WINDOWS: Timber framed single glaze sash and case units. The bathroom window incorporates leaded glass.EXTERNAL DOORS: The subjects are accessed from the communal vestibule through a timber panelled door with glass inserts.	Main walls	
external finish. The front elevation incorporates decorative stone features. Windows, external doors and joinery Internal and external doors were opened and closed where keys were available. Random windows were opened and closed where possible. Doors and windows were not forced open. WINDOWS: Timber framed single glaze sash and case units. The bathroom window incorporates leaded glass. EXTERNAL DOORS: The subjects are accessed from the communal vestibule through a timber panelled door with glass inserts.		
keys were available.Random windows were opened and closed where possible.Doors and windows were not forced open.WINDOWS: Timber framed single glaze sash and case units. The bathroom window incorporates leaded glass.EXTERNAL DOORS: The subjects are accessed from the communal vestibule through a timber panelled door with glass inserts.		external finish. The front elevation incorporates decorative stone
keys were available.Random windows were opened and closed where possible.Doors and windows were not forced open.WINDOWS: Timber framed single glaze sash and case units. The bathroom window incorporates leaded glass.EXTERNAL DOORS: The subjects are accessed from the communal vestibule through a timber panelled door with glass inserts.		
Doors and windows were not forced open. WINDOWS: Timber framed single glaze sash and case units. The bathroom window incorporates leaded glass. EXTERNAL DOORS: The subjects are accessed from the communal vestibule through a timber panelled door with glass inserts.	Windows, external doors and joinery	-
WINDOWS: Timber framed single glaze sash and case units. The bathroom window incorporates leaded glass. EXTERNAL DOORS: The subjects are accessed from the communal vestibule through a timber panelled door with glass inserts.		Random windows were opened and closed where possible.
bathroom window incorporates leaded glass. EXTERNAL DOORS: The subjects are accessed from the communal vestibule through a timber panelled door with glass inserts.		Doors and windows were not forced open.
communal vestibule through a timber panelled door with glass inserts.		
JOINERY: External joinery is of timber.		communal vestibule through a timber panelled door with glass
		JOINERY: External joinery is of timber.

External decorations	Visually inspected.
	Painted timber finishes.
Conservatories / porches	None.
Communal areas	Circulation areas visually inspected.
	Traditional close having timber panelled front and rear doors with glass inserts with the main front entrance incorporating a door entry system. The close has concrete floors, stairs and landings. Ceilings and walls have a painted plaster finish. Daylighting is provided by timber framed single glazed windows.
	There is a communal entrance vestibule for flats 3/1 and 3/2 protected by timber panelled storm doors.

Garages and permanent outbuildings	Visually inspected.
	No garage or garage space. Restricted on street parking for permit holders or pay by meter.
	In the communal back court there are outbuildings. The ownership of which is uncertain. There is a two storey brick building with pitched roof clad with slates and a roughcast rendered brick single storey outbuilding.

Outside areas and boundaries	Visually inspected.
	At the front there is a basement well area with stone retaining wall surmounted by metal railings. There is also a communal back court surfaced with lawn, flower borders, stone chips and concrete slabs. Boundaries are defined by brick wall.

Ceilings Visually	v inspected from floor level.
	d plaster and plasterboard design with cornice coving to some apartments.

Internal walls	Visually inspected from floor level.
	Using a moisture meter, walls were randomly tested for dampness where considered appropriate.
	Plastered on the hard, strapped lath and plaster and timber stud lined with plasterboard. Some rooms have timber picture rail features.

Floors including sub floors	Surfaces of exposed floors were visually inspected. No carpets or floor coverings were lifted.
	Sub-floor areas were inspected only to the extent visible from a readily accessible and unfixed hatch by way of an inverted "head and shoulders" inspection at the access point.
	Physical access to the sub floor area may be taken if the Surveyor deems it is safe and reasonable to do so, and
ELAT 3/2, 75 CLOUSTON STREET.	

Floors including sub floors	subject to a minimum clearance of 1m between the underside of floor joists and the solum as determined from the access hatch.
	Traditional suspended timber joists supporting tongue and grooved boarding. Floor coverings include laminate, carpet and tiles. Some apartments have varnished floor board finish.

Internal joinery and kitchen fittings	Built-in cupboards were looked into but no stored items were moved.
	Kitchen units were visually inspected excluding appliances.
	Internal joinery is of timber. Interior doors are timber panelled and glass timber panelled units. The kitchen is accessed off the dining room comprises work surfaces and a range of floor and wall mounted units. The kitchen has a stainless steel sink unit and gas cooker.

Chimney breasts and fireplaces	Visually inspected.
	No testing of the flues or fittings was carried out.
	Timber/tiled fireplace features in the main apartments. The original fireplace in the dining room has been removed with a vent visible at skirting level.

Internal decorations	Visually inspected.
	Predominantly painted/papered ceiling and wall surfaces. Tile splashback to kitchen work surfaces. Wall tiled features in bathroom.

Cellars	Visually inspected where there was a safe and purpose-built access.
	At basement level in the close there are timber panelled doors to cellar storage space. These areas are locked/padlocked. Ownership and liabilities should be verified by legal advisors.

Electricity	Accessible parts of the wiring were visually inspected without removing fittings. No tests whatsoever were carried out to the system or appliances. Visual inspection does not assess any services to make sure they work properly and efficiently and meet modern standards. If any services are turned off, the surveyor will state that in the report and will not turn them on. Mains supply with the meter and switchgear in the hall.
-------------	---

Mains supply with the meter in the communal vestibule.	Accessible parts of the system were visually inspected without removing fittings. No tests whatsoever were carried out to the system or appliances. Visual inspection does not assess any services to make sure they work properly and efficiently and meet modern standards. If any services are turned off, the surveyor will state that in the report and will not turn them on. Mains supply with the meter in the communal vestibule.

Water, plumbing, bathroom fittings	Visual inspection of the accessible pipework, water tanks, cylinders and fittings without removing any insulation.
	No tests whatsoever were carried out to the system or appliances.
	Mains supply. The bathroom comprises a white low level wc, wash hand basin and panelled cast iron bath with electric Triton shower over.

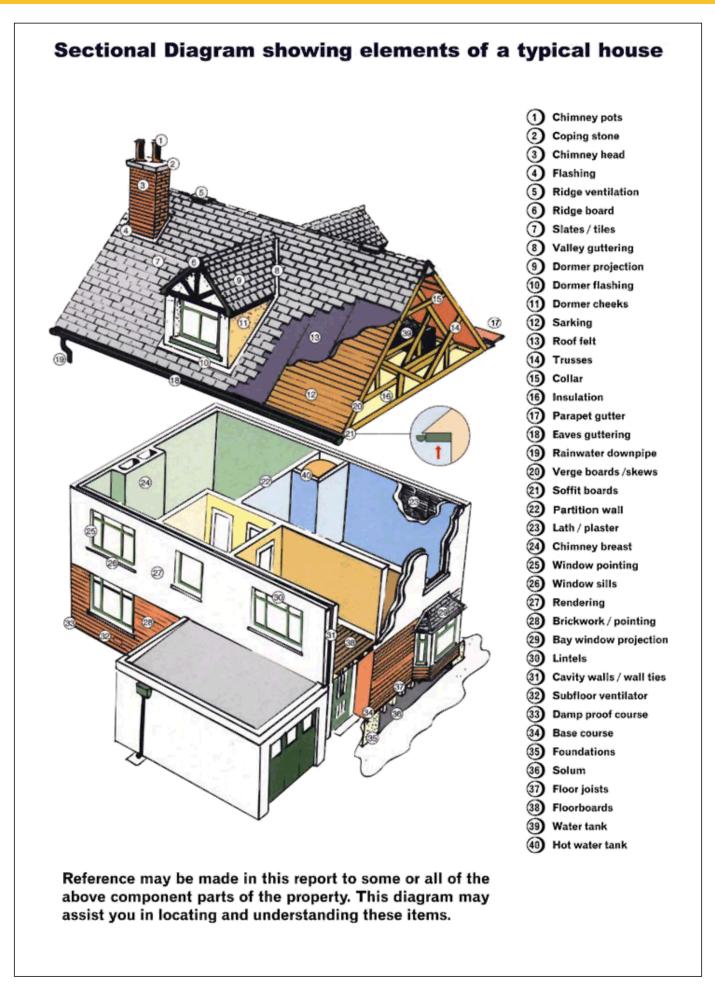
Heating and hot water	Accessible parts of the system were visually inspected apart from communal systems, which were not inspected.
	No tests whatsoever were carried out to the system or appliances.
	In the dining room there is a Scottish Gas central heating boiler which supplies steel panelled radiators and also provides domestic hot water.

Drainage	Drainage covers etc were not lifted.
	Neither drains nor drainage systems were tested.
	Assumed connected to the mains public sewerage system.

Fire, smoke and burglar alarms	Visually inspected.
	No tests whatsoever were carried out to the system or appliances.
	Smoke detector visible.
	Legislation by the Scottish Government, which took effect from February 2022, requires all residential properties to have a system of inter-linked smoke alarms and heat detectors. Carbon monoxide detectors are also required where appropriate. Purchasers should appraise themselves of the requirements of this legislation, and engage with appropriately accredited contractors to ensure compliance.

Any additional limits to inspection	For flats / mais anottas
Any additional limits to inspection	For flats / maisonettes
	Only the subject flat and internal communal areas giving access to the flat were inspected.
	If the roof space or under-building / basement is communal, reasonable and safe access is not always possible. If no inspection was possible, this will be stated. If no inspection was possible, the surveyor will assume that there are no defects that will have a material effect on the valuation.
	The building containing the flat, including any external communal areas, was visually inspected only to the extent that the surveyor is able to give an opinion on the general condition and standard of maintenance.
	Currently the property is unoccupied, unfurnished and floors partly covered. The presence of floor coverings restricted my internal inspection. The items have not been disturbed or moved.
	The presence of storage items in cupboards restricted my inspection. These items have not been disturbed or moved.
	Given the flat's position within the building there is no sub floor or roof void areas readily available for inspection. The hatch to the common roof void is in excess of 3 metres from the landing and in keeping with health and safety directive no roof inspection can be readily achievable.
	As the result of site constraints and the presence of surrounding buildings only a limited ground level inspection of the roof covering and pertinents is feasible.
	The cellar storage cupboards and outbuildings are locked and no readily available access is achievable.
	Parts of the property, which are covered, unexposed or inaccessible, cannot be guaranteed to be free from defect.
	I have not carried out an inspection for Japanese Knotweed and unless otherwise stated, for the purposes of the valuation I have assumed that there is no Japanese Knotweed or other invasive plants within the boundaries of the property or in neighbouring properties.
	The report does not include an asbestos inspection. However asbestos was widely used in the building industry until around 2000, when it became a banned substance. If the possibility of asbestos based products has been reported within the limitations of the inspection and you have concerns you should engage a qualified asbestos surveyor.
	Random testing for dampness was undertaken internally with the use of a moisture meter where accessible and considered appropriate.
	The inspection is not a fire or life safety risk assessment and should not be relied on as a risk assessment inspection. Further advice should be sought if a specific risk assessment of the property and building that it forms part of is required.
	Where repairs are required at height compliance with Health and Safety legislation often requires the use of scaffolding which can significantly impact on the cost of repair. Pricing repairs is out with the remit of this report but it would be prudent to consider costs

Any additional limits to inspection	For flats / maisonettes
	Only the subject flat and internal communal areas giving access to the flat were inspected.
	If the roof space or under-building / basement is communal, reasonable and safe access is not always possible. If no inspection was possible, this will be stated. If no inspection was possible, the surveyor will assume that there are no defects that will have a material effect on the valuation.
	The building containing the flat, including any external communal areas, was visually inspected only to the extent that the surveyor is able to give an opinion on the general condition and standard of maintenance.
	and budgeting before offering. The various trades can advise further.



2. Condition

This section identifies problems and tells you about the urgency of any repairs by using one of the following three categories:

Category 3	Category 2	Category 1
Urgent repairs or replacement are needed now. Failure to deal with them may cause problems to other parts of the property or cause a safety hazard. Estimates for repairs or replacement are needed now.	Repairs or replacement requiring future attention, but estimates are still advised.	No immediate action or repair is needed.

Structural movement	
Repair category	1
Notes	The property has been affected by previous movement but within the limitations of the inspection there was no evidence to suggest that this is ongoing.

Dampness, rot and infestation	
Repair category	1
Notes	No significant defects evident.

Chimney stacks	
Repair category	2
Notes	Affected by general ageing and weathering with some deterioration of the stonework, cement render and mortar pointing.

Roofing including roof space		
Repair category	2	
Notes	Affected by general ageing and weathering. Moss growth may retain unwanted moisture.	
	Concrete tiles are typically guaranteed for 30 years but have a reasonable life expectation around 50/60 years according to the BRE. Life expectancy will often depend on weathering and damage from the prevailing weather. A reputable roofing contractor can advise on life expectancy and repair/replacement costs.	
	Natural slates have an expected lifespan of up to 100 years or more depending on slate quality, source, thickness and cutting skill of the slate. Slates will deteriorate over time; nail fixings will corrode and loosen resulting in on-going maintenance requirements. Close quarter and disruptive inspections may reveal damage to roofing materials, especially where these are original. Regular common maintenance should be anticipated particularly after adverse weather	

Roofing including roof space	
Repair category	2
Notes	conditions.

Rainwater fittings	
Repair category	2
Notes	There is evidence of leaking rainwater goods. Cast iron sections are corroded to varying degrees.
	There are wallhead gutters which can be problematic and common maintenance should be undertaken regularly.

Main walls	
Repair category	2
Notes	Affected by general ageing and weathering with some deterioration of the stonework and mortar pointing particularly on the front elevation. Metal lintel supports are old and corroded.

Windows, external doors and joinery	
Repair category	2
Notes	Window units appear to have been overhauled in the past. Affected by general wear and tear. Single glazing will lead to heat loss.

External decorations	
Repair category	1
Notes	No significant defects evident.

Conservatories/porches	
Repair category	-
Notes	None.



Communal areas

Repair category FLAT 3/2, 75 CLOUSTON STREET, GLASGOW, G20 8QW 4th January 2024 GR240020/AEC

Communal areas	
Repair category	2
Notes	There is evidence of previous water ingress at the entrance doors in the basement corridor of the close corresponding to damp and defective plasterwork to lower wall areas. Stair treads are worn. Window units are showing signs of deterioration to timbers, pointing and glass work.

Garages and permanent outbuildings	
Repair category	1
Notes	No significant defects evident.

Outside areas and boundaries	
Repair category	2
Notes	There is a partially collapsed brick garden wall to the shared back court. Garden and retaining walls are weathered with vegetation evident. There are supports to the front steps to the close entrance where a stair tread is chipped.

Ceilings	
Repair category	2
Notes	There are some uneven cracked and damaged surfaces. The textured finishes may contain asbestos based material. See information on Asbestos in the Limitations of Inspection section above.

Internal walls	
Repair category	2
Notes	There are areas of uneven cracked and damaged surfaces. The textured finishes may contain asbestos based material. See information on Asbestos in the Limitations of Inspection section above.

Floors including sub-floors	
Repair category	1
Notes	Floor slopes are noted consistent with the historic movement and typical for tenement flats.
	It is not unusual to discover areas of past water spillage when floor coverings are removed in kitchen and bathroom compartments, revealing the need for further repair and maintenance work.

Internal joinery and kitchen fittings	
Repair category	1
Notes	Affected by wear and tear. There are some ill fitting interior doors.

Chimney breasts and fireplaces	
Repair category	1
Notes	No significant defects evident. If disused fireplaces are to be reopened further advice should be sought to ensure that the chimney flue is intact and suitable for use.

Internal decorations	
Repair category	1
Notes	Plain. Redecoration to suit personal taste is envisaged.

Cellars	
Repair category	-
Notes	No access achievable.

Electricity	
Repair category	2
Notes	Aspects of the electrics may not comply with current regulations having skirting mounted sockets and sockets and switch covers of mixed age and type. It is recommended that all electrical installations be checked every five years or on change of ownership to keep up to date with frequent changes in Safety Regulations. Further advice will be available from a qualified NICEIC/ SELECT registered Contractor. It should be appreciated that only recently constructed or rewired properties will have installations which fully comply with IET regulations.

Gas	
Repair category	1
Notes No significant defects noted. Trade bodies governing gas installations currently advise that gas appliances	

Gas	
Repair category	1
Notes	should be tested prior to change in occupancy and thereafter at least once a year by a Gas Safe registered contractor. It is assumed that gas appliances comply with relevant regulations.

F Water, plumbing and bathroom fittings	
Repair category	1
Notes	The bathroom fittings are of an older design. Seals around bath/shower areas are frequently troublesome. Failure to seals can result in dampness/decay to concealed areas.

Heating and hot water		
Repair category	2	
Notes	The boiler flue is through the front elevation. It is assumed appropriate local authority and other consents are in place.	
	It is assumed that the heating and hot water systems have been properly service and maintained on a regular basis and installed in accordance with the relevant regulations.	
	Boilers and central heating systems should be tested and serviced by a Gas Safe registered contractor to ensure their safe and efficient operation.	
	Informed opinion suggests that boilers have a life expectancy between 10 and 20 years depending on the quality of the boiler and whether or not regular maintenance has been carried out. Future repair or replacement should be anticipated.	

Drainage	
Repair category	1
Notes No evidence of significant defects.	

Set out below is a summary of the condition of the property which is provided for reference only. You should refer to the previous comments for detailed information.

Structural movement	1
Dampness, rot and infestation	1
Chimney stacks	2
Roofing including roof space	2
Rainwater fittings	2
Main walls	2
Windows, external doors and joinery	2
External decorations	1
Conservatories/porches	-
Communal areas	2
Garages and permanent outbuildings	1
Outside areas and boundaries	2
Ceilings	2
Internal walls	2
Floors including sub-floors	1
Internal joinery and kitchen fittings	1
Chimney breasts and fireplaces	1
Internal decorations	1
Cellars	-
Electricity	2
Gas	1
Water, plumbing and bathroom fittings	1
Heating and hot water	2
Drainage	1

Category 3

Urgent repairs or replacement are needed now. Failure to deal with them may cause problems to other parts of the property or cause a safety hazard. Estimates for repairs or replacement are needed now.

Category 2

Repairs or replacement requiring future attention, but estimates are still advised.

Category 1

No immediate action or repair is needed.

Remember

The cost of repairs may influence the amount someone is prepared to pay for the property. We recommend that relevant estimates and reports are obtained in your own name.

Warning

If left unattended, even for a relatively short period, Category 2 repairs can rapidly develop into more serious Category 3 repairs. The existence of Category 2 or Category 3 repairs may have an adverse effect on marketability, value and the sale price ultimately achieved for the property. This is particularly true during slow market conditions where the effect can be considerable.

3. Accessibility information

Guidance notes on accessibility information

Three steps or fewer to a main entrance door of the property:

In flatted developments the 'main entrance' would be the flat's own entrance door, not the external door to the communal stair. The 'three steps or fewer' are counted from external ground level to the flat's entrance door. Where a lift is present, the count is based on the number of steps climbed when using the lift.

Unrestricted parking within 25 metres:

For this purpose, 'Unrestricted parking' includes parking available by means of a parking permit. Restricted parking includes parking that is subject to parking restrictions, as indicated by the presence of solid yellow, red or white lines at the edge of the road or by a parking control sign, parking meters or other coin-operated machines.

1. Which floor(s) is the living accommodation on?	Third floor
2. Are there three steps or fewer to a main entrance door of the property?	Yes No X
3. Is there a lift to the main entrance door of the property?	Yes No X
4. Are all door openings greater than 750mm?	Yes No X
5. Is there a toilet on the same level as the living room and kitchen?	Yes X No
6. Is there a toilet on the same level as a bedroom?	Yes X No
7. Are all rooms on the same level with no internal steps or stairs?	Yes X No
8. Is there unrestricted parking within 25 metres of an entrance door to the building?	Yes X No

4. Valuation and conveyancer issues

This section highlights information that should be checked with a solicitor or licensed conveyancer. It also gives an opinion of market value and an estimated reinstatement cost for insurance purposes.

Matters for a solicitor or licensed conveyancer

It is assumed that a factor is appointed to the building and that maintenance and repairing liabilities are in order. Enquiries should be made to ascertain whether any common repairs are planned, proposed or contemplated which may affect the subjects. The flat may have a common building reinstatement policy administered by the factor.

The subjects form part of a tenement and it has been assumed that maintenance/repair costs of the common parts of the building will be shared on an equitable basis with adjoining proprietors. It is therefore assumed that the cost of common repairs detailed within the report will be apportioned accordingly although exact liability should be confirmed.

It is understood there are factoring arrangements in place in respect of the maintenance and upkeep of communal areas. This should be verified by the completing conveyancer.

It would appear that the subject flat has been formed by the sub division/alteration of a larger flat into two self contained units with a shared communal vestibule. The date of this is unknown. It may be historic. It is assumed any necessary local authority and other consents have been obtained and that the appropriate documentation including building warrants and completion certificates issued. If any works did not require consent then it is assumed they meet the standards required by the building regulations or are exempt.

The property is in a category C Listed Building and conservation area and as such the cost of repair or reinstatement works are likely to be higher than normal. Any works considered necessary will require to be carried out in consultation with the Local Authority Planning Department and Historic Environment Scotland.

The ownership of the outbuildings and cellar stores should be checked and verified by legal advisors.

The flue to the central heating boiler vents externally to the front elevation. Given the listed nature of the building and its position within a conservation area it is assumed all necessary local authority and other consents have been obtained.

The property is located in a former mine working area. It is assumed that a coal authority report will reveal no significant issues that materially affect my opinion of value.

A stretch of the River Kelvin is close by. We are not aware of any significant flooding issues in recent times. Purchasers should satisfy themselves in this regard.

The status of the shared vehicular service lane should be checked and verified by legal advisors.

Estimated reinstatement cost for insurance purposes

£440,000 (Four Hundred and Forty Thousand Pounds)

It should be noted this sum is an estimate calculated by using a rate per square metre based on information provided by Building Cost Information Service (BCIS).

For Listed buildings and historic properties within Conservation Areas you should seek further specialist insurance advice.

Valuation and market comments

£240,000 (Two Hundred and Forty Thousand Pounds).

My valuation reflects current market conditions.

	Security Print Code [494983 = 5594] Electronically signed
--	---

Report author	Alan E Cunningham
---------------	-------------------

Company name	DM Hall LLP

Address	3 Centura Court, Nasmyth Place, Hillington, Glasgow, G52 4PR
---------	--

Date of report	9th January 2024

Mortgage Valuation Report

Mortgage Valuation Report

Construction							
Walls	Brick	X Stone	Concrete	Timber frame	Other	r (specify in Ger	eral Remarks)
Roof	X Tile	Slate	Asphalt Artificial slat	Felt	Other	r (specify in Ger	eral Remarks)
Special Risks							
Has the property	suffered struct	ural moveme	ent?			X Yes	No
If Yes, is this rece	nt or progress	ive?				Yes	X No
Is there evidence, immediate vicinity		ison to antici	pate subsidence,	heave, landslip c	or flood in the	e Yes	X No
If Yes to any of th	e above, provi	de details in	General Remarks	i.			
Service Connec	ction						
Based on visual ir of the supply in G			ces appear to be r	on-mains, please	e comment c	on the type a	nd location
Drainage	X Mains	Private	None	Water	X Mains	Private	None
Electricity	X Mains	Private	None	Gas	X Mains	Private	None
Central Heating	X Yes	Partial	None				
Brief description of Gas fired boiler		ing:					
Site							
Apparent legal iss	ues to be verif	ied by the co	onvevancer. Pleas	e provide a brief	description i	in General R	emarks.
Rights of way	X Shared drive	-		menities on separate		red service conr	
Agricultural land in	cluded with prope	rty	Ill-defined bounda	ries	Othe	er (specify in Ge	neral Remarks)
Location							
Residential suburb	X Resi	dential within to	own / city 🗌 Mixec	l residential / commer	cial 🗌 Mair	nly commercial	
Commuter village	Rem	ote village	Solate	ed rural property	Othe	er (specify in Ge	neral Remarks)
Planning Issues	s						
Has the property I	been extended	I / converted	/ altered? X Y	es 🗌 No			
If Yes provide det	ails in General	Remarks.					
Roads							
X Made up road	Unmade road	Partly	completed new road	Pedestrian a	ccess only	Adopted	Unadopted

General Remarks

Overall the subjects were found to be in a fair condition having regard to its age, type and construction with no obvious significant defects evident that would adversely affect security or value.

The subject flat would benefit from some upgrading, maintenance repairs and redecoration works to suit personal taste.

Common maintenance repairs are needed to the external building fabric, close and boundaries, typical for a tenement of this age and character. Evidence of previous movement was observed. Within the limitations of our inspection no obvious significant recent movement is apparent.

It is assumed that a factor is appointed to the building and that maintenance and repairing liabilities are in order. Enquiries should be made to ascertain whether any common repairs are planned, proposed or contemplated which may affect the subjects. The flat may have a common building reinstatement policy administered by the factor.

It would appear that the subject flat has been formed by the sub division/alteration of a larger flat into two self contained units with a shared communal vestibule. The date of this is unknown. It may be historic. It is assumed any necessary local authority and other consents have been obtained and that the appropriate documentation including building warrants and completion certificates issued. If any works did not require consent then it is assumed they meet the standards required by the building regulations or are exempt.

The property is in a category C Listed Building and conservation area and as such the cost of remedial or reinstatement works are likely to be higher than normal. Any works considered necessary will require to be carried out in consultation with the Local Authority Planning Department and Historic Environment Scotland.

The ownership of the outbuildings and cellar stores should be checked and verified by legal advisors.

The flue to the central heating boiler vents externally to the front elevation. Given the listed nature of the building and its position in a conservation area it is assumed all necessary local authority and other consents have been obtained.

At the time of inspection the subjects were unoccupied, unfurnished and floors partly covered. Access is by a traditional close.

Essential Repairs

None.			
Estimated cost of essential repairs £	Retention recommended? Yes	X No	Amount £

Mortgage Valuation Report

Comment on Mortgageability

We confirm the subjects for individual lenders criteria.	orm suitable security for mortgage purposes at the stated level of value ar	nd subject to
Valuations		
Market value in present cor Market value on completion Insurance reinstatement va (to include the cost of total Is a reinspection necessary	n of essential repairs lue rebuilding, site clearance, professional fees, ancillary charges plus VAT)	£ 240,000 £ £ 440,000 Yes X No
month Short Assured Tena	ge of monthly rental income for the property assuming a letting on a 6 ncy basis? where there is a steady demand for rented accommodation of this type?	£ YesNo
Declaration		
Signed Survevor's name	Security Print Code [494983 = 5594] Electronically signed by:- Alan E Cunningham	

	Electronically signed by:-
Surveyor's name	Alan E Cunningham
Professional qualifications	BSc MRICS
Company name	DM Hall LLP
Address	3 Centura Court, Nasmyth Place, Hillington, Glasgow, G52 4PR
Telephone	0141 887 7700
Fax	
Report date	9th January 2024

PROPERTY QUESTIONNAIRE





Property address FLAT 3/2, 75 CLOUSTON STREET, GLASGOW, G20 8QW G20 8QW	
---	--

Seller(s)	Neil Hunt
-----------	-----------

Completion date of property questionnaire	5/1/2024
---	----------

Note for sellers

- Please complete this form carefully. It is important that your answers are correct.
- The information in your answers will help ensure that the sale of your house goes smoothly. Please answer each question with as much detailed information as you can.
- If anything changes after you fill in this questionnaire but before the date of entry for the sale of your house, tell your solicitor or estate agent immediately.

Information to be given to prospective buyer(s)

1.	Length of ownership
	How long have you owned the property? 14 years
2.	Council tax
	Which Council Tax band is your property in? (Please circle) A B C D E F G H
3.	Parking
	What are the arrangements for parking at your property?
	(Please tick all that apply)
	• Garage
	Allocated parking space
	• Driveway
	Shared parking
	• On street
	• Resident permit
	Metered parking
	Other (please specify):
4.	Conservation area
	Is your property in a designated Conservation Area (i.e. an area of special architectural or historical interest, the character or appearance of which it is desirable to preserve or enhance)?

5.	Listed buildings			
	Is your property a Listed Building, or contained within one (i.e. a building recognised and approved as being of special architectural or historical interest)?	Yes / No		
6.	Alterations/additions/extensions			
a.	 (i) During your time in the property, have you carried out any structural alterations, additions or extensions (for example, provision of an extra bath/shower room, toilet, or bedroom)? <u>If you have answered yes</u>, please describe below the changes which you have made: 	¥es / No		
	 (ii) Did you obtain planning permission, building warrant, completion certificate and other consents for this work? <u>If you have answered yes</u>, the relevant documents will be needed by the purchaser and you should give them to your solicitor as soon as possible for 	Yes / No		
	checking. If you do not have the documents yourself, please note below who has these documents and your solicitor or estate agent will arrange to obtain them:			
b.	Have you had replacement windows, doors, patio doors or double glazing installed in your property?	Yes / No		
	If you have answered yes, please answer the three questions below:			
	(i) Were the replacements the same shape and type as the ones you replaced?	Yes / No		
	(ii) Did this work involve any changes to the window or door openings?	Yes / No		
	(iii) Please describe the changes made to the windows, doors or patio doors (with approximate dates when the work was completed):			
	Sash windows renovated (not replaced) July 2017			
	Please give any guarantees which you received for this work to your solicitor or e	state agent.		

7.	Central heating	
a.	Is there a central heating system in your property? (Note: a partial central heating system is one which does not heat all the main rooms of the property - the main living room, the bedroom(s), the hall and the bathroom).	Yes / No / Partial
	If you have answered yes / partial - what kind of central heating is there? (Examples: gas-fired, solid fuel, electric storage heating, gas warm air).	
	Gas	
	If you have answered yes, please answer the three questions below:	
b.	When was your central heating system or partial central heating system installed?	Boiler replaced 2009, pipework etc predates ownership
c.	Do you have a maintenance contract for the central heating system?	Yes / No
	If you have answered yes, please give details of the company with which you have a maintenance contract:	
	British Gas	
d.	When was your maintenance agreement last renewed? (Please provide the month and year).	June 2023
8.	Energy Performance Certificate	
	Does your property have an Energy Performance Certificate which is less than 10 years old?	Yes / No
9.	Issues that may have affected your property	
a.	Has there been any storm, flood, fire or other structural damage to your property while you have owned it?	¥es / No
	If you have answered yes, is the damage the subject of any outstanding insurance claim?	Yes / No
b.	Are you aware of the existence of asbestos in your property?	Yes / No
	If you have answered yes, please give details:	

0.	Services			
l.	Please tick which services are supplier:	connected to	your property and give details	of the
	Services	Connected	Supplier	
	Gas / liquid petroleum gas	\checkmark	Scottish Gas	
	Water mains / private water supply	✓	Glasgow City Council	
	Electricity	✓	Scottish Power	
	Mains drainage	✓	Glasgow City Council	
	Telephone	~	ВТ	
	Cable TV / satellite			
	Broadband	\checkmark	вт	
)_	Is there a septic tank system at y If you have answered yes, please		questions below:	Yes / No
•	(i) Do you have appropriate consents for the discharge from your septic tank?			Yes / No / Don't know
I. (ii) Do you have a maintenance contract for your septic ta			septic tank?	Yes / No
	If you have answered yes, please give details of the company with which you have a maintenance contract:			

11.	Responsibilities for Shared or Common Areas	
a.	Are you aware of any responsibility to contribute to the cost of anything used jointly, such as the repair of a shared drive, private road, boundary, or garden area?	Yes / No / Don't Know
	If you have answered yes, please give details:	
	Owners' fund for upkeep of shared garden (£200 pa)	
b.	Is there a responsibility to contribute to repair and maintenance of the roof, common stairwell or other common areas?	Yes / No / Not applicable
	If you have answered yes, please give details:	
	Common maintenance charges for building, roof, stairwell etc managed by factor. Flat share of total: 6.93%	
C.	Has there been any major repair or replacement of any part of the roof during the time you have owned the property?	Yes / No
d.	Do you have the right to walk over any of your neighbours' property - for example to put out your rubbish bin or to maintain your boundaries?	Yes / No
	If you have answered yes, please give details:	
e.	As far as you are aware, do any of your neighbours have the right to walk over your property, for example to put out their rubbish bin or to maintain their boundaries?	Yes / No
	If you have answered yes, please give details:	
f.	As far as you are aware, is there a public right of way across any part of your property? (public right of way is a way over which the public has a right to pass, whether or not the land is privately-owned.)	Yes / No
	If you have answered yes, please give details:	
12.	Charges associated with your property	
a.	Is there a factor or property manager for your property?	Yes / No
	If you have answered yes, please provide the name and address, and give details of any deposit held and approximate charges:	
	Queens Cross Factoring Address: 45 Firhill Road, Glasgow G20 7BE Deposit float: £250 Average bill for common charges: ~£170 per quarter	

b.	Is there a common buildings insurance policy?	Yes / No / Don't Know		
	If you have answered yes, is the cost of the insurance included in your monthly/annual factor's charges?	Yes / No / Don't Know		
C.	Please give details of any other charges you have to pay on a regular basis for the upkeep of common areas or repair works, for example to a residents' association, or maintenance or stair fund.			
13.	Specialist works			
a.	As far as you are aware, has treatment of dry rot, wet rot, damp or any other specialist work ever been carried out to your property?	¥es / No		
	If you have answered yes, please say what the repairs were for, whether you carried out the repairs (and when) or if they were done before you bought the property:			
b.	As far as you are aware, has any preventative work for dry rot, wet rot, or damp ever been carried out to your property?	Yes / No		
	If you have answered yes, please give details:			
C.	If you have answered yes to 13(a) or (b), do you have any guarantees relating to this work?	Yes / No		
	If you have answered yes, these guarantees will be needed by the purchaser and should be given to your solicitor as soon as possible for checking. If you do not have them yourself <u>please write below who has these documents</u> and your solicitor or estate agent will arrange for them to be obtained. You will also need to provide a description of the work carried out. This may be shown in the original estimate.			
	Guarantees are held by:			

14.	Guarantees							
a.	Are there any guarantees or warranties for any of the following:							
(i)	Electrical work	No	¥es	Don't know	With title deeds	Lost	Cannot Answor*	
(ii)	Roofing	No	¥es	Don't know	With title deeds	Lost	Cannot Answor*	
(iii)	Central heating	No	¥es	Don't know	With title deeds	Lost	Cannot Answor*	
(iv)	NHBC	No	¥es	Don't know	With title deeds	Lost	Cannot Answor*	
(v)	Damp course	No	¥es	Don't know	With title deeds	Lost	Cannot Answor*	
(vi)	Any other work or installations? (for example, cavity wall insulation, underpinning, indemnity policy)	No	¥əs	Don't know	With title deeds	Lost	Cannot Answor*	
b.	If you have answered 'yes' or 'with title deeds', please give details of the work or installations to which the guarantee(s) relate(s):							
C.	Are there any outstanding claims under any of the guarantees listed above? If you have answered yes, please give details:						Yes / No	
15.	Boundaries							
	So far as you are aware, has any boundary of your property been moved in the last 10 years?						/ No / t know	
	If you have answered yes, please give details:							

16.	Notices that affect your property				
	In the past 3 years have you ever received a notice:				
a.	advising that the owner of a neighbouring property has made a planning application?	¥es / No / Don't know			
b.	that affects your property in some other way?	¥es / No / Don't know			
c.	that requires you to do any maintenance, repairs or improvements to your property?	Yes / No / Don't know			
	If you have answered yes to any of a-c above, please give the notices to your solicitor or estate agent, including any notices which arrive at any time before the date of entry of the purchaser of your property.				

Declaration by the seller(s)/or other authorised body or person(s)

I/We confirm that the information in this form is true and correct to the best of my/our knowledge and belief.

Signature(s):

Date:



ABERDEEN aberdeen_residential@ dmhall.co.uk 01224 594172

AYR ayr@dmhall.co.uk 01292 286974

DUMFRIES dumfries@dmhall.co.uk 01387 254318

DUNDEE dundee@dmhall.co.uk 01382 873100

DUNFERMLINE dunfermline@dmhall.co.uk 01383 621262

EDINBURGH edinburghresidential@ dmhall.co.uk 0131 624 6600

ELGIN elgin@dmhall.co.uk 01343 548501

FALKIRK falkirk@dmhall.co.uk 01324 628321

GALASHIELS galashiels@dmhall.co.uk 01896 752009 GLASGOW (Residential) glasgowresidential@ dmhall.co.uk 0141 636 4141

HAMILTON hamilton@dmhall.co.uk 01698 284939

INVERNESS inverness@dmhall.co.uk 01463 241077

INVERURIE inverurie@dmhall.co.uk 01467 624393

IRVINE irvine@dmhall.co.uk 01294 311070

KIRKCALDY kirkcaldy@dmhall.co.uk 01592 598200

LIVINGSTON livingston@dmhall.co.uk 01506 490404 OBAN oban-admin@dmhall. co.uk 01631 564225

PAISLEY Enquiries are now dealt with at our Glasgow Hub.

PERTH perth@dmhall.co.uk 01738 562100

PETERHEAD peterhead@dmhall.co.uk 01779 470220

ST ANDREWS standrews@dmhall.co.uk 01334 844826

STIRLING stirling@dmhall.co.uk 01786 475785

