

# Pickford Green Lane

A superb four bedroom detached executive new home with timber car port, built to the highest specification, featuring four generous bedrooms, integrated NEFF appliances, and oak veneer doors.

Location – This development lies midway between Meriden & Eastern Green in a rural location surrounded by open fields and is ideally placed for access to Solihull, Coventry and Birmingham with fast routes to the N.E.C., midlands motorway network, Birmingham International Airport and Railway Station.

Ground Floor - Entry through a composite front door into the bright hallway, with doors to the living room, kitchen, study, utility and downstairs WC, as well as a glass and oak staircase rising to the first floor. The lounge is bright and spacious with views to the front and a bi-fold door leading to the garden. The property benefits from oak veneer doors throughout. The deluxe kitchen / family room features an integrated NEFF slide & hide Bothaplots, also if nature, under floor the ating seff throughout the property powered by a heat base and eye-level units with quartz work surfaces over. The pump, aBoth splots valso have is their a winus acignt cleff fridge & freezes units as well as a one and a balf bown sink with drainer and mixer tap. This large open plan area boasts a bispace beyond. First Floor - The stairs rising to the first-floor lead to the hallway with doors to the 4 spacious bedrooms and family bathroom. The master suite has a walk in dressing room and ensuite shower room.

Outside – The property benefits from a block paved driveway with space for off-road parking and a large timber framed car port. The front and rear gardens are lawned, with the rear garden providing an excellent space for relaxing.





















## Dimensions

**Ground Floor** 

Bedroom 4

Hallway

4.11 x 3.20 Bathroom

Lounge

6.18 x 4.60

Kitchen/Dining Room

6.76 x 4.05

Study

3.30 x 1.96

**Utility Room** 

W/C

First Floor

Bedroom 1

4.60 x 3.27

**Dressing Room** 

En Suite

Bedroom 2


3.47 x 2.77

Bedroom 3

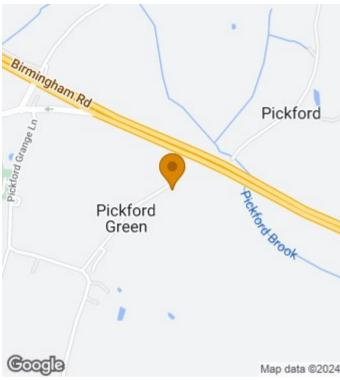
3.47 x 2.75

**6** shortland-horne.co.uk

### Floor Plan



## **Location Map**





#### TOTAL FLOOR AREA: 1753 sq.ft. (162.8 sq.m.) approx.

Whilst every attempt has been made to ensure the accuracy of the floorpian contained here, measurements of doors, windows, rooms and any other items are approximate and no responsibility is taken for any error, omission or mis-statement. This plan is for illustrative purposes only and should be used as such by any prospective purchaser. The services, systems and appliances shown have not been tested and no guarantee as to their operability or efficiency can be given.

Made with Metroph & (2020)

### **EPC**





#### Disclaimer

**Services** All main services are understood to be available. Prospective purchasers are however recommended to verify connection with the appropriate suppliers.

Fixtures and Fittings Excluded unless referred to in the sale particulars. Photographs are for illustrative layout purposes only and items shown are not included unless specifically mentioned in contract documentation. Please note: wide angle lens photography may be used, in certain instances, sometimes resulting in slight distortion.

Viewing Strictly by arrangement through Shortland Horne

**Measurements** Room measurements and floor plans are for guidance purposes only and are approximate.

Purchase Procedure It is essential to contact our offices before applying for a mortgage or arranging for a survey on this or any other Shortland Home property to confirm current availability.

**Money Laundering** We have in place procedures and controls, which are designed to forestall and prevent Money Laundering. If we suspect that a supplier, customer/client, or

employee is committing a Money Laundering offence as defined by the Proceeds of Crime Act 2002, we will in accordance with our legal responsibilities disclose the suspicion to the National Criminal Intelligence Service. Intending purchasers will be asked to produce identification documentation at a later stage and we would ask for your co-operation in order that there will be no delay in agreeing the sale.

Appliances We would ask that you note that the property may contain appliances that would warrant checking for satisfactory working condition and you may wish to arrange this at your own expense prior to lead commitment.

Referrals If Shortland Home have introduced you to a Solicitor, Mortgage Advisor or Surveyor with whom we have a business relationship we are required by the Code of Conduct published by the NAEA properlymark to notify you that we will receive a referral fee. The fee for these services will vary depending on the transaction and intermediary may make to attract business.

Shortland Horne's Mortgage Advisor is Midland Financial Planning Limitled, a partner practices of St. James's Place. For referring business to Midland Financial Planning Limitled Shortland Horne will receive up to 50% of any commissions earned. You do not have to use the service of any of our providers and can choose to source the service from someone else. Any advice that is provided will be independent.

#### **)** 02476 222 123









