# Leonardgray.co.uk











## 9 Waveney Drive, Chelmsford, CM1 7PX

£485,000

\*\*\* NO ONWARD CHAIN - NEEDS MODERNISATION - GENEROUS PLOT OFFERING POTENTIAL TO EXTEND TO SIDE AND REAR ELEVATIONS (STPP) - EXCELLENT SCHOOLS IN CLOSE PROXIMITY \*\*\* A THREE BEDROOM detached family home situated in a very popular residential area offering easy access to the city centre and A12. Ground floor: GOOD SIZE HALL, CLOAKROOM, SPACIOUS SITTING ROOM, KITCHEN/DINER (needs updating). First floor: THREE GOOD SIZE BEDROOMS AND REFITTED BATHROOM WITH WHITE SUITE. The property has gas radiator heating (new boiler installed 2023), upvc double glazing, driveway parking and detached garage.




#### LOCALITY INFORMATION

There are ample amenities and facilities in the Springfield area which include, doctors surgeries, dentists, excellent schools, a variety of shops and Springfield medical centre. There is easy access to the A12 and regular bus services in to Chelmsford city centre with the mainline railway station to London Liverpool Street as well as an excellent range of shopping and recreational facilities including the popular Bond Street Quarter and John Lewis store.

#### **ACCOMMODATION COMPRISES**

Frosted leaded light part double glazed upvc entrance door to hall.

#### **GOOD SIZE HALL**



Radiator, full length frosted leaded light upvc double glazed windows.

## CLOAKROOM



Wash hand basin, low level wc, radiator, frosted leaded light upvc double glazed window.

#### SPACIOUS SITTING ROOM 18'0" x 12'7" (5.49 x 3.86)



Two radiators, tiled fireplace with gas fire, leaded light upvc double glazed window to front, double glazed patio doors to rear garden.

## **FURTHER VIEW**





## KITCHEN/DINER



DINING AREA 10'3" x 9'11" (3.14 x 3.03)



Radiator, leaded light upvc double glazed window, open aspect to kitchen.

## KITCHEN AREA (needs updating)



Believed to be the original kitchen. Wall mounted Worcester gas boiler installed in 2023, leaded light upvc double glazed window to rear, deep under stair storage cupboard, leaded light upvc double glazed door to rear garden.

## LANDING



Radiator, double airing cupboard, leaded light upvc double glazed window to rear.



## BEDROOM ONE 12'9" x 10'9" (3.91 x 3.29)



Radiator, built in double wardrobe, leaded light upvc double glazed window.

BEDROOM TWO 11'8" x 10'0" (3.57 x 3.07)



Radiator, built in double wardrobe, access to roof space, dual aspect leaded light upvc double glazed windows.

## BEDROOM THREE 9'9" x 6'11" (2.98 x 2.11)



Radiator, leaded light upvc double glazed window.

#### REFITTED FAMILY BATHROOM



Refitted around 5/6 years ago. White suite comprising panelled bath, low level wc with concealed cistern, vanity wash hand basin, chrome heated towel rail, fully tiled walls, frosted leaded light double glazed window.

#### **OUTSIDE**

The front garden is laid to lawn with an open design and various shrubs. There is side gate access leading through to the rear garden.

#### DRIVEWAY AND DETACHED GARAGE

Up and over door, power and light connected, upvc part double glazed door to rear garden.



#### GENEROUS SIZE REAR GARDEN



Mainly laid to lawn with a crazy paving patio to the rear elevation, flower and shrub borders and fenced and hedgerow boundaries. There is a useful storage area to one side of the house.

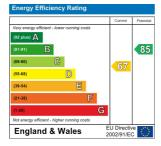
#### **REAR ELEVATION**




A neighbouring property demonstrates a rear full height and width extension is highly likely to be possible STPP.









DISCLAIMER: You may download, store and use the material for your own personal use and research. You may not republish, retransmit, redistribute or otherwise make the material available to any party or make the same available on any website, online service or bulletin board of your own or of any other party or make the same available in hard copy or in any other media without the website owner's express prior written consent. At Leonard Gray, we aim to ensure our sales particulars are accurate and reliable. However, they do not constitute any offer or contract, nor are they be taken as statements or representations of fact. No tests have been carried out by us in respect of services, systems or appliances contained in the specification. No guarantee as to their operating ability or efficiency is given. All measurements are a guide only and, therefore, are not necessarily precise. Fixtures and fittings, apart from those mentioned in the particulars, are to be agreed with the seller. Some particulars, please note, may also be awaiting the seller's approval. If clarification or further information is required, please contact us.



72-74 Duke Street, Chelmsford, Essex, CM1 1JY **T** 01245 266765

 $\textbf{E} \ \text{estateagents} \\ \textcircled{leonardgray.co.uk}$ 

leonardgray.co.uk