### WILLIAMS AND DONOVAN


**EXCELLENCE IN ESTATE AGENCY** 

# Lowlands Road, Hullbridge, SS5 6EB









£525,000

Situated on the popular High Elms Park Development is this immaculate four bedroom link detached family home with large kitchen/breakfast room, garage and car port providing off street parking for two vehicles.

Council Tax Band: E. EPC Rating: B. Viewing recommended. Our Ref: 19727.



#### Accommodation comprises:

Entrance under STORM PORCH via composite entrance door to entrance hall.

#### **ENTRANCE HALL**

Stairs to first floor accommodation with under stairs storage cupboard. Radiator. Amtico flooring. Plastered ceiling. Doors to lounge, kitchen/breakfast room and wc.



LOUNGE 15' 7" x 11' (4.75m x 3.35m) uPVC double glazed bay window to front aspect. Two radiators. Plastered ceiling.



## KITCHEN/BREAKFAST ROOM 19' 8" x 12' 9" (5.99m x 3.89m)

uPVC double glazed window to rear and side aspects. uPVC double glazed French doors providing access to rear garden. A range of base and eye level units incorporating roll edge work surface with inset sink drainer unit. Integrated dishwasher. Electric double oven. Five ring gas hob with extractor fan. Integrated fridge freezer. Cupboard housing washing machine and tumble dryer. Continuation of Amtico flooring. Plastered ceiling. Cupboard housing Ideal combination boiler which is two years old.





#### **GROUND FLOOR WC**

A two piece suite comprising pedestal wash hand basin and close coupled wc. Radiator.

#### FIRST FLOOR LANDING

Radiator. Plastered ceiling.


#### BEDROOM ONE 14' 2" x 13' 10" (4.32m x 4.22m)

uPVC double glazed window to front aspect. Built in wardrobes. Radiators. Plastered ceiling. Door to en suite.




#### **EN SUITE**

Obscure uPVC double glazed window to front aspect. A three piece suite comprising shower unit with tiled surround, pedestal wash hand basin and close coupled wc. Towel rail. Part tiled walls.



### BEDROOM TWO 18' 1" x 10' 11" (5.51m x 3.33m)

uPVC double glazed window to front and rear aspects. Access to loft. Two radiators. Plastered ceiling.



BEDROOM THREE 10' 6" x 10' 2" (3.2m x 3.1m)

uPVC double glazed window to rear aspect. Radiator. Plastered ceiling.



BEDROOM FOUR 10' 7" x 8' 7" (3.23m x 2.62m)

uPVC double glazed window to rear aspect. Radiator. Plastered ceiling.



#### **BATHROOM**

uPVC double glazed window to side aspect. A three piece suite comprising panelled bath with shower over, pedestal wash hand basin and close coupled wc. Part tiled walls. Tiled flooring.





#### EXTERIOR.

The REAR GARDEN measures approximately 40ft (12.19m) commencing with patio area wrapping around the garage and down side of house. Laid to lawn. Access to GARAGE and CAR PORT via a gated entrance.



The FRONT has a stone pathway to front door. Shingled areas.