

## **3, Knowle Green** Sheffield, S17 3AP

## Description.

A large and beautifully presented detached family home that occupies an enviable position on this exclusive development, at the end of the cul de sac, in south, the city limits, towards the top end of this most prestigious of villages. There aren't many properties that combine a great view with a super range of accommodation (2519 square feet), proximity of amenities, countryside and the potential to extend but this one does! Since its construction in 1998 number three has seen many improvements including the landscaping of the generous gardens to create a level lawn and entertainment terrace along with upgraded fittings in two of the bathrooms and the installation of a bespoke kitchen and French windows in the open plan dining area. The current owners also decided to combine two of the original five bedrooms into one to make a larger fourth bedroom but the property could easily be adapted back to its original design if a fifth bedroom was required. The space over the double garage and in the large loft also offers the potential for further development if required (subject to regs), to create a much larger family an almost rural feel with the convenience of a great range of local amenities that will appreciate the 'outstanding' rated local schooling along with the super range of sports facilities and the train station provides speedy links into both Sheffield and Manchester's city centres (and London once the current development work has concluded) for those people who work outside of the area. This is an exceptional

- Four good bedrooms (originally five but two have subsequently been combined).
- Three luxurious bathrooms including two ensuites and a ground floor W.C.
- Large living room with French windows leading into the landscaped rear garden.
- Open plan dining kitchen with a defined dining area featuring further French windows into the garden and outstanding, rural views which will impress throughout the year.
- Large and versatile ground floor office/third reception area.
- Block paved off road parking for several cars and a double garage.
- Welcoming reception hall with two built in cloaks cupboards and a separate utility room having access to the rear garden.
- South, south westerly facing landscaped gardens that extend to the side and rear with areas of lawn interspersed with stone flagged terraces.
- Modern gas central heating and fully double glazed, the majority of which are modern UPVC windows.
- Freehold, Council Tax Band G and EPC rating C74.



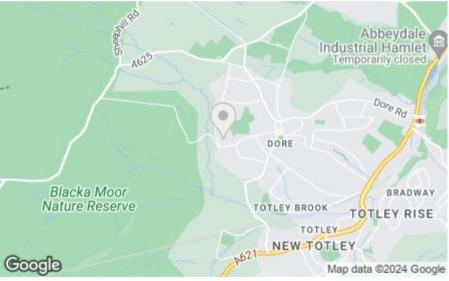













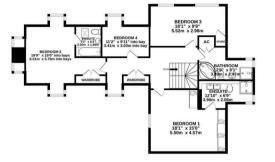


All rooms have been measured with electronic laser and are approximate measurements only. None of the services to the above property have been tested by ourselves, and we cannot guarantee that the installations described in the details are in perfect working order. Eadon Lockwood & Riddle for themselves, and for the vendors or lessors, produce these brochures in good faith, and are a guideline only. They do not constitute any part of a contract and are correct to the best of our knowledge at the time of going to press.

1ST FLOOR



GROUND FLOOR



THE GARAGE IS NOT INCLUDED IN THE TOTAL FLOOR AREA

TOTAL FLOOR AREA: 2519sq.ft. (234.0 sq.m.) approx. to the every attempt has been made to instance the accuracy of the flooptan contained here, mit of obsets, and the event of the event

surements any error, h by any guarantee