







**Horslow Street** 

Potton

**SG19 2NS** 

Asking Price Of £274,000

A BEAUTIFUL TOWN CENTRE COTTAGE.

MOTIVATED VENDOR WITH NO UPPER CHAIN.

JUST REDUCED FOR A QUICK SALE.

1 KING & 1 DOUBLE BEDROOM

FOUR PIECE BATHROOM SUITE

SOUTH FACING REAR GARDEN

POSSIBILITY OF PARKING SPACE

LOFT ROOM FOR POSSIBLE CONVERSION (SSTP)







A beautiful end of terrace, two bedroom cottage situated within easy walking distance to the town centre of Potton. This improved and modernised home offers two reception rooms, 'Shaker' style kitchen with fully fitted appliances, 1 king and 1 double bedroom, a four piece bathroom suite, **gas central heating** and a lovely south facing garden with the possibility of adding a parking space if required.

Potton is a picturesque, bustling market town offering an array of amenities including eateries, public houses, schooling, clubs and shops for all your requirements. Within this delightful community, there are great countryside walks, golf club and The RSPB located just two miles away.

**PARTICULARS** 

Georgian timber door to:

#### LOUNGE

11' 2" x 10' 5" (3.4m x 3.18m) Window to the front. Radiator. Amtico flooring. Cast iron fireplace with timber mantel and surround.

#### **DINING ROOM**

11' 8" x 11' 7" (3.56m x 3.53m) Wood burner within a brick fireplace and timber mantel. Window to the rear and window to the side. Radiator. Amtico flooring. Meter cupboard. Stairs rising to the first floor. Under stairs cupboard.

## **KITCHEN**

6' 9" x 8' 1" (2.06m x 2.46m) Base and wall mounted units in 'Shaker' style with timber effect work tops.

Sink, drainer and mixer tap with splash guarding. Electric oven and gas hob with extractor over. Fitted fridge and freezer. Plumbing for washing machine. Tiled flooring. Window to the rear. Timber door to the garden.

### **SMALL LANDING**

Smoke detector.

#### **BEDROOM ONE**

11' 11" x 11' 12" (3.63m x 3.66m) Window to the rear. Radiator.

### **BATHROOM**

Four piece suite comprising: large rain and hand held shower within a fully tiled cubicle, bath with hand held shower over. W.C, wash hand basin. Heated towel rail. Extractor. Window to the rear.

# **BEDROOM TWO**

11' 2" x 10' 8" (3.4m x 3.25m) Window to the front.

Radiator. Door to a flight of stairs leading to:

# **LOFT ROOM**

19' 4" x 11' 2" (5.89m x 3.4m) Ideal for storage or possible development (subject to planning permission). Window to the rear.

# **EXTERNALLY**


Brick outhouse housing the fully serviced gas boiler. Walled and fenced, south facing rear garden mainly laid to lawn with patio area. Gated side access.

THERE IS THE POSSIBILITY TO REMOVE THE SECOND FENCE PANEL TO PROVIDE OFF ROAD PARKING.

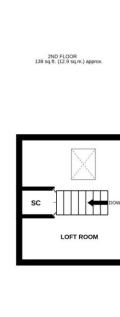




GROUND FLOOR 344 sq.ft. (31.9 sq.m.) approx 1ST FLOOR 347 sq.ft. (32.2 sq.m.) approx.







### **COUNCIL TAX BAND**

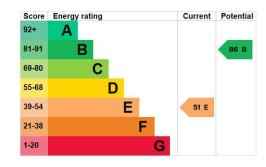
Tax band B

# **TENURE**

Freehold

# **LOCAL AUTHORITY**

Central Bedfordshire Council



TOTAL FLOOR AREA: 830 sq.ft. (77.1 sq.m.) approx.

Whilst every attempt has been made to ensure the accuracy of the floorpian contained here, measurements of doors, windows, noons and any other items are approximate and no responsibility is taken for any error, prospective purchaser. The services, systems and appliances shown have been tested and no quarantee as to their operability or efficiency can be given.

Made with Metops, 60024

# **OFFICE**

10 Market Square Potton Bedfordshire SG19 2NP T: 01767 262729

E: potton@kennedyestateagents.uk

Agents Note: Whilst every care has been taken to prepare these particulars, they are for guidance purposes only. All measurements are approximate are for general guidance purposes only and whilst every care has been taken to ensure their accuracy, they should not be relied upon and potential buy ers/tenants are advised to recheck the measurements