

The House Collection



WELCOME TO



Introducing Thornwood Park, a signature collection of 3, 4 and 5 bedroom perfectly crafted houses with a premium, fully inclusive specification. Designed around tree lined streets and sat beside a new 4.7 acre park and community orchard.

Be at the start of something special.







Site Plan

3 Bedroom Homes

THE HAZEL

Plots 15, 16(h), 17(h) & 41

4 Bedroom Homes

THE BEECH

Plots 8, 10(h), 18, 19(h), 33(h) & 34

THE MAPLE

Plots 11, 12(h), 26, 27(h), 31, 32(h), 46, 47 & 48(h)

THE OAK

Plots 9, 14, 29, 30, 51(h), 52(h), 53(h), 54(h) & 55(h)

5 Bedroom Homes



THE HAWTHORN

Plots 13, 23(h), 28(h), 35(h), 44, 49 & 56

TH

THE MULBERRY

Plots 45 & 50(h)

Affordable Homes



(h) - Handed Plot

Site plan is not to scale and is intended for illustrative purposes only. All road and paving surface colours and landscaping are indicative and layouts are given as a guide only. Roof finishes may vary from the illustration.





The Hazel

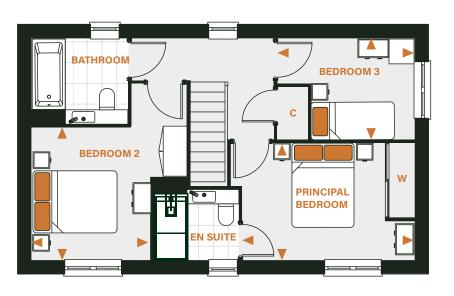
3 bedroom detached home

Plots: 15, 16(h), 17(h) & 41 Type C

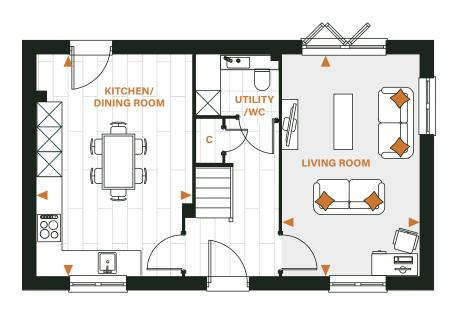
A luxurious and inviting double fronted three-bedroom home with contemporary finishes designed with you in mind. The light-filled open-plan kitchen and dining area with designer units, integrated appliances and stone worktops provide the very best in modern day living. The separate living room offers a perfect haven for relaxation, seamlessly connecting to the rear garden through bi-fold doors. On the first floor, three generous bedrooms include luxurious flooring throughout, with the principal bedroom featuring a mirrored fitted wardrobe and a high tech en suite bathroom.

KITCHEN/DINING ROOM	5.4m x 3.7m	17'9" x 12'1"
LIVING ROOM	5.4m x 3.2m	17'9" x 10'7"
UTILITY	1.6m x 2.1m	5'3" x 6'10"
PRINCIPAL BEDROOM	2.8m x 4.0m	9'2" x 13'1"
BEDROOM 2	3.3m x 2.9m	10'10" x 9'7"
BEDROOM 3	2.6m x 3.1m	8'4" x 10'4"
TOTAL AREA	99.1m²	1066ft²

FIRST FLOOR



GROUND FLOOR



Floor plans, dimensions and configurations are included for guidance only, may be subject to revision during construction, please refer to current drawings with a Sales Consultant. Furniture is located in indicative positions.

(h) - Handed plots, C - Cupboard, W - Wardrobe. Dimensions taken from



The Maple

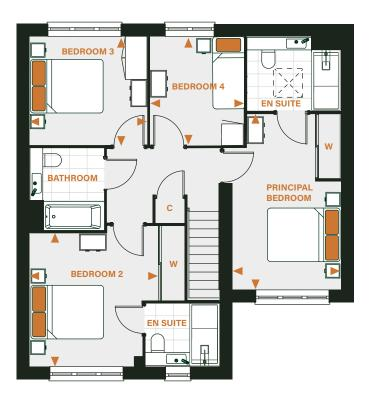
4 bedroom detached home

Plot: 46 Type E

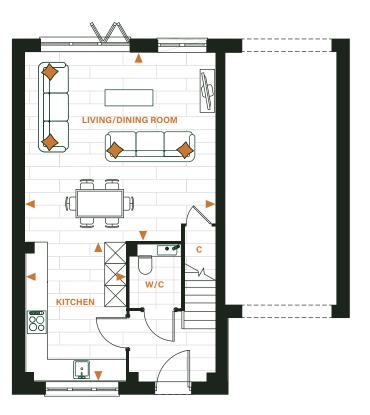
With a perfectly crafted interior, The Maple, a contemporary and stylish home showcases a welcoming open-plan living and dining space with bi-fold doors to the rear garden providing the ideal place to relax and entertain. Four generously-sized bedrooms include luxurious flooring throughout, with the principal bedroom featuring a mirrored fitted wardrobe and a state-of-the-art en suite bathroom. An en suite to the second bedroom is perfect for visiting guests and there is a separate family bathroom.

KITCHEN	2.8m x 3.9m	9'2" x 12'9"
LIVING/DINING ROOM	5.4m x 5.2m	17'9" x 17'2"
PRINCIPAL BEDROOM	3.0m x 4.9m	9'9" x 16'0"
BEDROOM 2	3.3m x 3.5m	10'8" x 11'6"
BEDROOM 3	3.4m x 3.1m	11'1" x 10'3"
BEDROOM 4	2.6m x 3.1m	8'7" x10'3"
TOTAL AREA	122.7m ²	1320.6ft²

FIRST FLOOR



GROUND FLOOR



Floor plans, dimensions and configurations are included for guidance only, may be subject to revision during construction, please refer to current drawings with a Sales Consultant. Furniture is located in indicative positions.

(h) - Handed plots, C - Cupboard, W - Wardrobe, 💢 - Velux window. Dimensions taken from

10



The Maple

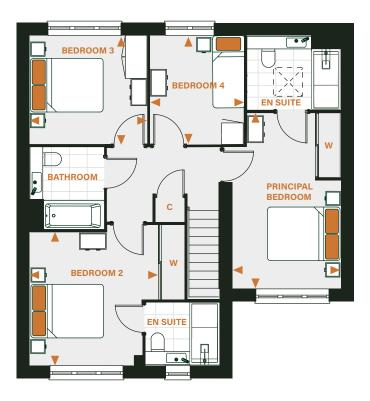
4 bedroom semi-detached home

Plots: 11, 12(h), 26, 27(h), 31, 32(h), 47 & 48(h) Type E

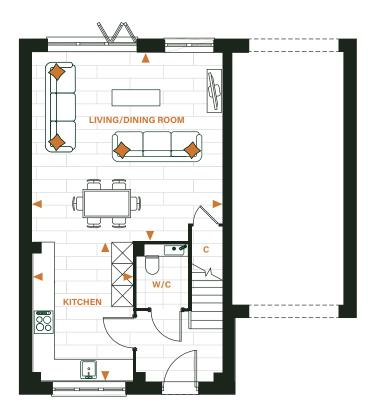
With a perfectly crafted interior, The Maple, a contemporary and stylish home showcases a welcoming open-plan living and dining space with bi-fold doors to the rear garden providing the ideal place to relax and entertain. Four generously-sized bedrooms include luxurious flooring throughout, with the principal bedroom featuring a mirrored fitted wardrobe and a state-of-the-art en suite bathroom. An en suite to the second bedroom is perfect for visiting guests and there is a separate family bathroom.

KITCHEN	2.8m x 3.9m	9'2" x 12'9"
LIVING/DINING ROOM	5.4m x 5.2m	17'9" x 17'2"
PRINCIPAL BEDROOM	3.0m x 4.9m	9'9" x 16'0"
BEDROOM 2	3.3m x 3.5m	10'8" x 11'6"
BEDROOM 3	3.4m x 3.1m	11'1" x 10'3"
BEDROOM 4	2.6m x 3.1m	8'7" x10'3"
TOTAL AREA	122.7m ²	1320.6ft ²

FIRST FLOOR



GROUND FLOOR



Floor plans, dimensions and configurations are included for guidance only, may be subject to revision during construction, please refer to current drawings with a Sales Consultant. Furniture is located in indicative positions.

(h) - Handed plots, C - Cupboard, W - Wardrobe, 💢 - Velux window. Dimensions taken from

12



The Beech

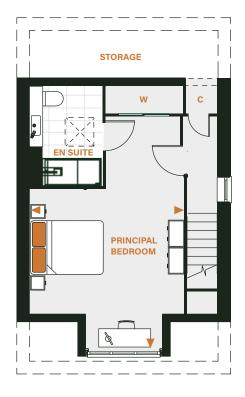
4 bedroom detached home

Plots: 8, 10(h), 18, 19(h), 33(h) & 34 Type F

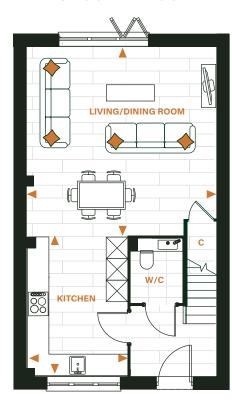
Enjoy luxurious living in The Beech, a detached four-bedroom home across three floors, offering an inviting open plan living and dining space with bi-fold doors leading to the rear garden, providing the perfect relaxation area. The stylish designer kitchen includes a range of fully integrated appliances including stone worktops. On the first floor, discover luxury in the three spacious bedrooms with flooring throughout and a modern high tech bathroom. Explore the spacious principal bedroom occupying the entire second floor, featuring a mirrored fitted wardobe and modern en suite bathroom, as well as an area ideal for working from home.

KITCHEN	2.8m x 3.8m	9'2" x 12'7"
LIVING/DINING ROOM	5.4m x 5.2m	17'9" x 17'2"
PRINCIPAL BEDROOM	6.9m x 4.3m	22'9" x 14'2"
BEDROOM 2	3.4m x 3.4m	11'2" x 11'3"
BEDROOM 3	2.8m x 3.5m	9'4" x 11'7"
BEDROOM 4	2.5m x 3.5m	8'3" x 11'7"
TOTAL AREA	135m²	1453.5ft ²

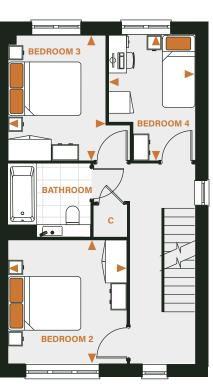
SECOND FLOOR



GROUND FLOOR



FIRST FLOOR



Floor plans, dimensions and configurations are included for guidance only, may be subject to revision during construction, please refer to current drawings with a Sales Consultant. Furniture is located in indicative positions.

(h) - Handed plots, C - Cupboard, W - Wardrobe, 💢 - Velux window. Dimensions taken from



The Oak

4 bedroom detached home

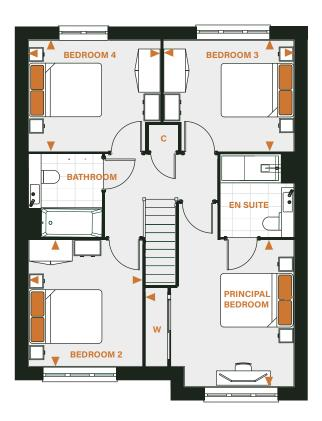
Plots: 9, 14, 29, 30, 51(h), 52(h), 53(h), 54(h) & 55(h)

Type G

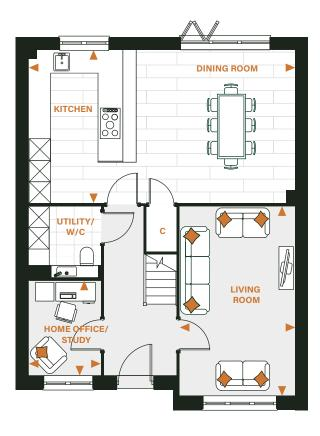
The Oak provides the perfect home for family living with an uncompromising premium specification evident throughout. On the ground floor, bi-fold doors lead to the garden from the kitchen/dining area, and the separate living room offers a perfect haven for relaxation. The study is ideal for home working or use as a playroom. On the first floor, there are four double bedrooms, one with an en suite, and a family bathroom.

KITCHEN/DINING ROOM	7.4m x 4.0m	24'3" x 13'1"
LIVING ROOM	3.0m x 5.4m	10" x 17'8"
HOME OFFICE/STUDY	2.0m x 2.9m	6′10″ x 9′9″
PRINCIPAL BEDROOM	4.2m x 4.0m	13'9" x 13'1"
BEDROOM 2	3.2m x 3.5m	10'5" x 11'7"
BEDROOM 3	3.7m x 3.1m	12'1" x 10'2"
BEDROOM 4	3.7m x 3.1m	12'1" x 10'2"
TOTAL AREA	138.8m²	1494ft²

FIRST FLOOR



GROUND FLOOR



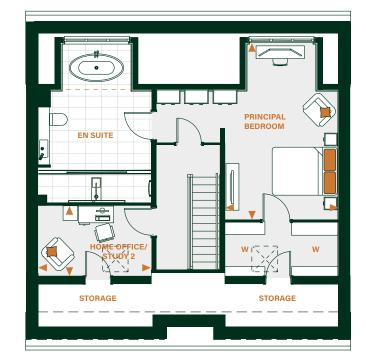
Floor plans, dimensions and configurations are included for guidance only, may be subject to revision during construction, please refer to current drawings with a Sales Consultant. Furniture is located in indicative positions.

(h) - Handed plots, C - Cupboard, W - Wardrobe. Dimensions taken from

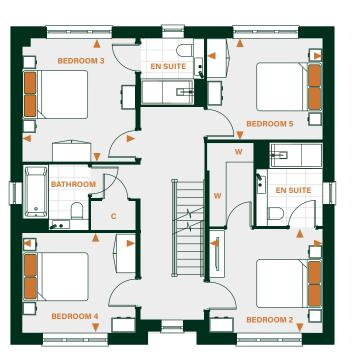




SECOND FLOOR



FIRST FLOOR



The Hawthorn

5 bedroom detached home

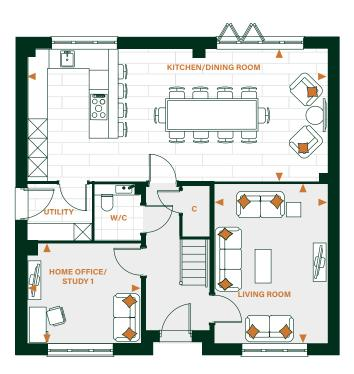
Plots: 13, 23(h), 28(h), 35(h), 44, 49 & 56

Type H

This exemplary double fronted detached home oozes charm and character. On the ground floor the open-plan designer kitchen, living and dining area includes a range of fully-integrated appliances, breakfast bar and bi-fold doors to the garden. The living room is perfect for cosy nights and a separate study is ideal for use as a den. The first floor has a four double bedrooms, two with en suites, and a family bathroom. Bedroom two features a generous dressing room. The impressive second floor features a spacious principal bedroom, luxurious en suite with freestanding bath and separate shower, walk-in wardrobe and private study.

KITCHEN/DINING ROOM	9.2m x 4.0m	30'4" x 13'1"
LIVING ROOM	3.5m x 5.1m	11'6" x 16'7
HOME OFFICE/STUDY 1	3.5m x 3.0m	11'6" x 9'9"
HOME OFFICE/STUDY 2	3.5m x 2.2m	11'6" x 7'3"
UTILITY	1.9m x 2.0m	6'4" x 6'8"
PRINCIPAL BEDROOM	3.5m x 5.4m	11'6" x 17'10"
BEDROOM 2	3.5m x 3.1m	11'6" x 10'2"
BEDROOM 3	3.5m x 3.8m	11'6" x 12'7"
BEDROOM 4	3.5m x 3.1m	11'6" x 10'2"
BEDROOM 5	3.5m x 3.2m	11'6" x 10'6"
TOTAL AREA	233.5m ²	2513.5ft ²

GROUND FLOOR



Floor plans, dimensions and configurations are included for guidance only, may be subject to revision during construction, please refer to current drawings with a Sales Consultant. Furniture is located in indicative positions.

(h) - Handed plots, C - Cupboard, W - Wardrobe, 🔀 - Velux window, --- - Raised platform. Dimensions taken from

2



The Mulberry

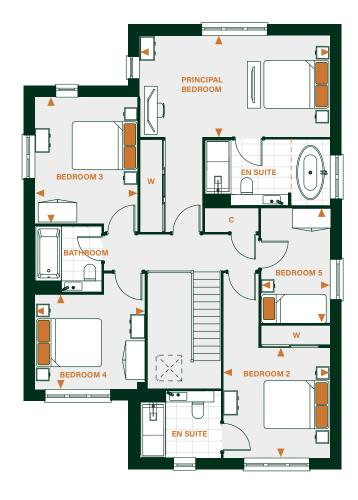
5 bedroom detached home

Plots: 45 & 50(h) Type J

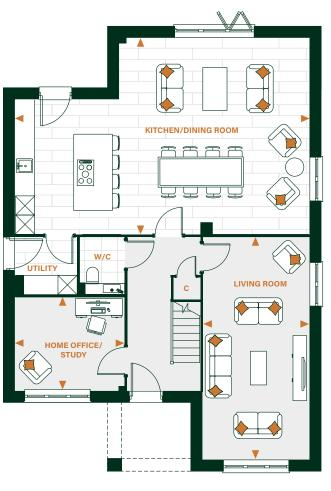
The Mulberry is a home you are sure to fall in love with. This impressive home with double garage features a welcoming open plan kitchen, family and dining area, fully integrated appliances, feature island/breakfast bar and bi-fold doors to the garden. The comfortable living room is ideal for relaxing and a separate study is the perfect retreat for home working or use as a hobby room. On the first floor the principal bedroom has a hotel-style en suite with a separate bath and shower. Four additional bedrooms, two with en suites, and a family bathroom make this the perfect home to suit you.

KITCHEN/DINING ROOM	9.1m x 5.9m	30'0" x 19'5"
LIVING ROOM	3.3m x 7.0m	10'0" x 23'0"
HOME OFFICE/STUDY	3.6m x 2.7m	12'0" x 9'0"
UTILITY	2.1m x 2.1m	6'9" x 6'9"
PRINCIPAL BEDROOM	5.9m x 3.2m	19'5" x 10'4"
BEDROOM 2	3.4m x 4.0m	11'0" x 13'2"
BEDROOM 3	3.2m x 3.8m	10'5" x 12'5"
BEDROOM 4	3.6m x 3.0m	12'0" x 10'0"
BEDROOM 5	2.2m x 3.7m	7'11" x 12'0"
TOTAL AREA	206.9m ²	2226.8ft²

FIRST FLOOR




GROUND FLOOR



Floor plans, dimensions and configurations are included for guidance only, may be subject to revision during construction, please refer to current drawings with a Sales Consultant. Furniture is located in indicative positions.

(h) - Handed plots, C - Cupboard, W - Wardrobe, 🔀 - Velux window, --- - Raised platform. Dimensions taken from





The particulars are set out as a general outline only for the guidance of intending purchasers or lessees and do not constitute, nor constitute part of, an offer or contract.

All descriptions, dimensions, references to condition and necessary permissions for use and occupation, and other details are given without responsibilities and any intending purchasers or tenants should not rely on them as statements or representations of fact but must satisfy themselves by inspection or otherwise as to the correctness of each of them. The information contained in this brochure is for guidance only. Weston Homes Plc operates a policy of continuous product development and features may therefore vary from time to time. Floor plans and dimensions can only be given as a guide and are indicative of the type only. The computer generated images, floor plans, configuration and layouts are included for guidance only, please refer to drawings in sales suite. It should be noted that the representations of Thornwood Park may not necessarily be accurate in every respect. All photography is of previous Weston Homes developments.

These particulars should not be relied on as accurately describing any of the specific matters described by any order under the Consumer Protection from Unfair Trading Regulations (2008). This information does not constitute a contract of warranty. All details correct at time of going to print. Thornwood Park is the marketing name for use until a permanent postal address has been issued.

