GREAT PARK AND THORLEY FARM



ISLE OF WIGHT





GREAT PARK AND THORLEY FARM

ISLE OF WIGHT

Newport 3 miles | Cowes 6.7 miles | Fishbourne 8.5 miles (Portsmouth in 45 minutes) | Yarmouth 8 miles (1 mile from Thorley Farm) (Lymington in 40 minutes) (All distances and times are approximate)

A rare opportunity to acquire significant acreage on the Island with diverse landscapes, an historic deer park, a beautiful Grade II listed house, cottages and farm buildings.

In all about 1,478 acres For sale as a whole or in 3 lots



Viewing by appointment only.

These particulars are intended only as a guide and must not be relied upon as statements of fact Your attention is drawn to the Important Notice on the last page of the brochure.

SITUATION

Great Park Farm is situated 8 miles to the east of Yarmouth, 5 miles south of the renowned sailing town of Cowes and 3 miles to the west of Newport, the Island's principal town.



HISTORY

The estate is steeped in history with the area now known as Great Park being a former deer park described in Domesday Book as 'the King's Park'. The deer park boundary, marked by banks, ditches and hedgerows, remains almost intact and is a remarkable survival with its history being traced back to AD 1086.

It is alleged that James I built a hunting lodge for his son, Charles I, who was recorded as hunting the land in the early 1600's and is now the site of the current 18th Century Grade II listed Great Park Farmhouse.



LOT 1 ~ GREAT PARK FARMHOUSE

The Grade II listed farmhouse is set over three floors and has 3 reception rooms, 6 bedrooms and 4 bathrooms. The attractive farmhouse is situated in a private spot with incredible views over the surrounding farmland and woodland. Lot 1 extends to 23.06 acres, the majority of which is pasture and gardens and 2 acres of which is woodland.

laid to lawn with herbaceous borders and a south facing terrace. There is a tennis

court opposite the annexe. The approach down a private track through the farmland leads you to a gravel sweep at the front of the house. The house is currently subject to an Assured Shorthold Tenancy but vacant possession can be obtained from April 2025.

The farm buildings and annexe are situated opposite the farmhouse, on the The gardens at Great Park Farmhouse are other side of the drive. The farm buildings range from traditional to modern buildings with a grain store, drying barn and

machinery store with further workshops, hay stores and storage rooms.

The farm buildings offer great potential for alternative uses, such as car storage or equestrian facilities.

The annexe has two bedrooms with a private entrance and could be used as staff or ancillary accommodation to the farmhouse. The annexe is currently subject to an Assured Shorthold Tenancy but vacant possession can be obtained from April 2025.



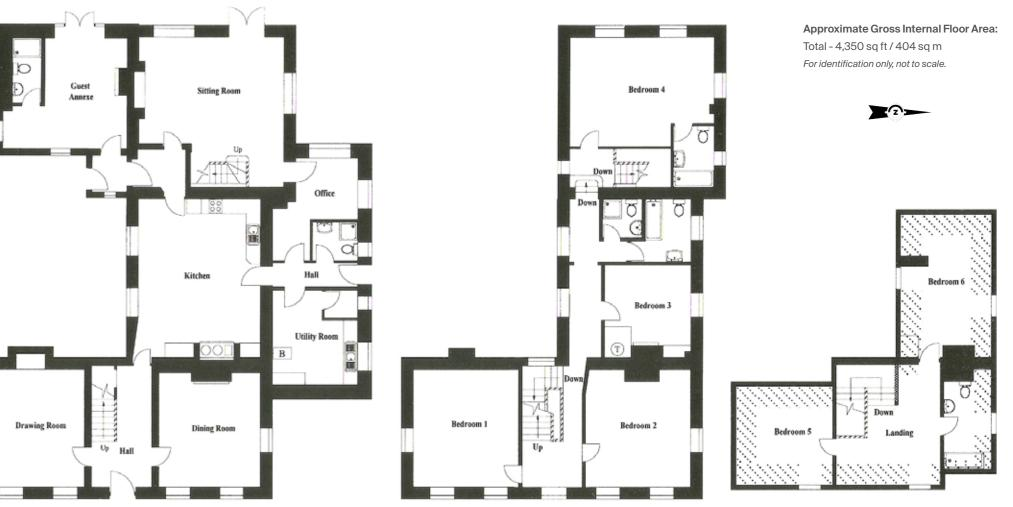






Ground Floor

GREAT PARK FARMHOUSE **FLOOR PLANS**



First Floor

Second Floor



LOT 2 ~ GREAT PARK FARM

Great Park Farm comprises undulating farmland with ancient woodland, comprising oak, ash and hazel and offers productive farming, environmental benefits or sporting opportunities. The current owners have run a family run shoot over the land in the past.

with loans over clay and suitable for grassland and cereal and forage crops. The land was underdrained in the 1970s.

There are established tracks throughout the farm to access the land. The ancient woodland is predominantly located in two large blocks of woodland, Heathfield Copse and Long Copse/Bulls Wood. The woodland garden and garage. No. 3 is occupied is part of a Woodland Grant Scheme and further details of this can be made available The land at Great Park is Grade 3 classified by the Vendor's agent. The farm is part of a share farming agreement for 10 years, from the 1st October 2022. There is one grazier on a grazing licence.

There are a pair of semi-detached cottages off the main drive with 4 bedrooms, kitchen/breakfast room, 2 reception rooms, family bathroom, WC, under an Assured Shorthold Tenancy and No. 4 is subject to a protected tenancy.

The land at Lot 2 extends to 903.14 acres and comprises a mix of 812 acres of arable and 82 acres of woodland.

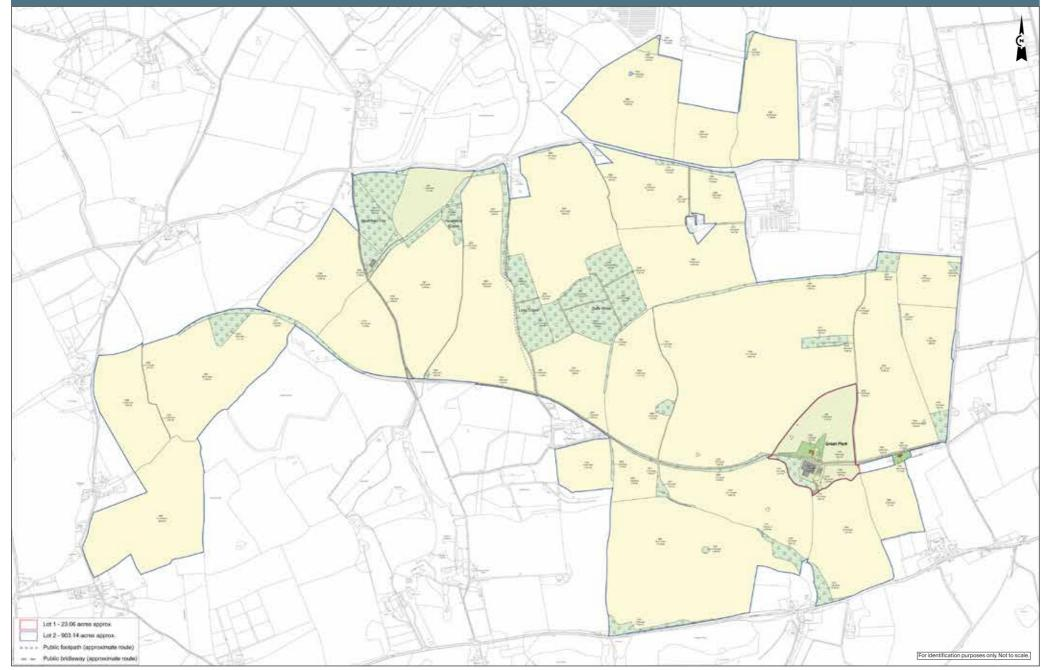




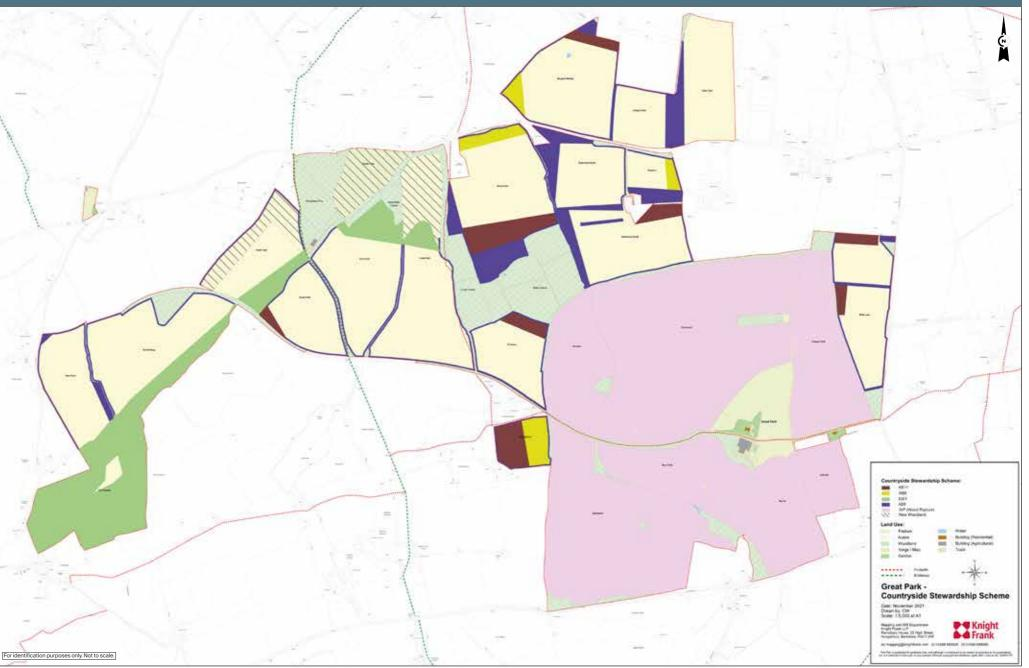




LOTTING PLAN



COUNTRY STEWARDSHIP SCHEME PLAN



LOT 3 ~ THORLEY FARM

Lot 3 extends to 550.64 acres, 61 acres of which is woodland, 14 acres is water, 72 acres is pasture and 396 acres is arable. Lot 3 is positioned on the outskirts of

Yarmouth with incredible views over the sea and down the estuary on the western boundary. The land is well sheltered by belts of woodland and there are a series of land is slightly lighter at Thorley Farm, with ponds across the farm. There are two farm a mix of clay to lighter loamy soils.

buildings located off Wilmingham Lane, one a straw barn and the other a grain store with capacity for 400 tonnes. The





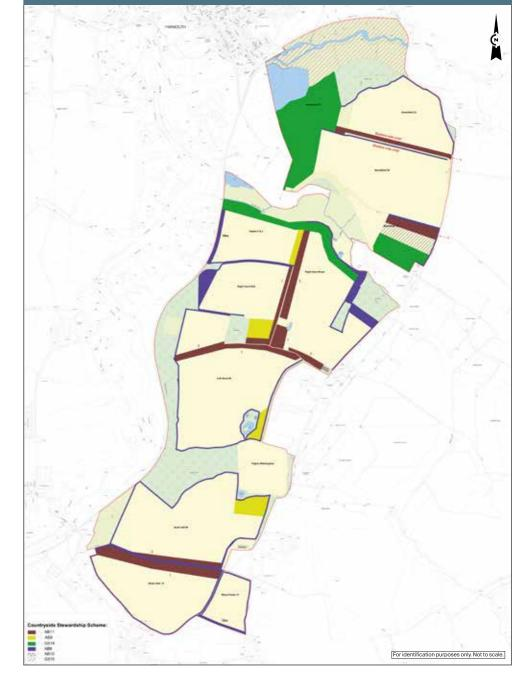








COUNTRY STEWARDSHIP SCHEME PLAN



OPPORTUNITY

Great Park and Thorley Farm offer an extensive range of opportunities from farming to environmental enhancement

The current Share Farming Agreement is focused on improving the overall resilience of the farm, balancing economic performance with environmental protection and enhancement and recognising the importance of healthy soil in supporting the farm business. To deliver this the SFA is focusing on two main things, firstly a programme of physical farm improvements such as ditches and drainage and secondly an agronomic and cropping approach which seeks to minimise chemical use where possible.

The Woodland also offers opportunity for further management and to run a successful shoot.

At Thorley Farm there is marshland along the riverbank and opportunities for biodiversity enhancement and peatland restoration exist.



harvest. SERVICES

GENERAL REMARKS AND STIPULATIONS

METHOD OF SALE

The property is offered for sale freehold as a whole by private treaty with vacant possession, subject to various tenancies across the estate.

EASEMENTS, WAYLEAVES AND **RIGHTS OF WAY**

The property is sold subject to and with the benefit of all rights of way either public or private, all easements, wayleaves and other rights of way whether they are specifically referred to or not. There are a few footpaths across Great Park and Thorley Farm.

HOLDOVER

The Vendor reserves the right to holdover any standing crops or harvested crops stored in the farm buildings for the 2024

SPORTING, TIMBER AND MINERAL RIGHTS

The sporting, timber and mineral rights as far as they are owned are included in the freehold sale.

Lot 1: Three phase electricity, mains water. private drainage and oil central heating.

FIXTURES AND FITTINGS

All fixtures, fittings and chattels whether referred to or not are specifically excluded from the sale, including carpets, curtains, light fittings, free standing domestic and electric items, garden machinery and agricultural machinery.

LOCAL AUTHORITY

Isle of Wight Council.

EPC RATING

The EPCs are attached to the brochure but if they have become detached, please request them from the Vendor's agent.

PLANS, AREAS AND SCHEDULES

These are based on the Ordnance Survey and are for reference only. They have been checked and completed by the Vendor's agent and the purchaser will be deemed to satisfy themselves as to the description of the property. Any error or misstatement shall not annul the sale nor entitle either party to compensation in respect thereof.

VAT

Any guide price guoted or discussed are exclusive of VAT and in the event that the sale of the property, or part of it, or any rights attached to it becomes chargeable for the purposes of VAT, such tax will be payable by the purchaser. The VAT position relating to the property may change without notice.

COUNCIL TAX BAND

Great Park Farmhouse: G No. 3 Great Park Farm Cottage: C No. 4 Great Park Farm Cottage: C

DIRECTIONS

Great Park Farm is accessed off the A3054 on the Yarmouth to Newport road. Approximately 3 miles west of Newport, or 8 miles east of Yarmouth, turn off the road south into Betty Haunt Lane. After approximately one mile turn right into Great Park.

Postcode

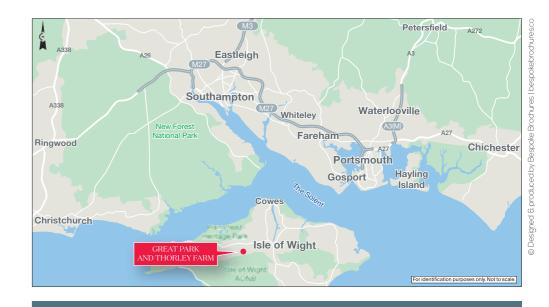
PO30 4HR

What 3 Words

Great Park Farm: calibrate.saying.former Thorley Farm: lollipop.visions.flagged

VIEWINGS

All viewings are strictly by appointment with the Vendor's agent.



Viewing strictly by appointment only. Please contact the selling agents:

Knight Frank Country Department 55 Baker Street London W1U 8AN

www.knightfrank.com

Knight Frank 6 Solent House Cannon Stree, Lymington Hampshire SO419BR

Will Matthews +44(0)2078611440 will.matthews@knightfrank.com

Georgie Veale +44 (0) 20 3995 0779 georgie.veale@knightfrank.com

Toby Turnage +44 (0) 1590 630 591 toby.turnage@knightfrank.com

Important Notice: 1. Particulars: These particulars are not an offer or contract, nor part of one. You should not rely on statements by Knight Frank LLP nor any joint agent in the particulars or by word of mouth or in writing ("information") as being factually accurate about the property its condition or its value. Neither Knight Frank LLP nor any joint agent has any authority to make any representations about the property, and accordingly any information given is entirely without responsibility on the part of the agents, seller(s)or lessor(s). 2. Photos etc: The photographs show only certain parts of the property as they appeared at the time they were taken. Areas measurements and distances given are approximate only. 3. Regulations etc: Any reference to alterations to, or use of, any part of the property does not mean that any necessary planning, building regulations or other consent has been obtained. A buyer or lesses must find out by inspection or in other ways that these matters have been properly dealt with and that all information is correct. 4. VAT The VAT position relating to the property may change without notice 5. To find out how we process Personal Data, please refer to our Group Privacy Statement and other notices at https://www.knightfrank.com/legals/privacy-statement. Particulars dated October 202 Photographs dated April 2024. Knight Frank is the trading name of Knight Frank LLP. Knight Frank LLP is a limited liability orartnership registered in England and Wales with registered number OC305934. Our registered office is at 55 Baker Street, London WIU 8AN where you may look at a list of members' names. If we use the term 'partner' when referring to one of our representatives, that person will either be a member, employee, worker or consultant of Knight Frank LLP and not a partner in a partnership. If you do not want us to contact you further about our services then please contact us by either calling 020 3544 0692, email to marketing.help@knightfrank. com or post to our UK Residential Marketing Manager at our registered office (above) providing your name and address.



