Weymouth Building, Elephant Park, Elephant & Castle SE17



- LUXURY TWO BEDROOM
APARTMENT

- 861 SQ FT


- PRIVATE BALCONY

- SIXTH FLOOR

- GYMNASIUM

A two bed apartment within Weymouth Building, Elephant Park SE17. Comprising a naturally bright living area with full height windows, 6th floor, a bespoke modern fitted kitchen with integrated appliances and an additional private balcony. A contemporary bathroom suite, storage cupboard in the hall and two large double bedrooms with fitted wardrobes and master ensuite.


£850,000 (Leasehold)





WEYMOUTH BUILDING, ELEPHANT PARK, ELEPHANT & CASTLE SE17

£850,000 (Leasehold)









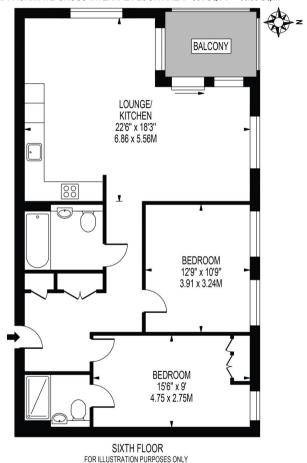






WEYMOUTH BUILDING

APPROXIMATE GROSS INTERNAL FLOOR AREA: 861 SQ FT - 80.00 SQ M

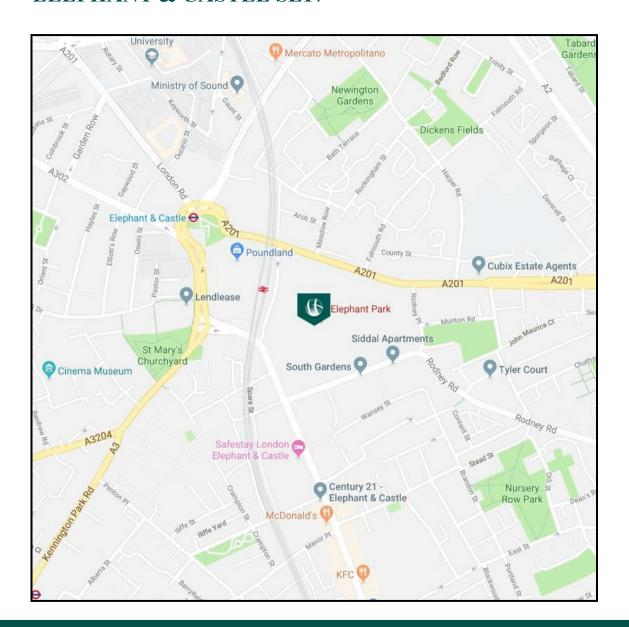


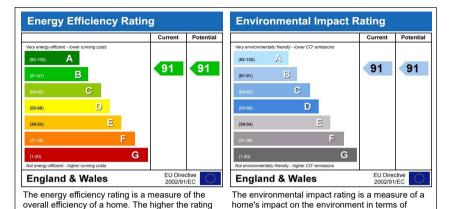
THIS FLOOR PLAN SHOULD BE USED AS A GENERAL OUTLINE FOR GUIDANCE ONLY AND DOES NOT CONSTITUTE IN WHOLE OR IN PART AN OFFER OR CONTRACT.
ANY MITCHORNIC PURPOSES OR LESSEE SHOULD STREAM THE MESELUES BY INSPECTION, SEARCHES, ENQUIRES AND PLUL SURVEY AS TO THE CORRECTNICES OF EACH STATEMENT.
ANY AREA, MESINERIENTIS OR STREAMED, STREAMED SHOULD NOT BE USED TO VALUE A PROPERTY OR BE THE ASSES OF MAJE OF ELT.



carbon dioxid (CO2) emissions. The higher the

rating the less impact it has on the environment.





View Property

the more energy efficient the home is and the lower

the fuel bills will be.

Contact Information:

Elephant and Castle Office

5 St Gabriel Walk, London, SE1 6FS

Tel: 020 3869 2888

Email: ajames@chaseevans.co.uk