



47 Hazel Tree Close, Radyr, Cardiff, CF15 8RS. £475,000



02920 612328 whitchurch@peteralan.co.uk



po peter alan A substantial detached double fronted fourbedroom family house, built in 1976 by Messrs Tudor Jerkins, a well-known private local builder, with cavity elevations in white render. inset with replacement PVC double glazed windows, all beneath a pitched tiled roof. This deceptively spacious traditional modern home, occupies a delightful position set back in a select close, comprising detached dwellings, away from busy passing traffic, yet well placed for access to Radyr Village. with its many improvements this bright and versatile property provides 1633 square feet, well designed with a large and impressive fully fitted modern open plan kitchen and dining room (29'2 x 13'3 max), with stylish high gloss units with slim line handles and integrated appliances, also equipped with French doors that open onto a level and enclosed rear garden with a sandstone sun terrace.

An entrance hall benefits a downstairs cloak room, whilst an extended through lounge and family room (26'0 x 13'9 max) provides ample living space. The Garage was converted into a home office-utility room in 2019, independently approached from the hall and the kitchen. There are four good sized bedrooms and two bathrooms, one being ensuite to the generous master bedroom (16'3 x 11'4).

The property benefits gas heating, a stylish modern entrance drive, and a well-planned and fully enclosed level rear garden. A very impressive family home, within walking distance is Radyr Village

Radyr Village


This substantial home occupies a delightful position fronting a private residential close, away from busy passing traffic, yet well placed within walking distance to Old Radyr Village. Radyr benefits its own railway station, a small but well stocked shopping centre, whilst there are excellent local primary schools and the highly regarded Radry High School. The shopping centre includes a post office, an Italian Restaurant and a Micropub. Within Radyr there is a Tennis Club, a Medical Centre, a Golf club, a cricket club and the Radyr Train Station which has been recently upgraded to include disabled access and is part of the New South Wales Metro integrated transport network being developed. Excellent schools are available within Radyr, including Radyr High school off Heol Isaf. Brvn Deri Primary School on Cae'r Graig, Radyr Primary School which offers a breakfast club and an afterschool club. In addition, there are well regarded nursery facilities within the Village including Cylch Meithrin Radur and Phentrepoeth Nursery located in Old Church rooms, Park Road, a welsh nursery for children aged 2-5. There is also a local library on Park Road and Mother & Toddler Group facilities.

Ground Floor Entrance Hall

Approached via a panelled front entrance door with side screen double glazed upper light and side screen windows, leading to a central hall with a ceramic tiled floor and a high ceiling. Contemporary vertical radiator.

Downstairs Cloakroom

Modern white suite comprising slim line W.C. with tiled surround, wall mounted wash hand basin with chrome mixer taps, pop-up waste and ceramic tiled splashback, continuous tiled floor, radiator, velux double glazed window, air ventilator, approached independently from the entrance hall via a white traditional style panel door.









26' x 13' 9" narrowing to 8' 4" ($7.92m \times 4.19m$ narrowing to 2.54m)A very versatile open plan and spacious reception room, with an atrium style ceiling with three velux double glazed windows, further clear glass PVC double glazed window with outlooks on to the quiet frontage close, two vertical stylish radiators, approached from the entrance hall via a pine glass panelled contemporary entrance door. Further matching door leading to.....

Kitchen & Dining Room

29' 2" x 13' 3" narrowing to 10' 4" (8.89m x 4.04m narrowing to 3.15m)Well fitted along three sides with an extensive range of floor and eye level units with a combination of both panelled door fronts in high gloss black with slim line handles, island unit with integrated Hotpoint four ring Schott Ceran electric hob with stylish worktops, stainless steel sink with chrome mixer taps and vegetable cleaner, integrated fan assisted electric oven, integrated combi microwave oven, space for the housing of an upright fridge freezer, pull out larder unit with retractable shelves, integrated Bosch dishwasher, PVC double glazed part panelled outer door opening on to the rear gardens, two PVC clear glass double glazed windows with a pleasing rear garden outlook, further white PVC double glazed French doors opening on to a sandstone paved patio. This impressive open plan space provides perfect proportions for the housing of a large dining table and chairs together with a family room space for a sofa and chair, double radiator. Internal door to sitting room, further white panel traditional style door to lounge.



Utility Room / Home Office

16' x 11' 2" (4.88m x 3.40m) Also approached independently from the entrance hall via a white traditional style panel door, white PVC double glazed window with outlooks on to the quiet frontage close, vinyl flooring, fitted base unit and eye level unit with stainless steel sink and worktops with plumbing space for a washing machine. Wall mounted electric heater.

First Floor Landing

Approached via a carpeted single flight staircase with chrome handrail leading to a spindle balustrade main landing with access to roof space, coving, built-in full size linen cupboard.

Master Bedroom One

16' 3" x 11' 4" (4.95m x 3.45m) With a white PVC double glazed window with outlooks across the quiet frontage close, a very impressive well-proportioned master bedroom approached independently from the landing via a white traditional style panel door.

Ensuite Shower Room

8' x 6' 4" (2.44m x 1.93m) White suite comprising double size shower with chrome shower fittings and clear glass shower screen and door, shaped pedestal wash hand basin with chrome mixer taps and pop-up waste, splashback, slim line W.C., ceramic tiled floor, PVC double glazed obscure glass window to rear. Chrome vertical towel rail/radiator.



Walk-In Wardrobe

 $5' \times 3'$ ($1.52m \times 0.91m$) Fitted with hanging space and shelving and electric lights.

Bedroom Two


11' 3" x 9' 1" (3.43m x 2.77m) A further double size bedroom approached independently from the landing via a white traditional style style door leading to an entrance recess measuring 1' 3" depth x 2' 8" width. Radiator, coved ceiling, PVC double glazed clear glass window with a pleasing rear garden outlook.

Bedroom Three

11' 9" x 9' 9" (3.58m x 2.97m) Approached independently from the landing via a white traditional style panel door leading in to a small entrance recess, PVC double glazed window with outlooks on to the quiet frontage close, coved ceiling, radiator.

Bedroom Four

7' 7" x 6' 9" (2.31m x 2.06m) Radiator, PVC double glazed window with a pleasing outlook on to the quiet frontage close, approached independently from the landing via a white traditional style panel door.



Modern white suite with walls largely ceramic tiled and tiled floor comprising shaped panel bath with chrome mixer taps, pop-up waste, chrome shower unit and shaped clear glass shower screen, W.C. with concealed cistern, mounted shaped wash hand basin with chrome mixer taps, pop-up waste and a range of built out vanity units with high gloss doors and tops. Full size bathroom mirror, white PVC double glazed obscure glass window to rear, stylish chrome vertical towel rail/radiator.

Outside Front Entrance Drive

Compressed resin quality front entrance drive providing private off street vehicular parking.

Front Garden

Level and chiefly laid to lawn. Side Access Via a garden gate to the rear garden.

Rear Garden

Totally level and completely enclosed along three sides by close timber boarded panel fencing to afford privacy and security two sides with concrete posts. The garden itself is laid to lawn beyond a sandstone patio, edged with shrubs and plants. Outside water tap.

















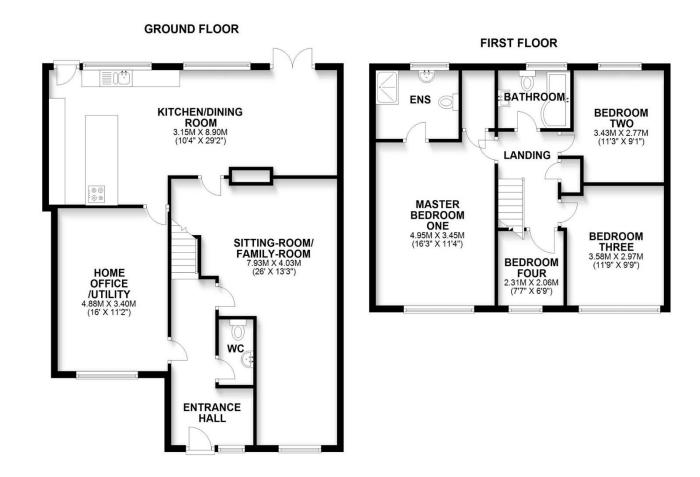






po peter alan

whitchurch@peteralan.co.uk



Important Information

Note while we endeavour to make our sales details accurate and reliable, if there is any point which is of particular interest to you, please contact the office and we will be pleased to confirm the position for you. We have not personally tested any apparatus, equipment, fixtures, fittings or services and cannot verify they are in working order or fit for their purposes. Nothing in these particulars is intended to indicate that carpets or curtains, furnishings or fittings, electrical goods (whether wired or not). Gas fires or light fitments or any other fixtures not expressly included form part of the property offered for sale. This computer generated Floorplan, if applicable, is intended as a general guide to the layout and design of the property. It is not to scale and should not be relied upon for dimensions. Tenure: We cannot confirm the tenure of the property as we have not had access to the legal documents. The buyer is advised to obtain verification from their solicitor or surveyor.

Peter Alan Limited is registered in England and Wales under company number 2073153, Registered Office is Cumbria House, 16-20 Hockliffe Street, Leighton Buzzard, Bedfordshire, LU7 1GN. VAT Registration Number is 500 2481 05. For activities relating to regulated mortgages and non-investment insurance contracts, Peter Alan Limited is an appointed representative of Connells Limited which is authorised and regulated by the Financial Conduct Authority. Connells Limited's Financial Services Register number is 302221. Most buy-to-let mortgages are not regulated.



