INDEPENDENT ESTATE AGENTS



Offers In The Region Of £285,000 Manor Gardens, Birmingham, B33 8PS

- No Upward Chain
- Semi Detached Family Home
- Driveway & Rear Garden
- Three Bedrooms
- Two Reception Rooms
- Kitchen
- Family Bathroom
- Utility
- Close to Local Schools, Shops & Transport Links
- Early Viewing Essential

EPC Rating

Current: C Potential: B

Council tax band

Band = C

** GREAT FAMILY HOME * THREE GENEROUS BEDROOMS * EXTENDED SEMI DETACHED * GARAGE CONVERTED **

ARE YOU LOOKING FOR A HOME WITH THREE GENEROUS BEDROOMS ?...THIS IS IT!!

This NICELY PRESENTED semi detached house on the popular MANOR GARDENS, STECHFORD is a must see.

CALL OUR YARDLEY OFFICE ON 0121-783-3422 TO ARRANGE A VIEWING. The property is accessed via a block paved DRIVEWAY providing parking, leading to a double glazed enclosed porch. The property comprises:-entrance hallway, guest W.C, OPEN PLAN LOUNGE AND DINING AREA, KITCHEN, and private rear garden to the ground floor. To the first floor there are THREE GENEROUS BEDROOMS and BATHROOM.

The property benefits from central heating and double glazing both where specified.

Energy Rating Performance C

APPROACH

Access is gained via block paved driveway to:

Porch

With front door to:

Hallway

Stairs to first floor, under stairs storage, central heating radiator and doors to;

Utility (garage conversion)

16'2 x 7'8 (4.93m x 2.34m)

Double glazed window to front, fired with wall and base units, space and plumbing.

Lounge

9'8 x 15'10 (2.95m x 4.83m)

With access to dining room and central heating radiator.

Dining Room

15'11 x 9'8 (4.85m x 2.95m)

Double glazed window and door to rear, central heating radiator and door to:

Kitchen

12'7 x 6'4 (3.84m x 1.93m)

Double glazed window to side, fitted with a range of matching wall, base and drawer units with work surface over incorporating sink and drainer with oven hob and extractor.

Guest W.C

Double glazed frosted window to side, central heating radiator, low level w.c, wash hand basin.

FIRST FLOOR

Landing

Loft access, double glazed window to front and doors off:

Bedroom One

15'9 x 9'10 (4.80m x 3.00m)

Double glazed window to rear and central heating radiator

Bedroom Two

11'3 x 9'9 (3.43m x 2.97m)

Double glazed window to front and central heating radiator.

Bedroom Three

11'9 x 6'7 (3.58m x 2.01m)

Double glazed window to rear, central heating radiator and storage cupboard.

Bathroom

6'7 x 6'7 (2.01m x 2.01m)

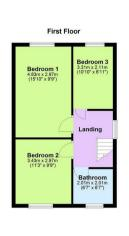
Double glazed frosted window, suite comprising low level w.c, wash hand basin and panelled bath.

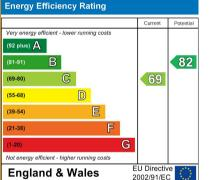
OUTSIDE

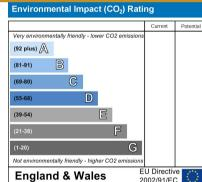
Rear Garden

Enclosed with side access

















167 - 169 Church Road, Yardley, Birmingham, B25 8UR yardley@primeestatesuk.com