CONTACT US

The Place Mill Lane Alderley Edge Cheshire SK9 7TY

moving@maison.haus

01625 919 079

THE FARMHOUSE Hollingworth Lake



- Exceptional Architecture
- Magnificent Panoramic Views of Hollingworth Lake
- Over 8 Acres with Stables
- Excellent Privacy Gated with a Sweeping Driveway
- Five Bedrooms all En-Suite
- Orchard Gardens

Littleborough

The Farmhouse is situated in a commanding position and affords magnificent panoramic views of Hollingworth Lake and the surrounding nature reserve. Accessed via a gated private driveway that leads to The Farmhouse where a second set of private gates offer the property exceptional privacy. The architecture showcases both a traditional farmhouse style with a modern layout and is immaculately presented with some state of the art touches.




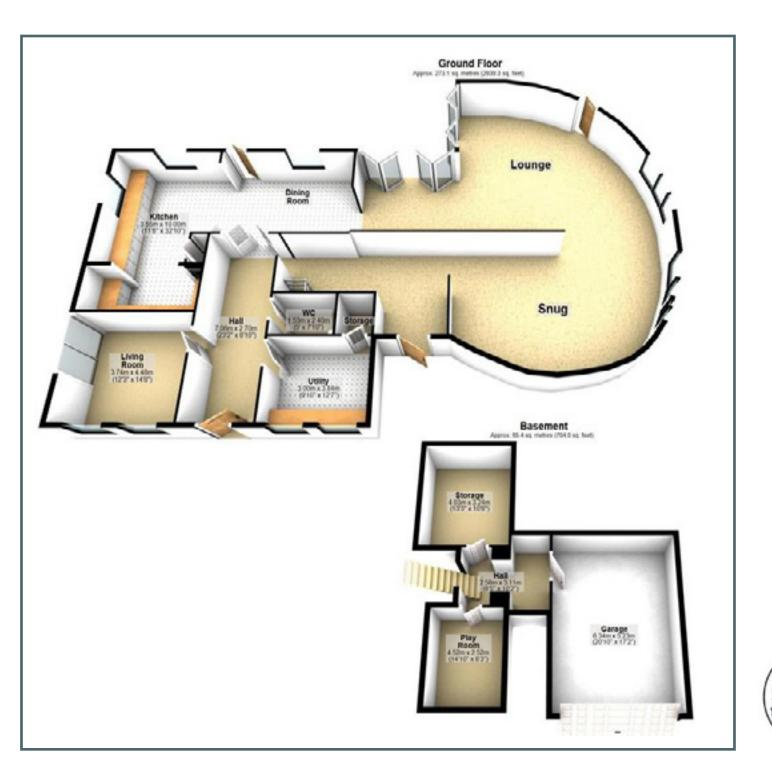


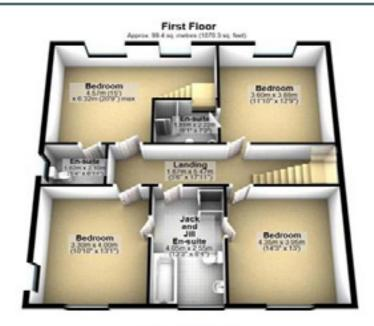
On the ground floor, the entrance hallway leads to a sitting room, fully fitted dining kitchen, dining room, reading room, family room with study space, utility room and a separate w.c. The lower level offers a vaulted play room, plant room and garage access. The first floor accommodation in brief comprises of four good sized bedrooms all with en-suite facilities, the master bedroom suite is a duplex with a fully fitted dressing room and steam room. A further double bedroom with ensuite is found on the second floor.

Externally the property's grounds measure to be over 8 acres and are split into formal garden lawns with an orchard all with lake facing views. The family garden to the east adjoins the stables currently converted in to an annex entertaining space, however there is space to add additional stabling for someone with equine pursuits. The property is conveniently located to be within walking distance to the many wine bars and restaurants surounding Hollingworth Lake. A comprehensive road network system can be reached within minutes, with key roads bringing Liverpool, Manchester, North Wales and the Midlands within commutable distance. Likewise, there are excellent rail links and metro services, while Manchester and Liverpool International Airports are within an hours drive. The popular schools would be Bury Grammar and Rushworth School.

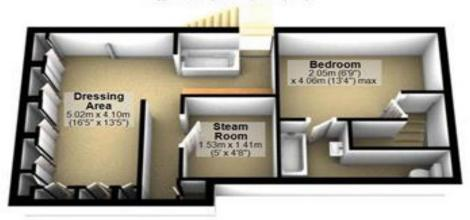
A private showing is advised to fully appreciate thesetting and property on offer.







Second Floor Approx. 40.3 sq. metres (433.3 sq. feet)





MAISON HAUS **SALES**

Maison Haus Guarantees to work harder to achieve the best price for you, we have pre-qualified buyers waiting. www.maison.haus

Please accept this free invitation to a no obligation valuation, curious what your property is worth?

Please call 01625 919 079

The Farmhouse

Hollingworth Road

OL15 OAZ

Asking Price : £1,625,000

Tenure: Freehold

Local Authority : Rochdale Borough Council

EPC Rating: E

Important Notice:

Maison Haus Limited, their solicitors and any joint agents give notice that:

1. They are not authorised to make or give any representations or warranties in relation to the property either here or elsewhere, either on their own behalf or on behalf of their client or otherwise. They assume no responsibility for any statement that may be made in these particulars. These particulars to not form part of any offer or contract and must not be relied upon as statements or representation of fact.

2. Any areas, measurements or distances are approximate. The text, photographs and plans are for guidance only and are not necessarily comprehensive. It should not be assumed that the property has all necessary planning, building regulations or other consents and Maison Haus Limited have not tested any services, equipment or facilities. Purchasers must satisfy themselves by inspection or otherwise.