Flat 3 Richmond Lodge 1 St. Lawrence Road PLYMOUTH PL4 6HN Energy rating

Valid until: 21 June 2030

Certificate number: 9018-7071-6296-7090-0274

Property type Ground-floor flat

Total floor area 177 square metres

#### Rules on letting this property

Properties can be rented if they have an energy rating from A to E.

If the property is rated F or G, it cannot be let, unless an exemption has been registered. You can read guidance for landlords on the regulations and exemptions (https://www.gov.uk/guidance/domestic-private-rented-property-minimum-energy-efficiency-standard-landlord-guidance).

## Energy efficiency rating for this property

This property's current energy rating is D. It has the potential to be C.

See how to improve this property's energy performance.



The graph shows this property's current and potential energy efficiency.

Properties are given a rating from A (most efficient) to G (least efficient).

Properties are also given a score. The higher the number the lower your fuel bills are likely to be.

For properties in England and Wales:

This section shows the energy performance for features of this property. The assessment does not consider the condition of a feature and how well it is working.

Each feature is assessed as one of the following:

- very good (most efficient)
- good
- average
- poor
- very poor (least efficient)

When the description says "assumed", it means that the feature could not be inspected and an assumption has been made based on the property's age and type.

Feature	Description	Rating
Wall	Granite or whinstone, as built, insulated (assumed)	Good
Window	Fully double glazed	Good
Main heating	Room heaters, electric	Very poor
Main heating control	Appliance thermostats	Good
Hot water	Electric immersion, off-peak	Poor
Lighting	Low energy lighting in all fixed outlets	Very good
Roof	(another dwelling above)	N/A
Floor	Suspended, insulated (assumed)	N/A
Secondary heating	None	N/A

#### Primary energy use

The primary energy use for this property per year is 185 kilowatt hours per square metre (kWh/m2).

Environmental impa property	act of this	This property produces	5.5 tonnes of CO2
This property's current environmental impact rating is D. It has the potential to be D.		This property's potential production	5.7 tonnes of CO2
Properties are rated in a scale from A to G based on how much carbon dioxide (CO2) they produce.		By making the <u>recommend</u> could reduce this property's -0.2 tonnes per year. This venvironment.	s CO2 emissions by
Properties with an A rating	produce less CO2		
than G rated properties.		Environmental impact ratin assumptions about average	e occupancy and
An average household produces	6 tonnes of CO2	energy use. They may not consumed by the people liv	

#### How to improve this property's energy performance

Making any of the recommended changes will improve this property's energy efficiency.

If you make all of the recommended changes, this will improve the property's energy rating and score from D (66) to C (77).

Recommendation Typical installation cost Typical yearly saving

1. High heat retention storage heaters £3,200 - £4,800 £408

#### Paying for energy improvements

Find energy grants and ways to save energy in your home. (https://www.gov.uk/improve-energy-efficiency)

# Estimated energy use and potential savings

Estimated yearly energy cost for this property	£1524
Potential saving	£409

The estimated cost shows how much the average household would spend in this property for heating, lighting and hot water. It is not based on how energy is used by the people living at the property.

The estimated saving is based on making all of the recommendations in <u>how to improve this property's energy performance</u>.

For advice on how to reduce your energy bills visit <u>Simple Energy Advice</u> (<a href="https://www.simpleenergyadvice.org.uk/">https://www.simpleenergyadvice.org.uk/</a>).

#### Heating use in this property

Heating a property usually makes up the majority of energy costs.

#### Estimated energy used to heat this property

Space heating	7745 kWh per year
Water heating	2315 kWh per year

### Potential energy savings by installing insulation

The assessor did not find any opportunities to save energy by installing insulation in this property.

This EPC was created by a qualified energy assessor.

If you are unhappy about your property's energy assessment or certificate, you can complain to the assessor directly.

If you are still unhappy after contacting the assessor, you should contact the assessor's accreditation scheme.

Accreditation schemes are appointed by the government to ensure that assessors are qualified to carry out EPC assessments.

#### Assessor contact details

Assessor's name Michael Quick Telephone 01752 936236

Email <u>mick@techsurveys.co.uk</u>

#### Accreditation scheme contact details

Accreditation scheme Elmhurst Energy Systems Ltd

Assessor ID EES/017498
Telephone 01455 883 250

Email <u>enquiries@elmhurstenergy.co.uk</u>

#### **Assessment details**

Assessor's declaration

Date of assessment

Date of certificate

Type of assessment

No related party
19 June 2020
22 June 2020

RdSAP

Flat 6 Richmond Lodge 1 St. Lawrence Road PLYMOUTH PL4 6HN Energy rating

Valid until: 22 June 2030

Certificate number: 9618-5067-7216-7400-5210

Property type Mid-floor flat

Total floor area 183 square metres

#### Rules on letting this property

Properties can be rented if they have an energy rating from A to E.

If the property is rated F or G, it cannot be let, unless an exemption has been registered. You can read <u>guidance for landlords on the regulations and exemptions (https://www.gov.uk/guidance/domestic-private-rented-property-minimum-energy-efficiency-standard-landlord-guidance)</u>.

## **Energy efficiency rating for this property**

This property's current energy rating is C. It has the potential to be B.

See how to improve this property's energy performance.



The graph shows this property's current and potential energy efficiency.

Properties are given a rating from A (most efficient) to G (least efficient).

Properties are also given a score. The higher the number the lower your fuel bills are likely to be.

For properties in England and Wales:

This section shows the energy performance for features of this property. The assessment does not consider the condition of a feature and how well it is working.

Each feature is assessed as one of the following:

- very good (most efficient)
- good
- average
- poor
- very poor (least efficient)

When the description says "assumed", it means that the feature could not be inspected and an assumption has been made based on the property's age and type.

Feature	Description	Rating
Wall	Granite or whinstone, as built, insulated (assumed)	Good
Wall	Cavity wall, as built, insulated (assumed)	Good
Window	Fully double glazed	Good
Main heating	Room heaters, electric	Very poor
Main heating control	Appliance thermostats	Good
Hot water	Electric immersion, off-peak	Poor
Lighting	Low energy lighting in all fixed outlets	Very good
Roof	(another dwelling above)	N/A
Floor	(another dwelling below)	N/A
Secondary heating	None	N/A

#### Primary energy use

The primary energy use for this property per year is 146 kilowatt hours per square metre (kWh/m2).

# **Environmental impact of this property**

This property's current environmental impact rating is C. It has the potential to be C.

Properties are rated in a scale from A to G based on how much carbon dioxide (CO2) they produce.

Properties with an A rating produce less CO2 than G rated properties.

An average household produces

6 tonnes of CO2

This property produces 4.5 tonnes of CO2

This property's potential 4.6 tonnes of CO2 production

By making the <u>recommended changes</u>, you could reduce this property's CO2 emissions by -0.1 tonnes per year. This will help to protect the environment.

Environmental impact ratings are based on assumptions about average occupancy and energy use. They may not reflect how energy is consumed by the people living at the property.

#### How to improve this property's energy performance

Making any of the recommended changes will improve this property's energy efficiency.

If you make all of the recommended changes, this will improve the property's energy rating and score from C (73) to B (82).

Recommendation Typical installation cost Typical yearly saving

1. High heat retention storage heaters £3,600 - £5,400 £311

#### Paying for energy improvements

Find energy grants and ways to save energy in your home. (https://www.gov.uk/improve-energy-efficiency)

# Estimated energy use and potential savings

Estimated yearly energy cost for this property	£1222
Potential saving	£311

The estimated cost shows how much the average household would spend in this property for heating, lighting and hot water. It is not based on how energy is used by the people living at the property.

The estimated saving is based on making all of the recommendations in <a href="https://how.to.improve.this.property/senergy.performance">how to improve this.property/senergy.performance</a>.

For advice on how to reduce your energy bills visit <u>Simple Energy Advice</u> (<a href="https://www.simpleenergyadvice.org.uk/">https://www.simpleenergyadvice.org.uk/</a>).

#### Heating use in this property

Heating a property usually makes up the majority of energy costs.

#### Estimated energy used to heat this property

Space heating	5719 kWh per year
Water heating	2318 kWh per year

### Potential energy savings by installing insulation

The assessor did not find any opportunities to save energy by installing insulation in this property.

This EPC was created by a qualified energy assessor.

If you are unhappy about your property's energy assessment or certificate, you can complain to the assessor directly.

If you are still unhappy after contacting the assessor, you should contact the assessor's accreditation scheme.

Accreditation schemes are appointed by the government to ensure that assessors are qualified to carry out EPC assessments.

#### Assessor contact details

Assessor's name Michael Quick Telephone 01752 936236

Email <u>mick@techsurveys.co.uk</u>

#### Accreditation scheme contact details

Accreditation scheme Elmhurst Energy Systems Ltd

Assessor ID EES/017498
Telephone 01455 883 250

Email <u>enquiries@elmhurstenergy.co.uk</u>

#### **Assessment details**

Assessor's declaration

Date of assessment

Date of certificate

Type of assessment

No related party
19 June 2020
23 June 2020

RdSAP

Flat 7 Richmond Lodge 1 St. Lawrence Road PLYMOUTH PL4 6HN Energy rating

Valid until: 22 June 2030

Certificate number: 8700-1517-1022-3697-1603

Property type Top-floor flat

Total floor area 165 square metres

#### Rules on letting this property

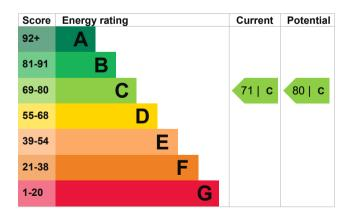
Properties can be rented if they have an energy rating from A to E.

If the property is rated F or G, it cannot be let, unless an exemption has been registered. You can read <u>guidance for landlords on the regulations and exemptions (https://www.gov.uk/guidance/domestic-private-rented-property-minimum-energy-efficiency-standard-landlord-guidance)</u>.

## **Energy efficiency rating for this property**

This property's current energy rating is C. It has the potential to be C.

<u>See how to improve this property's energy performance.</u>



The graph shows this property's current and potential energy efficiency.

Properties are given a rating from A (most efficient) to G (least efficient).

Properties are also given a score. The higher the number the lower your fuel bills are likely to be.

For properties in England and Wales:

This section shows the energy performance for features of this property. The assessment does not consider the condition of a feature and how well it is working.

Each feature is assessed as one of the following:

- very good (most efficient)
- good
- average
- poor
- very poor (least efficient)

When the description says "assumed", it means that the feature could not be inspected and an assumption has been made based on the property's age and type.

Feature	Description	Rating
Wall	Granite or whinstone, as built, insulated (assumed)	Good
Wall	Timber frame, as built, insulated (assumed)	Good
Roof	Pitched, 250 mm loft insulation	Good
Roof	Pitched, insulated (assumed)	Good
Window	Fully double glazed	Good
Main heating	Room heaters, electric	Very poor
Main heating control	Appliance thermostats	Good
Hot water	Electric immersion, off-peak	Poor
Lighting	Low energy lighting in all fixed outlets	Very good
Floor	(another dwelling below)	N/A
Secondary heating	None	N/A

#### Primary energy use

The primary energy use for this property per year is 160 kilowatt hours per square metre (kWh/m2).

Environmental impa property	act of this	This property produces	4.5 tonnes of CO2
This property's current environmental impact rating is D. It has the potential to be D.		This property's potential production	4.5 tonnes of CO2
Properties are rated in a scale from A to G based on how much carbon dioxide (CO2) they produce.		By making the <u>recommend</u> could reduce this property's 0.0 tonnes per year. This wenvironment.	s CO2 emissions by
Properties with an A rating	produce less CO2	CHVII OHIHICHL	
than G rated properties.		Environmental impact rating	gs are based on
An average household produces	6 tonnes of CO2	assumptions about average occupancy and energy use. They may not reflect how energy is consumed by the people living at the property.	

#### How to improve this property's energy performance

Making any of the recommended changes will improve this property's energy efficiency.

If you make all of the recommended changes, this will improve the property's energy rating and score from C (71) to C (80).

Recommendation	Typical installation cost	Typical yearly saving
1. High heat retention storage heaters	£3,600 - £5,400	£310

#### Paying for energy improvements

Find energy grants and ways to save energy in your home. (https://www.gov.uk/improve-energy-efficiency)

# Estimated energy use and potential savings

Estimated yearly energy cost for this property	£1212
Potential saving	£309

The estimated cost shows how much the average household would spend in this property for heating, lighting and hot water. It is not based on how energy is used by the people living at the property.

The estimated saving is based on making all of the recommendations in <u>how to improve this property's energy performance</u>.

For advice on how to reduce your energy bills visit <u>Simple Energy Advice</u> (<a href="https://www.simpleenergyadvice.org.uk/">https://www.simpleenergyadvice.org.uk/</a>).

#### Heating use in this property

Heating a property usually makes up the majority of energy costs.

#### Estimated energy used to heat this property

Space heating	5698 kWh per year
Water heating	2309 kWh per year

### Potential energy savings by installing insulation

The assessor did not find any opportunities to save energy by installing insulation in this property.

This EPC was created by a qualified energy assessor.

If you are unhappy about your property's energy assessment or certificate, you can complain to the assessor directly.

If you are still unhappy after contacting the assessor, you should contact the assessor's accreditation scheme.

Accreditation schemes are appointed by the government to ensure that assessors are qualified to carry out EPC assessments.

#### Assessor contact details

Assessor's name Michael Quick Telephone 01752 936236

Email <u>mick@techsurveys.co.uk</u>

#### Accreditation scheme contact details

Accreditation scheme Elmhurst Energy Systems Ltd

Assessor ID EES/017498
Telephone 01455 883 250

Email <u>enquiries@elmhurstenergy.co.uk</u>

#### **Assessment details**

Assessor's declaration

Date of assessment

Date of certificate

Type of assessment

No related party
19 June 2020
23 June 2020

RdSAP

Studio 1 Richmond Lodge 1 St. Lawrence Road PLYMOUTH PL4 6HN Energy rating

Valid until: 21 June 2030

Certificate number: 0370-2891-6861-2090-8145

Property type Ground-floor flat

Total floor area 24 square metres

#### Rules on letting this property

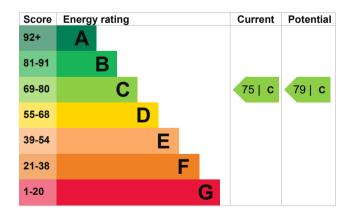
Properties can be rented if they have an energy rating from A to E.

If the property is rated F or G, it cannot be let, unless an exemption has been registered. You can read <u>guidance for landlords on the regulations and exemptions (https://www.gov.uk/guidance/domestic-private-rented-property-minimum-energy-efficiency-standard-landlord-guidance)</u>.

## **Energy efficiency rating for this property**

This property's current energy rating is C. It has the potential to be C.

<u>See how to improve this property's energy</u> performance.



The graph shows this property's current and potential energy efficiency.

Properties are given a rating from A (most efficient) to G (least efficient).

Properties are also given a score. The higher the number the lower your fuel bills are likely to be.

For properties in England and Wales:

This section shows the energy performance for features of this property. The assessment does not consider the condition of a feature and how well it is working.

Each feature is assessed as one of the following:

- very good (most efficient)
- good
- average
- poor
- very poor (least efficient)

When the description says "assumed", it means that the feature could not be inspected and an assumption has been made based on the property's age and type.

Feature	Description	Rating
Wall	Cavity wall, as built, insulated (assumed)	Good
Roof	Flat, insulated (assumed)	Good
Window	Fully double glazed	Good
Main heating	Room heaters, electric	Very poor
Main heating control	Appliance thermostats	Good
Hot water	Electric instantaneous at point of use	Very poor
Lighting	Low energy lighting in all fixed outlets	Very good
Roof	(another dwelling above)	N/A
Floor	Suspended, insulated (assumed)	N/A
Secondary heating	None	N/A

#### Primary energy use

The primary energy use for this property per year is 254 kilowatt hours per square metre (kWh/m2).

# **Environmental impact of this property**

This property's current environmental impact rating is C. It has the potential to be C.

Properties are rated in a scale from A to G based on how much carbon dioxide (CO2) they produce.

Properties with an A rating produce less CO2 than G rated properties.

An average household produces

6 tonnes of CO2

This property produces 1.0 tonnes of CO2

This property's potential production 1.1 tonnes of CO2

By making the <u>recommended changes</u>, you could reduce this property's CO2 emissions by -0.1 tonnes per year. This will help to protect the environment.

Environmental impact ratings are based on assumptions about average occupancy and energy use. They may not reflect how energy is consumed by the people living at the property.

#### How to improve this property's energy performance

Making any of the recommended changes will improve this property's energy efficiency.

If you make all of the recommended changes, this will improve the property's energy rating and score from C (75) to C (79).

Recommendation Typical installation cost Typical yearly saving

1. High heat retention storage heaters £400 - £600 £59

#### Paying for energy improvements

Find energy grants and ways to save energy in your home. (https://www.gov.uk/improve-energy-efficiency)

# Estimated energy use and potential savings

Estimated yearly energy cost for this property	£366
Potential saving	£60

The estimated cost shows how much the average household would spend in this property for heating, lighting and hot water. It is not based on how energy is used by the people living at the property.

The estimated saving is based on making all of the recommendations in <u>how to improve this</u> <u>property's energy performance</u>.

For advice on how to reduce your energy bills visit <u>Simple Energy Advice</u> (<a href="https://www.simpleenergyadvice.org.uk/">https://www.simpleenergyadvice.org.uk/</a>).

#### Heating use in this property

Heating a property usually makes up the majority of energy costs.

#### Estimated energy used to heat this property

Space heating	1019 kWh per year		
Water heating	842 kWh per year		

### Potential energy savings by installing insulation

The assessor did not find any opportunities to save energy by installing insulation in this property.

This EPC was created by a qualified energy assessor.

If you are unhappy about your property's energy assessment or certificate, you can complain to the assessor directly.

If you are still unhappy after contacting the assessor, you should contact the assessor's accreditation scheme.

Accreditation schemes are appointed by the government to ensure that assessors are qualified to carry out EPC assessments.

#### Assessor contact details

Assessor's name Michael Quick Telephone 01752 936236

Email <u>mick@techsurveys.co.uk</u>

#### Accreditation scheme contact details

Accreditation scheme Elmhurst Energy Systems Ltd

Assessor ID EES/017498
Telephone 01455 883 250

Email <u>enquiries@elmhurstenergy.co.uk</u>

#### Assessment details

Assessor's declaration

Date of assessment

Date of certificate

Type of assessment

No related party
19 June 2020
22 June 2020

RdSAP

Studio 2 Richmond Lodge 1 St. Lawrence Road PLYMOUTH PL4 6HN Energy rating

Valid until: 21 June 2030

Certificate number: 8520-6026-7810-5901-1292

Property type Ground-floor flat

Total floor area 19 square metres

#### Rules on letting this property

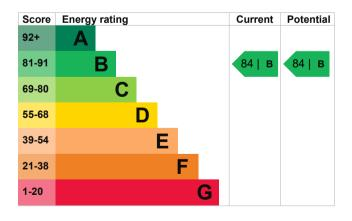
Properties can be rented if they have an energy rating from A to E.

If the property is rated F or G, it cannot be let, unless an exemption has been registered. You can read <u>guidance for landlords on the regulations and exemptions (https://www.gov.uk/guidance/domestic-private-rented-property-minimum-energy-efficiency-standard-landlord-guidance)</u>.

## **Energy efficiency rating for this property**

This property's current energy rating is B. It has the potential to be B.

<u>See how to improve this property's energy</u> performance.



The graph shows this property's current and potential energy efficiency.

Properties are given a rating from A (most efficient) to G (least efficient).

Properties are also given a score. The higher the number the lower your fuel bills are likely to be.

For properties in England and Wales:

This section shows the energy performance for features of this property. The assessment does not consider the condition of a feature and how well it is working.

Each feature is assessed as one of the following:

- very good (most efficient)
- good
- average
- poor
- very poor (least efficient)

When the description says "assumed", it means that the feature could not be inspected and an assumption has been made based on the property's age and type.

Feature	Description	Rating
Wall	Cavity wall, as built, insulated (assumed)	Good
Window	Fully double glazed	Good
Main heating	Room heaters, electric	Very poor
Main heating control	Appliance thermostats	Good
Hot water	Electric instantaneous at point of use	Very poor
Lighting	Low energy lighting in all fixed outlets	Very good
Roof	(another dwelling above)	N/A
Floor	Solid, insulated (assumed)	N/A
Secondary heating	None	N/A

#### Primary energy use

The primary energy use for this property per year is 195 kilowatt hours per square metre (kWh/m2).

Environmental impa property	ect of this	This property produces	0.6 tonnes of CO2
This property's current environmental impact rating is B. It has the potential to be B.		This property's potential production	0.6 tonnes of CO2
Properties are rated in a scale from A to G based on how much carbon dioxide (CO2) they produce.		By making the <u>recommended changes</u> , you could reduce this property's CO2 emissions by 0.0 tonnes per year. This will help to protect the environment.	
Properties with an A rating	oroduce less CO2		
than G rated properties.		Environmental impact ratin assumptions about average	e occupancy and
An average household produces	6 tonnes of CO2	energy use. They may not consumed by the people liv	

#### How to improve this property's energy performance

The assessor did not make any recommendations for this property.

<u>Simple Energy Advice has guidance on improving a property's energy use.</u>
(<a href="https://www.simpleenergyadvice.org.uk/">https://www.simpleenergyadvice.org.uk/</a>)

#### Paying for energy improvements

Find energy grants and ways to save energy in your home. (https://www.gov.uk/improve-energy-efficiency)

## Estimated energy use and potential savings

Estimated yearly energy cost for this property	£226
Potential saving	£0

The estimated cost shows how much the average household would spend in this property for heating, lighting and hot water. It is not based on how energy is used by the people living at the property.

The estimated saving is based on making all of the recommendations in <u>how to improve this</u> <u>property's energy performance</u>.

For advice on how to reduce your energy bills visit <u>Simple Energy Advice</u> (<a href="https://www.simpleenergyadvice.org.uk/">https://www.simpleenergyadvice.org.uk/</a>).

#### Heating use in this property

Heating a property usually makes up the majority of energy costs.

#### Estimated energy used to heat this property

Space heating	286 kWh per year
Water heating	825 kWh per year

### Potential energy savings by installing insulation

The assessor did not find any opportunities to save energy by installing insulation in this property.

This EPC was created by a qualified energy assessor.

If you are unhappy about your property's energy assessment or certificate, you can complain to the assessor directly.

If you are still unhappy after contacting the assessor, you should contact the assessor's accreditation scheme.

Accreditation schemes are appointed by the government to ensure that assessors are qualified to carry out EPC assessments.

#### Assessor contact details

Assessor's name Michael Quick Telephone 01752 936236

Email <u>mick@techsurveys.co.uk</u>

#### Accreditation scheme contact details

Accreditation scheme Elmhurst Energy Systems Ltd

Assessor ID EES/017498
Telephone 01455 883 250

Email <u>enquiries@elmhurstenergy.co.uk</u>

#### **Assessment details**

Assessor's declaration

Date of assessment

Date of certificate

Type of assessment

No related party
19 June 2020
22 June 2020

RdSAP

Studio 4 Richmond Lodge 1 St. Lawrence Road PLYMOUTH PL4 6HN Energy rating

Valid until: 21 June 2030

Certificate number: 0078-2891-6069-2090-5241

Property type Ground-floor flat

Total floor area 17 square metres

#### Rules on letting this property

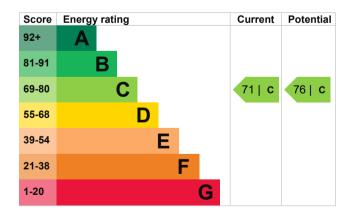
Properties can be rented if they have an energy rating from A to E.

If the property is rated F or G, it cannot be let, unless an exemption has been registered. You can read <u>guidance for landlords on the regulations and exemptions (https://www.gov.uk/guidance/domestic-private-rented-property-minimum-energy-efficiency-standard-landlord-guidance)</u>.

## **Energy efficiency rating for this property**

This property's current energy rating is C. It has the potential to be C.

<u>See how to improve this property's energy performance.</u>



The graph shows this property's current and potential energy efficiency.

Properties are given a rating from A (most efficient) to G (least efficient).

Properties are also given a score. The higher the number the lower your fuel bills are likely to be.

For properties in England and Wales:

This section shows the energy performance for features of this property. The assessment does not consider the condition of a feature and how well it is working.

Each feature is assessed as one of the following:

- very good (most efficient)
- good
- average
- poor
- very poor (least efficient)

When the description says "assumed", it means that the feature could not be inspected and an assumption has been made based on the property's age and type.

Feature	Description	Rating
Wall	Cavity wall, as built, insulated (assumed)	Good
Roof	Flat, insulated (assumed)	Good
Window	Fully double glazed	Good
Main heating	Room heaters, electric	Very poor
Main heating control	Appliance thermostats	Good
Hot water	Electric instantaneous at point of use	Very poor
Lighting	Low energy lighting in all fixed outlets	Very good
Floor	Suspended, insulated (assumed)	N/A
Secondary heating	None	N/A

#### Primary energy use

The primary energy use for this property per year is 381 kilowatt hours per square metre (kWh/m2).

Environmental impa property	act of this	This property produces	1.1 tonnes of CO2
This property's current environmental impact rating is C. It has the potential to be C.		This property's potential production	1.1 tonnes of CO2
Properties are rated in a sc based on how much carbor produce.	n dioxide (CO2) they	By making the <u>recommend</u> could reduce this property's 0.0 tonnes per year. This wenvironment.	s CO2 emissions by
Properties with an A rating	produce less CO2		
than G rated properties.		Environmental impact rating assumptions about average	•
An average household produces	6 tonnes of CO2	energy use. They may not consumed by the people liv	

#### How to improve this property's energy performance

Making any of the recommended changes will improve this property's energy efficiency.

If you make all of the recommended changes, this will improve the property's energy rating and score from C (71) to C (76).

Recommendation Typical installation cost Typical yearly saving

1. High heat retention storage heaters £400 - £600 £75

#### Paying for energy improvements

Find energy grants and ways to save energy in your home. (https://www.gov.uk/improve-energy-efficiency)

# Estimated energy use and potential savings

Estimated yearly energy cost for this property	£392
Potential saving	£75

The estimated cost shows how much the average household would spend in this property for heating, lighting and hot water. It is not based on how energy is used by the people living at the property.

The estimated saving is based on making all of the recommendations in <u>how to improve this</u> <u>property's energy performance</u>.

For advice on how to reduce your energy bills visit <u>Simple Energy Advice</u> (<a href="https://www.simpleenergyadvice.org.uk/">https://www.simpleenergyadvice.org.uk/</a>).

#### Heating use in this property

Heating a property usually makes up the majority of energy costs.

#### Estimated energy used to heat this property

Space heating	1204 kWh per year	
Water heating	820 kWh per year	

### Potential energy savings by installing insulation

The assessor did not find any opportunities to save energy by installing insulation in this property.

This EPC was created by a qualified energy assessor.

If you are unhappy about your property's energy assessment or certificate, you can complain to the assessor directly.

If you are still unhappy after contacting the assessor, you should contact the assessor's accreditation scheme.

Accreditation schemes are appointed by the government to ensure that assessors are qualified to carry out EPC assessments.

#### Assessor contact details

Assessor's name Michael Quick Telephone 01752 936236

Email <u>mick@techsurveys.co.uk</u>

#### Accreditation scheme contact details

Accreditation scheme Elmhurst Energy Systems Ltd

Assessor ID EES/017498
Telephone 01455 883 250

Email <u>enquiries@elmhurstenergy.co.uk</u>

#### **Assessment details**

Assessor's declaration

Date of assessment

Date of certificate

Type of assessment

No related party
19 June 2020
22 June 2020

RdSAP

Studio 5 Richmond Lodge 1 St. Lawrence Road PLYMOUTH PL4 6HN Energy rating

Valid until: 22 June 2030

Certificate number: 0574-2801-7660-2590-6705

Property type Top-floor flat

Total floor area 17 square metres

#### Rules on letting this property

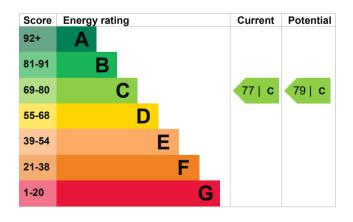
Properties can be rented if they have an energy rating from A to E.

If the property is rated F or G, it cannot be let, unless an exemption has been registered. You can read <u>guidance for landlords on the regulations and exemptions (https://www.gov.uk/guidance/domestic-private-rented-property-minimum-energy-efficiency-standard-landlord-guidance)</u>.

## Energy efficiency rating for this property

This property's current energy rating is C. It has the potential to be C.

<u>See how to improve this property's energy performance.</u>



The graph shows this property's current and potential energy efficiency.

Properties are given a rating from A (most efficient) to G (least efficient).

Properties are also given a score. The higher the number the lower your fuel bills are likely to be.

For properties in England and Wales:

This section shows the energy performance for features of this property. The assessment does not consider the condition of a feature and how well it is working.

Each feature is assessed as one of the following:

- very good (most efficient)
- good
- average
- poor
- very poor (least efficient)

When the description says "assumed", it means that the feature could not be inspected and an assumption has been made based on the property's age and type.

Feature	Description	Rating
Wall	Granite or whinstone, as built, insulated (assumed)	Good
Wall	Timber frame, as built, insulated (assumed)	Very good
Roof	Pitched, insulated (assumed)	Good
Window	Fully double glazed	Good
Main heating	Room heaters, electric	Very poor
Main heating control	Appliance thermostats	Good
Hot water	Electric instantaneous at point of use	Very poor
Lighting	Low energy lighting in all fixed outlets	Very good
Floor	(another dwelling below)	N/A
Secondary heating	None	N/A

#### Primary energy use

The primary energy use for this property per year is 303 kilowatt hours per square metre (kWh/m2).

# **Environmental impact of this property**

This property's current environmental impact rating is C. It has the potential to be C.

Properties are rated in a scale from A to G based on how much carbon dioxide (CO2) they produce.

Properties with an A rating produce less CO2 than G rated properties.

An average household produces

6 tonnes of CO2

This property produces 0.9 tonnes of CO2

This property's potential production 0.9 tonnes of CO2

By making the <u>recommended changes</u>, you could reduce this property's CO2 emissions by 0.0 tonnes per year. This will help to protect the environment.

Environmental impact ratings are based on assumptions about average occupancy and energy use. They may not reflect how energy is consumed by the people living at the property.

#### How to improve this property's energy performance

Making any of the recommended changes will improve this property's energy efficiency.

If you make all of the recommended changes, this will improve the property's energy rating and score from C (77) to C (79).

Recommendation Typical installation cost Typical yearly saving

1. High heat retention storage heaters £400 - £600 £37

#### Paying for energy improvements

Find energy grants and ways to save energy in your home. (https://www.gov.uk/improve-energy-efficiency)

# Estimated energy use and potential savings

Estimated yearly energy cost for this property	£308
Potential saving	£38

The estimated cost shows how much the average household would spend in this property for heating, lighting and hot water. It is not based on how energy is used by the people living at the property.

The estimated saving is based on making all of the recommendations in <a href="https://how.to.improve.this.org/">how to improve this property's energy performance.</a>

For advice on how to reduce your energy bills visit <u>Simple Energy Advice</u> (<a href="https://www.simpleenergyadvice.org.uk/">https://www.simpleenergyadvice.org.uk/</a>).

#### Heating use in this property

Heating a property usually makes up the majority of energy costs.

#### Estimated energy used to heat this property

Space heating	742 kWh per year
Water heating	819 kWh per year

### Potential energy savings by installing insulation

The assessor did not find any opportunities to save energy by installing insulation in this property.

This EPC was created by a qualified energy assessor.

If you are unhappy about your property's energy assessment or certificate, you can complain to the assessor directly.

If you are still unhappy after contacting the assessor, you should contact the assessor's accreditation scheme.

Accreditation schemes are appointed by the government to ensure that assessors are qualified to carry out EPC assessments.

#### Assessor contact details

Assessor's name Michael Quick Telephone 01752 936236

Email <u>mick@techsurveys.co.uk</u>

#### Accreditation scheme contact details

Accreditation scheme Elmhurst Energy Systems Ltd

Assessor ID EES/017498
Telephone 01455 883 250

Email <u>enquiries@elmhurstenergy.co.uk</u>

#### **Assessment details**

Assessor's declaration

Date of assessment

Date of certificate

Type of assessment

No related party
19 June 2020
23 June 2020

RdSAP