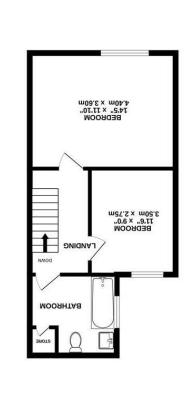




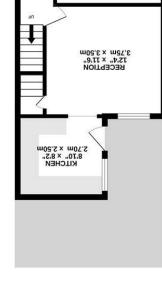
TOTAL FLOOR ARER: 980 sq.ft. (91.0 sq.m.) approx

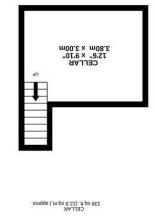
RECEPTION ROOM 3.90m x 3.40m













15T FLOOR 415 sq.ft. (38.6 sq.m.) approx.

426 sq.ft. (39.6 sq.m.) approx



For directions: CH41 9BZ. Easy walk to the station for Liverpool at the bottom of the road as well as for buses and town centre.



These particulars, whilst believed to be accurate are set out as a general outline only for guidance and do not constitute and part of an offer or contract. Intending purchasers should not rely on them as statements or representation of fact, but must satisfy themselves by inspection or otherwise as to their accuracy. No person in this firm's employment has the authority to make or give any representation or warranty in respect of this property. We have not tested any services nor appliances and cannot give any assurances or warranties as to their condition or reliability. All measurements are approximate having been taken with worldwide an electronic measuring device.





