THOMAS BROWN ESTATES



17 Malvern Road, Orpington, BR6 9HA

- 4 Double Bedroom Semi-Detached Chalet Property
- Well Located for Chelsfield Station & Locals Schools

Asking Price: £680,000

- Deceptively Spacious (1464 sqft)
- 2 Bathrooms, 93' Rear Garden












Property Description

Thomas Brown Estates are delighted to offer this immaculately presented and deceptively spacious (1464 sqft) four double bedroom two bathroom semi-detached chalet property, located on a quiet tree lined residential road in South Orpington. The property is situated within easy walking distance to Chelsfield Station and within dose proximity to many sought after schools such as St. Olaves Grammar School and The Highway Primary School. The accommodation on offer comprises: large 19'5 entrance hallway, lounge that is open plan to the 22' dining room with direct access to the rear garden, kitchen, bathroom, WC, lean to and two double bedrooms to the ground floor. To the first floor is a landing/study area, two further double bedrooms and a family bathroom with separate bath and shower. Externally there is a rear garden of approx. 93' mainly laid to lawn with a large patio perfect for entertaining and al fres co dining, 24'9 tandem garage to the side and a driveway to the front for numerous vehicles. STPP the property could be extended further across the rear as many others have done in the local area. Malvem Road is well located for local schools, shops, bus routes, Orpington High Street and local shops, and Chelsfield mainline station. Please call Thomas Brown Estates to arrange an appointment to view to fully appreciate the floorspace and quality of accommodation and location on offer. Please note the property is owned by a member of staff at Thomas Brown Estates.









ENTRANCE HALL 19' 05" x 13' 02" (5.92m x 4.01m) (measured at maximum) Double glazed

LOUNGE

KITCHEN

tiles.

BEDROOM

BEDROOM

radiator. BATHROOM

to front, carpet, radiator.

side, tiled walls, carpet, radiator.

vinyl flooring. IFAN-TO

DINING ROOM

composite door to front, triple glazed window to side, storage cupboard, understairs cupboard, shoe cupboard, carpet, two radiators.

14' 11" x 12' 0" (4.55m x 3.66m) (open plan to dining room) Carpet, radiator.

22'0" x 8'11" (6.71m x 2.72m) Double glazed opaque door to side, two

11'02" x 8'02" (3.4m x 2.49m) Range of matching wall and base units with worktops over, double stainless steel sink and drainer, cooker to stay, space for fridge/freezer, space for washing machine, triple glazed window to side,

11'07" x 3'10" (3.53m x 1.17m) Space for tumble dryer, double glazed door to rear, double glazed windows to side, double glazed panel to front, carpet

13' 05" x 9' 11" (4.09m x 3.02m) Two fitted wardrobes, triple glazed window

11'06" x 9'05" (3.51m x 2.87m) Triple glazed bay window to front, carpet,

Wash hand basin, bath, storage cupboard, triple glazed opaque window to

double glazed sliding doors to rear, carpet, two radiators.

SEPARATE WC Low level WC, triple glazed opaque window to side, carpet.

STAIRS TO FIRST FLOOR LANDING

Access to eaves storage, space for study desk, Velux style window, carpet.

BEDROOM

11'11" x 9'08" (3.63m x 2.95m) Double glazed French doors to rear, carpet, radiator.

BEDROOM

11' 11" x 8' 02" (3.63m x 2.49m) Triple glazed window to front, carpet, radiator.

BATHROOM

Low level WC, wash hand basin, bath, shower cubicle, triple glazed opaque window to side, part tiled walls, carpet, radiator.

OTHER BENEFITS INCLUDE:

GARDEN 93'0" x 31'0" (28.35m x 9.45m) Patio area with rest laid to lawn, mature shrubs and flowerbeds.

TANDEM GARAGE

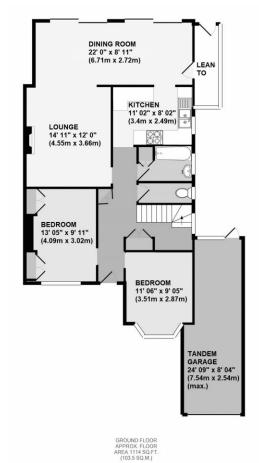
24'09" x 8'04" (7.54m x 2.54m) (measured at maximum) Up and over door to front, power and light, double glazed opaque door to rear, double glazed opaque panel to rear.

OFF STREET PARKING Drive for 2-3 vehicles, mature shrubs.

DOUBLE AND TRIPLE GLAZING

CENTRAL HEATING SYSTEM

POINTS TO NOTE (DURING CURRENT OWNERSHIP): -Main pitched roof retiled -All flat roofs replaced -All windows and doors replaced-triple glazed windows to main house, double glazed to lean to and garage -Majority of radiators replaced -All soffits, facia boards and guttering replaced -New fuse boards in property and garage -Majority of carpets replaced and rooms decorated in last 3 years -2024- Externally de cora ted

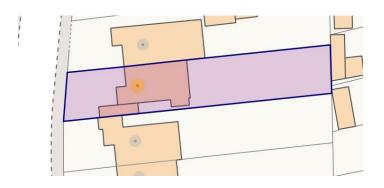




z

1ST FLOOR APPROX. FLOOR AREA 349 SQ.FT. (32.5 SQ.M.)

TOTAL APPROX. FLOOR AREA 1464 SQ.FT. (136.0 SQ.M.) White every attreme has been rade to ensure the accuracy of the floor pion contrahed here, measuremen of doors, windows, rooms and any other litems are approximate and no responsibility is taken for any error mission, or mis-statement. The pian is for lituatistive purposes only and should be used as such by any prospective purchaser. The services, systems and applications shown have not been tested and no guarant as to the what Weithory CO(10)



Construction: Standard Council Tax Band: E Tenure: Freehold

	Current	Potentia
Very energy efficient - lower running costs		
(92+) A		
(81-91)		
(69-80)		7 9
(55-68)	62	
(39-54)	30.5	
(21-38)		
(1-20)	G	
Not energy efficient - higher running costs		
England & Wales	EU Directiv 2002/91/E	

No statement in these details is to be relied upon as representation of fact, and purchasers should satisfy themselves by inspection or otherwise as to the accuracy of the statements contained within. These details do not constitute any part of any offer or contract. Thomas Brown Estates and their employees and agents do not have any authority to give warranty or representation whatsoever in respect of this property. These details and all statements herein are provided without any responsibility on the part of Thomas Brown Estates or the vendors.

Thomas Brown Estates have not tested the equipment or central heating system mentioned in these particulars and the purchasers are advised to satisfy themselves as to the working order and condition.

Measurements: Great care is taken when measuring, but measurements should not be relied upon for ordering carpets, equipment, etc. The Laws of copyright protect this material. The Owner of the copyright is Thomas Brown Estates. This property sheet for ms part of our database, and is protected by the database right and copyright laws. No unauthorised copying or distribution without permission.

Registered Office: Lawrence & Co, 94 Brook Street, Erith, D A8 1JF. Registered in England no. 6048974

285 High Street Orpington Kent BR6 0NN www.thomasbrownestates.co.uk sales@thomasbrownestates.co.uk 01689 884444 Telephones Manned: Mon-Fri: 8am – 8pm Sat: 8am – 5pm Sun: 10am – 4pm

