









## The Old Racecourse, Lewes

### The Oaks

Formally part of the original Indicator Building The Oaks is a well-presented detached family home. The ground floor offers versatile living accommodation with a dual aspect living room overlooking the front and rear of the property complete with a wood burning stove and doors opening on to the garden. Sliding doors open through into a further reception room which can be used as a separate space or extension of the living space. There is also another room on the ground floor which could be a further reception room, office space or bedroom. Large kitchen / breakfast room with modern fitted kitchen, granite worktops, walk in pantry, windows overlooking the rear garden and door opening on to rear terrace. Accessed from the main hall is a useful utility room and downstairs w/c.

Doors from first floor landing to four good size bedrooms which in multiple directions enjoy various far reaching views across The Old Race Course, over The South Downs and towards Lewes. There is a family bathroom off the hall and en-suite shower to the main bedroom.

Outside there are well apportioned front and rear gardens with a selection of mature trees and plants. The main garden is laid to lawn with a further patio terrace ideal for entertaining. Driveways to both sides of the property offer parking for multiple vehicles.

### The Studio

Positioned opposite the entrance to The Oaks, The Studio has an elevated entrance and offers contemporary loft style living. With architecturally designed vaulted ceilings, bespoke lighting and high-level windows the living space is very impressive. The open living space has timber fitted kitchen and dinning area to one side and opens through to a central sitting area and work space to the far end. All three bedrooms have high ceilings and sliding doors from the main hall. The bathroom can be accessed from the hall or bedroom and offers an indulgent space with dressing area, bathroom, and toilet all of which can also be accessed from the exterior of the building.

Our client also owns the stables next to The Studio as well as various parcels of land which could also be purchased by separate negotiations. Further details available on request.

















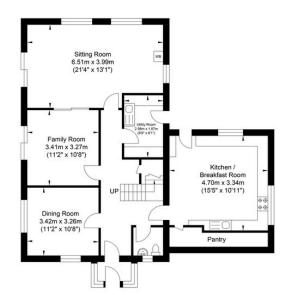
# The Old Racecourse, Lewes

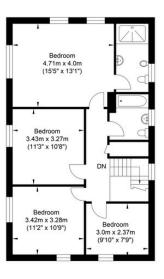
### Lewes old Racecourse

With racing recorded as early as the 1700's the last race at Lewes was documented in 1964. Set in an elevated position on the outskirts of Lewes the location is perfect for those seeking a semi-rural lifestyle without wanting to feel isolated. Ideal for walkers and cyclists with footpaths heading straight on to The Southdowns. For commuting the road links in and out of town are easy as is access to local bus routes or mainline train station.

#### Location

Lewes is the county town of East Sussex, nestled within the South Downs National Park, with a direct fast train service to London. The station offer links to London in just over an hour and Brighton in under 20 minutes. The town offers an excellent range of shops including 2 prime supermarkets, Waitrose and Tesco, along with a variety of independent medieval and Georgian high street shops. Depot Cinema is a new state of the art three screen community cinema screening a variety of new releases, documentaries, classics & films for all the family. Additionally, Lewes offers a wide range of popular cafe's, old inns and restaurants as well as a farmers market held the first weekend of every month. The internationally recognised Glyndebourne Opera House is located approx 4 miles from Lewes. High quality sports facilities including Pool, Track, Tennis as well as County and Regional teams representing Football, Rugby, Cricket and Hockey offering great opportunities for adults and children alike. Highly regarded infant and primary schools are an easy walk as are Priory Secondary School, Sussex Downs College and Lewes Old Grammar School.

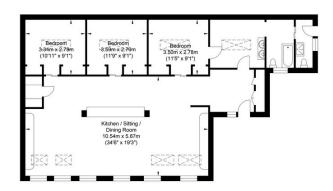






Ground Floor Approximate Floor Area 1043.77 sq ft (96.97 sq m) First Floor Approximate Floor Area 775.32 sq ft (72.03 sq m)

Approximate Gross Internal Area = 169.0 sq m / 1819.10 sq ft Illustration for identification purposes only, measurements are approximate, not to scale.



Approximate Floor Area 1287.04 sq ft (119.57 sq m)



Approximate Gross Internal Area = 119.57 sq m / 1287.04 sq ft Illustration for identification purposes only, measurements are approximate, not to scale.

Agents Notes

Tenure - Freehold Council Tax Band - F













These details have been produced in good faith and are believed to be accurate based upon the information supplied but they are not intended to form part of a contract. All statements contained in these particulars as to this property are made without responsibility on the part of Oakley, the vendors or lessors and are NOT to be relied on as statements or representations of fact. Any intending purchasers must satisfy themselves by inspection or otherwise as to the correctness of each of the statements contained in these particulars. The vendors, Oakley and any person who work in their employment do not have any authority to make or give any representation or warranty. The floor plan is for illustrative purposes only and the accuracy cannot be relied upon or guaranteed and no responsibility is taken for an error, omission or mis-statement. The total floor area shown has been taken from the EPC.



Your Sussex Property Expert

Lewes Property Hub
01273 487 444
14a High Street, Lewes BN7 2LN
www.oakleyproperty.com
lewes@oakleyproperty.com

We also have offices in: Shoreham by Sea Brighton & Hove The London Office



A new way of marketing property

Get in touch to book a viewing or valuation of your own property

