Long Lane

Hillingdon • Middlesex • UB10 9EW Offers In Excess Of: £350,000



coopers est 1986

Long Lane

Hillingdon • Middlesex • UB10 9EW

A one bedroom apartment is located in the soughtafter gated development of Westgate Court on Long Lane, a desirable area in Hillingdon within walking distance of local shops and Hillingdon's Metropolitan/Piccadilly line train station. Accessed through a communal entryphone system into a shared hallway, the property features a spacious entrance hallway leading to a 27-foot kitchen/living room, a utility/store, a 14-foot bedroom, and a family bathroom. Outside, the property benefits from allocated parking and a private terrace.

One bedroom apartment

Ground floor

Recently built

Gated development

27ft kitchen/living room

Utility store

14ft bedroom

Modern bathroom

Private terrace

Allocated parking

These particulars are intended as a guide and must not be relied upon as statements of fact. Your attention is drawn to the Important Notice on the last page.













Property

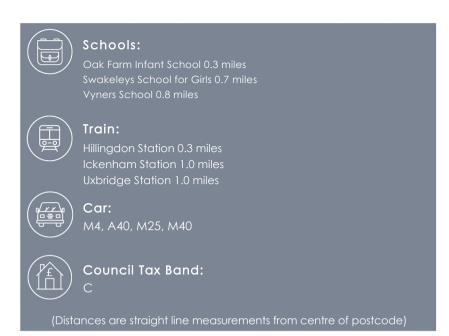
A luxury one bedroom apartment situated within a modern, sought after, gated development that is just a short walk from Hillingdon tube station. The property is accessed via a communal entryphone system that leads into a communal hallway. The property comprises spacious entrance hallway with doors leading to the 27ft kitchen/living room, utility/store, 14ft bedroom and family bathroom.

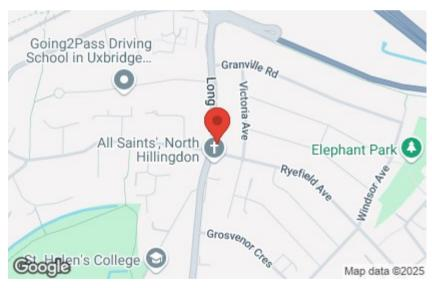
Outside

The property includes an allocated parking space, a private terrace, and access to communal gardens.

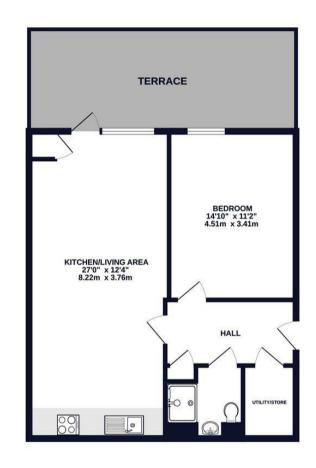
Location

Westgate Court, Long Lane is one of Hillingdon's most sought after locations, offering access to a number of local amenities including local shops, doctors, hairdressers and opticians. Hillingdon's Metropolitan/Piccadilly line train station (5 minute walk) will take you to central London within 35 minutes. The A40/ M40 with its links to London and the Home Counties are a short drive away along with Uxbridge Town centre with is multitude of shopping facilities, bars and restaurants.





GROUND FLOOR 629 sq.ft. (58.5 sq.m.) approx.





TOTAL FLOOR AREA: 629 sq.ft. (58.5 sq.m.) approx.

Whilst every attempt has been made to ensure the accuracy of the floorpian contained here, measurement of doors, verdiows, rooms and any other flems are approximate and no responsibility is taken for any erroression or mis-statement. This plan is for illustrative purposes only and should be used as such by any prospective purchase. The services is observed and accidings shown have no been tested and not be prospected to purchase. The services, so vesters and accidings shown have not been tested and not





01895 230 103

109 Hillingdon Hill, Hillingdon Village, Middlesex, UB10 0JQ

hillingdon@coopersresidential.co.uk

CoopersResidential.co.uk



Important Notice: These particulars, whilst believed to be accurate are set out as a general outline only for guidance and do not constitute any part of an offer or contract. Intending purchasers should not rely on them as statements or representation of fact, but must satisfy themselves by inspection or otherwise has the authority to make or give any representation or warranty in respect of the property.