

PROPERTY SUMMARY

Located in a very popular area of Tempest near Waterlooville and offered with no forward chain we are delighted to offer for sale this impressive 3 bedroom detached house in Edgefield Grove. The property has undergone significant improvement by the current owners and internal viewings are very strongly advised. The property boasts 3 first floor bedrooms with en-suite facilities to the master bedroom, refitted family bathroom, large lounge, newly fitted kitchen/breakfast room, sun lounge, additional WC, utility and a self contained salon/office. Externally there is considerable off road parking and a garden to the rear. Early viewing is advised and can be arranged by contacting us as sole agents.














ENTRANCE HALL Door to front, radiator, doors to:

WC Window to front aspect, radiator, WC, hand wash basin with cupboard under, sensor lighting, part panelled walls.

LOUNGE 17' 08" x 13' 01" (5.38m x 3.99m) Window to front aspect, radiator, under stair cupboard, stairs to first floor, double doors to:

KITCHEN/DINER 17' 07" x 9' 11" (5.36m x 3.02m) Window to rear aspect, radiator, range of fitted cupboards, units and work surfaces with ceramic double bow I sink unit and mixer tap, plumbing for washing machine or dishwasher, space for American style fridge freezer, opening to sun lounge, door to:

UTILITY ROOM 8' 06" x 5' 05" (2.59m x 1.65m) Range of cupboards, units and work surfaces, plumbing for washing machine, under unit lighting, door to garage.

SUNLOUNGE 10' 02" x 6' 10" ($3.1m \times 2.08m$) Windows to both sides and rear, double doors to garden, light and pow er.

SALON/OFFICE 9' 06" x 8' 02" (2.9m x 2.49m) Window and door to rear garden, radiator, light and pow er, running w ater.

FIRST FLOOR Landing - Window to side aspect, storage cupboard, access to loft, doors to:

BEDROOM 1 14' 04" max x 11' 04" max (4.37m x 3.45m) Window to rear aspect, radiator, fitted w ardrobes, door to:

ENSUITE Window to rear aspect, radiator, show er cubicle, hand wash basin, WC.

BEDROOM 2 11' 05" x 9' 07" (3.48m x 2.92m) Window to front aspect, radiator, built in wardrobe.

BEDROOM 3 8' 09" x 6' 10" (2.67m x 2.08m) Window to front aspect, radiator.

BATHROOM Window to side aspect, radiator, panelled bath, hand wash basin with cupboard under, WC, majority panelled surround.

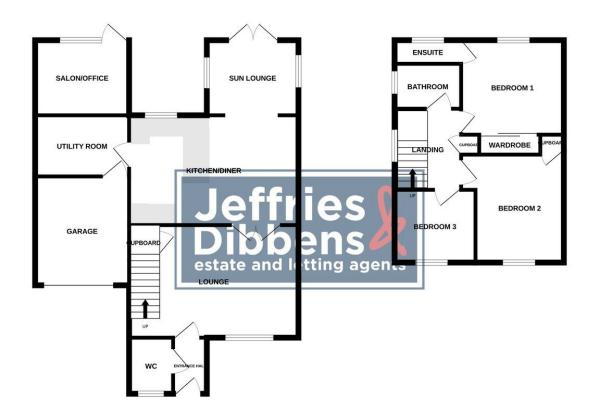
OUTSIDE Front - Block paved drivew ay providing considerable off road parking and leading to:

GARAGE 10' 11" x 8' 07" (3.33m x 2.62m) Electric door, light and pow er, personal door to utility room.

REAR GARDEN Mostly laid to law n with patio area, side access, light and pow er, shed, hot tub, access to salon.

GROUND FLOOR

1ST FLOOR

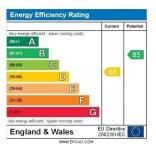


Whits every attempt has been made to ensure the accuracy of the floorplan contained here, measurements of doors, windows, norms and any other terms are approximate and no responsibility is taken for any error, any error, prospective purchaser. The services, systems and applicance show have not been tested and no guarante as to their operability or efficiency can be given. Made with Metropix 62024 LOCAL AUTHORITY Havant Borough Council

TENURE Freehold

COUNCIL TAX BAND Band D

VIEWINGS By prior appointment only



Agents Note: Whilst every care has been taken to prepare these particulars, they are for guidance purposes only. All measurements are approximate and are for general guidance purposes only and whilst every care has been taken to ensure their accuracy, they should not be relied upon and potential buyers/tenants are advised to recheck the measurements



OFFICE ADDRESS 226 London Road, Waterlooville, Hampshire, PO7 7HP CONTACT 023 9223 1100 waterlooville@jeffries.co.uk www.jdea.co.uk