

Jolin, Skelton Crescent, Market Weighton, YO43 3EB

• Two bedroom detached bungalow • Beautifully presented throughout • Kitchen/Diner • Spacious living room • Two good sized double bedrooms • Modern family bathroom • Integral garage and store • Enclosed rear garden • Off street parking • EPC = D

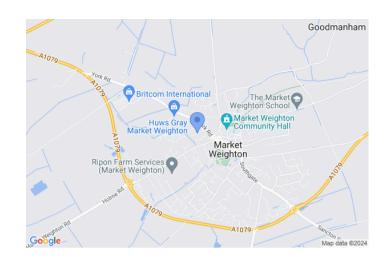
## Guide Price £223,000

If you are a first time buyer, investor or someone looking to downsize then look no further as this beautifully maintained two bedroom detached bungalow may just be for you. Located in the popular market town of Market Weighton only a short walk from the high street and all of it amenities, this property is sure to attract interest, so an early viewing is highly recommended.

As you enter the property you find yourself in a spacious hallway with a storage cupboard to your right, an ideal space for storing coats and shoes. Two good sized double bedrooms follow as well as a modern family bathroom comprising a walk in shower, bathtub, hand basin with vanity unit below and storage above, as well as a low level w/c.

At the end of the hall is a spacious and bright living room with a fireplace to its centre. The kitchen lies adjacent. A U-shaped worktop with ample storage above and below comprises a one and a half bowl ceramic sink with drainer, induction hob, electric oven and grill and space for a washing machine and a slimline dishwasher. Additionally, there is room for a dining table and chairs as well as a large fridge freezer.

Externally, there is a private, enclosed rear garden and off street parking to the front of the property. Access to the garden is available via both the front of the property and the kitchen. Additionally, the loft is partially boarded providing an ideal space for storage and can be accessed via a drop down ladder.





**ENCLOSED REAR GARDEN** 







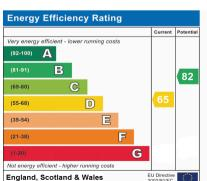


R M English Ltd, 2 Railway Street, Pocklington, YO42 2QZ Tel: 01759 303202

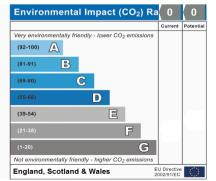








Reference: 1876



Viewing strictly by appointment

**Tenure** Freehold

Council Tax Band C

Local Authority East Riding of Yorkshire Council

Services All mains services.









## **Ground Floor**

Approx. 99.7 sq. metres (1073.2 sq. feet)



Total area: approx. 99.7 sq. metres (1073.2 sq. feet)

The total SqFt shown can include Garages & Outbuildings.
Plan produced using PlanUp.

## Jolin

## Disclaimer

R M English, their clients and any joint agents give notice that: 1: They are not authorised to make or give any representations or warranties in relation to the property either here or elsewhere, either on their own behalf or on behalf of their client or otherwise. They assume no responsibility for any statement that may be made in these particulars. These particulars do not form part of any offer or contract and must not be relied upon as statements or representations of fact. 2: Any areas, measurements or distances are approximate. The text, photographs and plans are for guidance only and are not necessarily comprehensive. It should not be assumed that the property has all necessary planning, building regulations or other consents and R M English have not tested any services, equipment or facilities. Purchasers must satisfy themselves by inspection or otherwise.