

# Ellerbank, Ellerigg Road, Ambleside, Cumbria, **LA22 9EU**

This attractive and substantial 4 bedroomed, 2 bathroomed south facing stone built semi detached home is superbly placed sitting quietly above the village yet within a short stroll of all of Ambleside's amenities and offers superb fell access alongside some lovely views. Welcoming as a family home, peaceful as a weekend retreat and stunning as a holiday let, Ellerbank offers something for everyone.

£750,000

### **Quick Overview**

Welcoming 4 bedroomed semi detached home 2 Reception Rooms and 2 bathrooms. Quiet location just a short stroll from central Ambleside

Lovely south facing home of character A variety of walks accessible from the

Attractive stone and slate property. Gardens front and rear.

Delightful views in a private setting. Peaceful setting

Superfast Broadband 68 Mbps available\*











Sitting Room



Sitting Room



Lounge



Dining Area

### What3Words ///baked.fingertip.unzips

Description This attractive and substantial four bedroomed, two bathroomed south facing stone built semi detached home is superbly placed sitting quietly above the village yet within a short stroll of all of Ambleside's amenities and offers superb fell access alongside some lovely views. Welcoming as a family home, peaceful as a weekend retreat and stunning as a holiday let, Ellerbank offers something for everyone.

Nicely tucked away at the head of the cul de sac, this wonderful home has an interesting history and was featured in "Once a Week" a popular British literary magazine in 1860 in an article discussing the cost of building in that era. The present pair of semi detached houses were actually built by a Mr Arthur Jackson as four cottages in two pairs, and the article goes on to state that "the walls are two feet thick and may stand for centuries. The foundations are on excavated rock. The roofs are Coniston slate and the corner stones are from the Rydal quarry......A more durable kind of property can hardly be." And the cost of construction? Including the lavish modern convenience of "a privy with a patent water-closet apparatus" the cost was £117 per dwelling. The article goes on to point out that houses of lesser quality were being built in Ambleside for £60 per house - so this was something special even then.

Ellerbank then was once two cottages, divided by the stone wall which today separates the entrance hallway from what is now a superb family kitchen. Wonderfully light due to the south facing bay window with ample space for dining with family and friends, this room is surely the centre of the home. Having a shelved alcove and a fireplace with a multi-fuel burning stove set upon a stone hearth. On the other side of the hallway is an equally sunny lounge, also south facing with a multi-fuel cast iron stove set upon a stone hearth, with a further sitting room/games room or snug behind, accessed from the kitchen area. There is scope to combine the lounge with this sitting room to create a stunning through room. Whilst currently utilised as a games room, this sitting room would make a superb home office for those fortunate enough to be able to both live and work in such adorable surroundings, having a Heta multi-fuel stove set upon a stone hearth and door providing access to the rear garden.

Accommodation (with approximate dimensions) **Covered Porch** 

**Entrance Hall** 

Lounge 12' 9" x 11' 5" (3.91m x 3.48m)

Family Kitchen 24' 7" x 16' 8" (7.50m into bay x 5.1m max)

Dining Area

Kitchen Area

Sitting Room/Snug 16' 11" x 10' 4" (5.18m x 3.15m)

First Floor

Landing

Bedroom 1 16' 8" x 10' 11" (5.10m x 3.35m max) En Suite Shower Room

House Bathroom

Bedroom 2 11' 1" x 7' 8" (3.40m x 2.36m)

Bedroom 3 11' 1" x 8' 7" (3.38m x 2.64m)

Bedroom 4 11' 1" x 10' 7" (3.38m max x 3.23m max)

### Outside

Garden The property enjoys a tiered garden with raised seating area to the rear to enjoy a morning coffee, or perhaps a glass of something cool at the end of the day whilst taking in the views towards the Parish church steeple and the surrounding fells. CARE TO BE TAKEN ON THE STEPS WHEN VIEWING. Also having a large patio with wonderful views and a larger principle lawn to the front, on the southern side of the property. There is an outside light, a covered log store and an outdoor tap.

Store 13' 5" x 7' 10" (4.10m average x 2.40m) With light and power.

Utility 6' 6" x 4' 11" (2.00m x 1.50m) With light, power and plumbing for a washing machine. Also housing the Vaillant boiler for gas central heating and a Heatrae Sadia for hot water.

Outside WC 5' 10" x 3' 7" (1.80m x 1.10m)

Parking The roadside car parking is such that it would be very unusual for anyone other than the residents of these two semi's to use it.

Services This property is connected to mains gas, electricity, water and drainage.



Bedroom 1



Bedroom 3



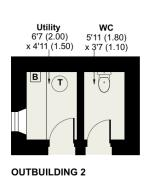
Front garden

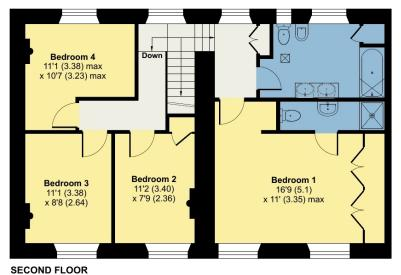


Patio

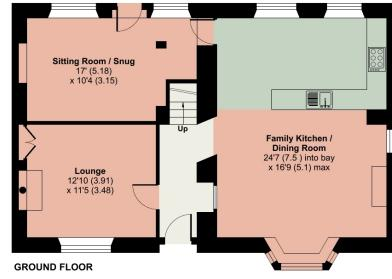
Approximate Area = 1612 sq ft / 149.7 sq m Outbuildings = 193 sq ft / 17.9 sq m Total = 1805 sq ft / 167.6 sq m For identification only - Not to scale













Floor plan produced in accordance with RICS Property Measurement Standards incorporating International Property Measurement Standards (IPMS2 Residential). @ntchecom 2023. Produced for Hackney & Leigh. REF: 962550

### Property Information:

Council Tax Westmorland and Furness District Council - Band F

#### Tenure Freehold

Energy Performance Certificate The full Energy Performance Certificate is available on our website and also at any of our offices.

Viewings Strictly by appointment with Hackney & Leigh Ambleside Office.



# Ellerbank, Ellerigg Road, Ambleside, Cumbria, **LA22 9EU**

This attractive and substantial 4 bedroomed, 2 bathroomed south facing stone built semi detached home is superbly placed sitting quietly above the village yet within a short stroll of all of Ambleside's amenities and offers superb fell access alongside some lovely views. Welcoming as a family home, peaceful as a weekend retreat and stunning as a holiday let, Ellerbank offers something for everyone.

£750,000

### **Quick Overview**

Welcoming 4 bedroomed semi detached home 2 Reception Rooms and 2 bathrooms. Quiet location just a short stroll from central Ambleside

Lovely south facing home of character A variety of walks accessible from the

Attractive stone and slate property. Gardens front and rear.

Delightful views in a private setting. Peaceful setting

Superfast Broadband 68 Mbps available\*











Sitting Room



Sitting Room



Lounge



Dining Area

### What3Words ///baked.fingertip.unzips

Description This attractive and substantial four bedroomed, two bathroomed south facing stone built semi detached home is superbly placed sitting quietly above the village yet within a short stroll of all of Ambleside's amenities and offers superb fell access alongside some lovely views. Welcoming as a family home, peaceful as a weekend retreat and stunning as a holiday let, Ellerbank offers something for everyone.

Nicely tucked away at the head of the cul de sac, this wonderful home has an interesting history and was featured in "Once a Week" a popular British literary magazine in 1860 in an article discussing the cost of building in that era. The present pair of semi detached houses were actually built by a Mr Arthur Jackson as four cottages in two pairs, and the article goes on to state that "the walls are two feet thick and may stand for centuries. The foundations are on excavated rock. The roofs are Coniston slate and the corner stones are from the Rydal quarry......A more durable kind of property can hardly be." And the cost of construction? Including the lavish modern convenience of "a privy with a patent water-closet apparatus" the cost was £117 per dwelling. The article goes on to point out that houses of lesser quality were being built in Ambleside for £60 per house - so this was something special even then.

Ellerbank then was once two cottages, divided by the stone wall which today separates the entrance hallway from what is now a superb family kitchen. Wonderfully light due to the south facing bay window with ample space for dining with family and friends, this room is surely the centre of the home. Having a shelved alcove and a fireplace with a multi-fuel burning stove set upon a stone hearth. On the other side of the hallway is an equally sunny lounge, also south facing with a multi-fuel cast iron stove set upon a stone hearth, with a further sitting room/games room or snug behind, accessed from the kitchen area. There is scope to combine the lounge with this sitting room to create a stunning through room. Whilst currently utilised as a games room, this sitting room would make a superb home office for those fortunate enough to be able to both live and work in such adorable surroundings, having a Heta multi-fuel stove set upon a stone hearth and door providing access to the rear garden.

Accommodation (with approximate dimensions) **Covered Porch** 

**Entrance Hall** 

Lounge 12' 9" x 11' 5" (3.91m x 3.48m)

Family Kitchen 24' 7" x 16' 8" (7.50m into bay x 5.1m max)

Dining Area

Kitchen Area

Sitting Room/Snug 16' 11" x 10' 4" (5.18m x 3.15m)

First Floor

Landing

Bedroom 1 16' 8" x 10' 11" (5.10m x 3.35m max) En Suite Shower Room

House Bathroom

Bedroom 2 11' 1" x 7' 8" (3.40m x 2.36m)

Bedroom 3 11' 1" x 8' 7" (3.38m x 2.64m)

Bedroom 4 11' 1" x 10' 7" (3.38m max x 3.23m max)

### Outside

Garden The property enjoys a tiered garden with raised seating area to the rear to enjoy a morning coffee, or perhaps a glass of something cool at the end of the day whilst taking in the views towards the Parish church steeple and the surrounding fells. CARE TO BE TAKEN ON THE STEPS WHEN VIEWING. Also having a large patio with wonderful views and a larger principle lawn to the front, on the southern side of the property. There is an outside light, a covered log store and an outdoor tap.

Store 13' 5" x 7' 10" (4.10m average x 2.40m) With light and power.

Utility 6' 6" x 4' 11" (2.00m x 1.50m) With light, power and plumbing for a washing machine. Also housing the Vaillant boiler for gas central heating and a Heatrae Sadia for hot water.

Outside WC 5' 10" x 3' 7" (1.80m x 1.10m)

Parking The roadside car parking is such that it would be very unusual for anyone other than the residents of these two semi's to use it.

Services This property is connected to mains gas, electricity, water and drainage.



Bedroom 1



Bedroom 3




Front garden




Patio


Approximate Area = 1612 sq ft / 149.7 sq m Outbuildings = 193 sq ft / 17.9 sq m Total = 1805 sq ft / 167.6 sq m For identification only - Not to scale













Floor plan produced in accordance with RICS Property Measurement Standards incorporating International Property Measurement Standards (IPMS2 Residential). @ntchecom 2023. Produced for Hackney & Leigh. REF: 962550

### Property Information:

Council Tax Westmorland and Furness District Council - Band F

#### Tenure Freehold

Energy Performance Certificate The full Energy Performance Certificate is available on our website and also at any of our offices.

Viewings Strictly by appointment with Hackney & Leigh Ambleside Office.



# Ellerbank, Ellerigg Road, Ambleside, Cumbria, **LA22 9EU**

This attractive and substantial 4 bedroomed, 2 bathroomed south facing stone built semi detached home is superbly placed sitting quietly above the village yet within a short stroll of all of Ambleside's amenities and offers superb fell access alongside some lovely views. Welcoming as a family home, peaceful as a weekend retreat and stunning as a holiday let, Ellerbank offers something for everyone.

£750,000

### **Quick Overview**

Welcoming 4 bedroomed semi detached home 2 Reception Rooms and 2 bathrooms. Quiet location just a short stroll from central Ambleside

Lovely south facing home of character A variety of walks accessible from the

Attractive stone and slate property. Gardens front and rear.

Delightful views in a private setting. Peaceful setting

Superfast Broadband 68 Mbps available\*











Sitting Room



Sitting Room



Lounge



Dining Area

### What3Words ///baked.fingertip.unzips

Description This attractive and substantial four bedroomed, two bathroomed south facing stone built semi detached home is superbly placed sitting quietly above the village yet within a short stroll of all of Ambleside's amenities and offers superb fell access alongside some lovely views. Welcoming as a family home, peaceful as a weekend retreat and stunning as a holiday let, Ellerbank offers something for everyone.

Nicely tucked away at the head of the cul de sac, this wonderful home has an interesting history and was featured in "Once a Week" a popular British literary magazine in 1860 in an article discussing the cost of building in that era. The present pair of semi detached houses were actually built by a Mr Arthur Jackson as four cottages in two pairs, and the article goes on to state that "the walls are two feet thick and may stand for centuries. The foundations are on excavated rock. The roofs are Coniston slate and the corner stones are from the Rydal quarry......A more durable kind of property can hardly be." And the cost of construction? Including the lavish modern convenience of "a privy with a patent water-closet apparatus" the cost was £117 per dwelling. The article goes on to point out that houses of lesser quality were being built in Ambleside for £60 per house - so this was something special even then.

Ellerbank then was once two cottages, divided by the stone wall which today separates the entrance hallway from what is now a superb family kitchen. Wonderfully light due to the south facing bay window with ample space for dining with family and friends, this room is surely the centre of the home. Having a shelved alcove and a fireplace with a multi-fuel burning stove set upon a stone hearth. On the other side of the hallway is an equally sunny lounge, also south facing with a multi-fuel cast iron stove set upon a stone hearth, with a further sitting room/games room or snug behind, accessed from the kitchen area. There is scope to combine the lounge with this sitting room to create a stunning through room. Whilst currently utilised as a games room, this sitting room would make a superb home office for those fortunate enough to be able to both live and work in such adorable surroundings, having a Heta multi-fuel stove set upon a stone hearth and door providing access to the rear garden.

Accommodation (with approximate dimensions) **Covered Porch** 

**Entrance Hall** 

Lounge 12' 9" x 11' 5" (3.91m x 3.48m)

Family Kitchen 24' 7" x 16' 8" (7.50m into bay x 5.1m max)

Dining Area

Kitchen Area

Sitting Room/Snug 16' 11" x 10' 4" (5.18m x 3.15m)

First Floor

Landing

Bedroom 1 16' 8" x 10' 11" (5.10m x 3.35m max) En Suite Shower Room

House Bathroom

Bedroom 2 11' 1" x 7' 8" (3.40m x 2.36m)

Bedroom 3 11' 1" x 8' 7" (3.38m x 2.64m)

Bedroom 4 11' 1" x 10' 7" (3.38m max x 3.23m max)

### Outside

Garden The property enjoys a tiered garden with raised seating area to the rear to enjoy a morning coffee, or perhaps a glass of something cool at the end of the day whilst taking in the views towards the Parish church steeple and the surrounding fells. CARE TO BE TAKEN ON THE STEPS WHEN VIEWING. Also having a large patio with wonderful views and a larger principle lawn to the front, on the southern side of the property. There is an outside light, a covered log store and an outdoor tap.

Store 13' 5" x 7' 10" (4.10m average x 2.40m) With light and power.

Utility 6' 6" x 4' 11" (2.00m x 1.50m) With light, power and plumbing for a washing machine. Also housing the Vaillant boiler for gas central heating and a Heatrae Sadia for hot water.

Outside WC 5' 10" x 3' 7" (1.80m x 1.10m)

Parking The roadside car parking is such that it would be very unusual for anyone other than the residents of these two semi's to use it.

Services This property is connected to mains gas, electricity, water and drainage.



Bedroom 1



Bedroom 3




Front garden




Patio


Approximate Area = 1612 sq ft / 149.7 sq m Outbuildings = 193 sq ft / 17.9 sq m Total = 1805 sq ft / 167.6 sq m For identification only - Not to scale













Floor plan produced in accordance with RICS Property Measurement Standards incorporating International Property Measurement Standards (IPMS2 Residential). @ntchecom 2023. Produced for Hackney & Leigh. REF: 962550

### Property Information:

Council Tax Westmorland and Furness District Council - Band F

#### Tenure Freehold

Energy Performance Certificate The full Energy Performance Certificate is available on our website and also at any of our offices.

Viewings Strictly by appointment with Hackney & Leigh Ambleside Office.



# Ellerbank, Ellerigg Road, Ambleside, Cumbria, **LA22 9EU**

This attractive and substantial 4 bedroomed, 2 bathroomed south facing stone built semi detached home is superbly placed sitting quietly above the village yet within a short stroll of all of Ambleside's amenities and offers superb fell access alongside some lovely views. Welcoming as a family home, peaceful as a weekend retreat and stunning as a holiday let, Ellerbank offers something for everyone.

£750,000

### **Quick Overview**

Welcoming 4 bedroomed semi detached home 2 Reception Rooms and 2 bathrooms. Quiet location just a short stroll from central Ambleside

Lovely south facing home of character A variety of walks accessible from the

Attractive stone and slate property. Gardens front and rear.

Delightful views in a private setting. Peaceful setting

Superfast Broadband 68 Mbps available\*











Sitting Room



Sitting Room



Lounge



Dining Area

### What3Words ///baked.fingertip.unzips

Description This attractive and substantial four bedroomed, two bathroomed south facing stone built semi detached home is superbly placed sitting quietly above the village yet within a short stroll of all of Ambleside's amenities and offers superb fell access alongside some lovely views. Welcoming as a family home, peaceful as a weekend retreat and stunning as a holiday let, Ellerbank offers something for everyone.

Nicely tucked away at the head of the cul de sac, this wonderful home has an interesting history and was featured in "Once a Week" a popular British literary magazine in 1860 in an article discussing the cost of building in that era. The present pair of semi detached houses were actually built by a Mr Arthur Jackson as four cottages in two pairs, and the article goes on to state that "the walls are two feet thick and may stand for centuries. The foundations are on excavated rock. The roofs are Coniston slate and the corner stones are from the Rydal quarry......A more durable kind of property can hardly be." And the cost of construction? Including the lavish modern convenience of "a privy with a patent water-closet apparatus" the cost was £117 per dwelling. The article goes on to point out that houses of lesser quality were being built in Ambleside for £60 per house - so this was something special even then.

Ellerbank then was once two cottages, divided by the stone wall which today separates the entrance hallway from what is now a superb family kitchen. Wonderfully light due to the south facing bay window with ample space for dining with family and friends, this room is surely the centre of the home. Having a shelved alcove and a fireplace with a multi-fuel burning stove set upon a stone hearth. On the other side of the hallway is an equally sunny lounge, also south facing with a multi-fuel cast iron stove set upon a stone hearth, with a further sitting room/games room or snug behind, accessed from the kitchen area. There is scope to combine the lounge with this sitting room to create a stunning through room. Whilst currently utilised as a games room, this sitting room would make a superb home office for those fortunate enough to be able to both live and work in such adorable surroundings, having a Heta multi-fuel stove set upon a stone hearth and door providing access to the rear garden.

Accommodation (with approximate dimensions) **Covered Porch** 

**Entrance Hall** 

Lounge 12' 9" x 11' 5" (3.91m x 3.48m)

Family Kitchen 24' 7" x 16' 8" (7.50m into bay x 5.1m max)

Dining Area

Kitchen Area

Sitting Room/Snug 16' 11" x 10' 4" (5.18m x 3.15m)

First Floor

Landing

Bedroom 1 16' 8" x 10' 11" (5.10m x 3.35m max) En Suite Shower Room

House Bathroom

Bedroom 2 11' 1" x 7' 8" (3.40m x 2.36m)

Bedroom 3 11' 1" x 8' 7" (3.38m x 2.64m)

Bedroom 4 11' 1" x 10' 7" (3.38m max x 3.23m max)

### Outside

Garden The property enjoys a tiered garden with raised seating area to the rear to enjoy a morning coffee, or perhaps a glass of something cool at the end of the day whilst taking in the views towards the Parish church steeple and the surrounding fells. CARE TO BE TAKEN ON THE STEPS WHEN VIEWING. Also having a large patio with wonderful views and a larger principle lawn to the front, on the southern side of the property. There is an outside light, a covered log store and an outdoor tap.

Store 13' 5" x 7' 10" (4.10m average x 2.40m) With light and power.

Utility 6' 6" x 4' 11" (2.00m x 1.50m) With light, power and plumbing for a washing machine. Also housing the Vaillant boiler for gas central heating and a Heatrae Sadia for hot water.

Outside WC 5' 10" x 3' 7" (1.80m x 1.10m)

Parking The roadside car parking is such that it would be very unusual for anyone other than the residents of these two semi's to use it.

Services This property is connected to mains gas, electricity, water and drainage.



Bedroom 1



Bedroom 3




Front garden




Patio

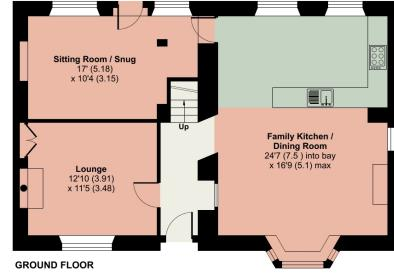
Approximate Area = 1612 sq ft / 149.7 sq m Outbuildings = 193 sq ft / 17.9 sq m Total = 1805 sq ft / 167.6 sq m For identification only - Not to scale













Floor plan produced in accordance with RICS Property Measurement Standards incorporating International Property Measurement Standards (IPMS2 Residential). @ntchecom 2023. Produced for Hackney & Leigh. REF: 962550

#### Property Information:

Council Tax Westmorland and Furness District Council - Band F

#### Tenure Freehold

Energy Performance Certificate The full Energy Performance Certificate is available on our website and also at any of our offices.

Viewings Strictly by appointment with Hackney & Leigh Ambleside Office.