
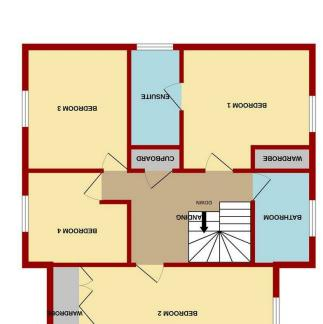
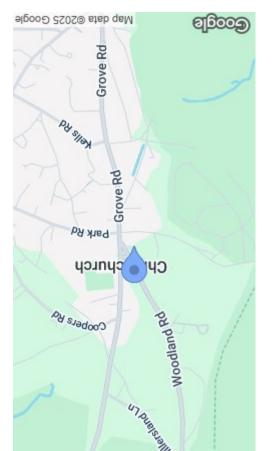
(01294) 8322266 coleford@stevegooch.co.uk | www.stevegooch.co.uk

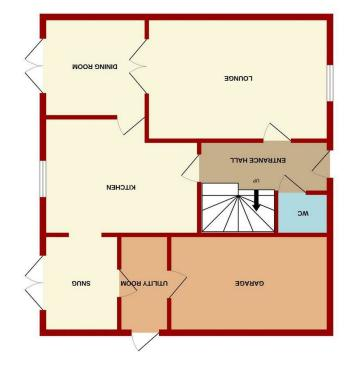
in working order. Any drawings, sketches or plans are provided for illustrative purposes only and are not to scale. All photographs are reproduced for general information and it cannot be inferred that any items shown are included in the sale. All reasonable steps have been taken with the preparation of these particulars do not constitute a contract. All measurements quoted are approximate. The fixtures, fittings and appliances have not been tested and therefore no guarantee can be given that they prepare to part to grantifier a contract. All measurements quoted are approximate. The fixtures, fittings and appliances have not been tested and therefore no guarantee can be given that they are MISREPRESENTATION DISCLAIMER







Shortstanding







£400,000

Located in the highly sought-after area of Christchurch, just beyond Coleford and a stone's throw from the picturesque Symonds Yat, this beautiful four bedroom detached house offers the perfect blend of space, style and comfort. The property boasts a spacious kitchen, perfect for entertaining, a bright and airy dining room, a dedicated study ideal for home working, and a convenient utility room. The four generously sized double bedrooms are complemented by a luxurious en-suite bathroom in the master bedroom. With additional garage space and plenty of potential for outdoor living.

Christchurch is one of the most westerly villages in the Forest, sitting above the Wye Valley just a short distance from the spectacular views at Symond's Yat. Local amenities include a church, public house and shop. The neighbouring market town of Coleford is approximately 11/2 miles away and offers further facilities to include 2 Golf Courses, various Shops, Post Office, Bank, Supermarket, Cinema, Garage, Primary School and a Bus Service to Gloucester approximately 22 miles











The property is accessed via a partly glazed upvc double glazed door into:

ENTRANCE HALLWAY

Understairs storage, radiator, stairs lead to the first floor, internet point, power point, alarm system. Door into:

W.C

3'11 x 4'11 (1.19m x 1.50m)

Close coupled W.C, wash hand basin, radiator, alarm system, front aspect upvodouble glazed frosted window.

LOUNGE

16'07 x 17'03 (5.05m x 5.26m)

it, radiator, power points, TV point, front aspect upvc double glazed bay window. Opening into:

DINING ROOM

9'05 x 9'01 (2.87m x 2.77m)

Radiator, power points, rear aspect patio doors leading out to the garden.

KITCHEN

10'08 x 14'02 (3.25m x 4.32m)

Range of base, wall and drawer mounted units, built in oven, built in hob, extractor fan, built in fridge freezer, stainless steel sink and drainer unit, inset ceiling spotlights, power points, rear aspect upvc double glazed window.

8'10 x 6'11 (2.69m x 2.11m)

Radiator, power points, rear aspect patio doors leading out to the garden.

UTILITY ROOM

9'07 x 4'06 (2.92m x 1.37m)

Base mounted unit with sink and drainer unit, space for washing machine, radiator, extractor fan, Side aspect wooden partly glazed frosted door. Door

GARAGE

8'11 x 16'10 (2.72m x 5.13m)

Accessed via a manual up and over door, power and lighting.

FROM THE ENTRANCE HALLWAY, STAIRS LEAD TO THE FIRST FLOOR:



LANDING

Built in cupboard, access to loft space, radiator. Door into:

BEDROOM 1

11'06 x 11'06 (3.51m x 3.51m)

Built in wardrobe, power points, radiator. Door into

EN SUITE

3'02 x 9'02 (0.97m x 2.79m)

Close coupled W.C, wash hand basin, shower with mains shower attachment radiator, inset ceiling spotlights, extractor fan, side aspect frosted upvc double

BEDROOM 2

16'10 x 8'09 (5.13m x 2.67m)

Radiator, built in double wardrobes, power points, TV point, front aspect upvc double glazed window.

BEDROOM 3

10'08 x 11'06 (3.25m x 3.51m)

Radiator, build in single wardrobe, power points, rear aspect upvc double glazed

BEDROOM 4

10'08 x 8'09 (3.25m x 2.67m)

Radiator, build in single wardrobe, power points, rear aspect upvc double glazed

BATHROOM

8'10 x 5'02 (2.69m x 1.57m)

Close coupled W.C, wash hand basin, walk in shower with a mains rainfall shower, shaver point, inset ceiling spotlights, radiator, extractor fan, front aspect upvc double glazed frosted window.

To the front of the property you have a driveway providing parking for two cars and access to the side of the property that leads to the garden.

REAR GARDEN

Patio area, vegetable patch, flower borders, shed, outside power, outside tap.



SERVICES

Mains gas, mains electric, mains drainage, mains water.

WATER RATES

To be advised.

LOCAL AUTHORITY Council Tax Band: F

Forest of Dean District Council, Council Offices, High Street, Coleford, Glos. GL16 8HG.

TENURE

Strictly through the Owners Selling Agent, Steve Gooch, who will be delighted to escort interested applicants to view if required. Office Opening Hours 8.30am - 7.00pm Monday to Friday, 9.00am - 5.30pm Saturday.

PROPERTY SURVEYS

Qualified Chartered Surveyors (with over 20 years experience) available to undertake surveys (to include Mortgage Surveys/RICS Housebuyers Reports/Full Structural Surveys)

AWAITING VENDOR APPROVAL

These details are yet to be approved by the vendor. Please contact the office for verified details.