

17 Howe End | Kirkbymoorside YO62 6BE

An attractive three storey cottage situated in the popular market town of Kirkbymoorside within easy walking distance of the market place and lending itself as an ideal holiday let, lock up and leave. The cottage has a wealth of charm and character throughout with internal viewing highly recommended. The accommodation comprises

entrance porch, spacious sitting room and kitchen on the ground floor with first floor accommodation comprising landing, two bedrooms and shower room; stairs lead to attic room on the second floor.. To the outside there is a small rear yard. On street parking only.





Guide Price £164,950





17 Howe End | Kirkbymoorside







PORCH

With cupboard housing meters and storage area; tiled flooring and door with stained glass feature leads to:

SITTING ROOM

15'3" max x 11'10" max (4.65m max x 3.61m max)

With staircase to first floor landing, exposed timbers, feature fireplace with stone surround, wooden mantle with tiled inset and coal effect gas fire and tiled hearth; sash windows to front and side elevation with window seat, central heating radiator. Door to:

KITCHEN

9'9" max x 8'11" (2.97m max x 2.72m)

Housing a range of units including single drainer sink unit set within roll edged worksurfaces with mixer tap over; further wall and base units incorporating drawer compartments, tiled splash-backs; electric cooker point, part wood panelling to walls, spot lights, central heating radiator and door to:

LEAN TO

6'10" max x 5'6" (2.08m max x 1.68m)

With double glazed windows, door to outside, tiled flooring, new (2023) wall mounted central heating boiler. central heating radiator.

FIRST FLOOR LANDING

With stairs to the second floor.



boultoncooper.co.uk



BEDROOM ONE

11'10" x 10'62 (3.61m x 3.05m)

Laminate flooring, window to the front elevation with window seat. Window to side elevation. Central heating radiator.

BEDROOM TWO

11'10" x 6'0" (3.61m x 1.83m)

With central heating radiator, built in wardrobe, window to the rear elevation. Laminate flooring.

SHOWER ROOM

Which has been re-fitted and comprises shower cubicle with shower rose; wash hand basin with mixer tap with wood block surface, low flush w.c., wall tiling, tiled windowsill, window to the rear elevation.

ATTIC ROOM

11'11" max \times 6'0" min plus bay window (3.63m max \times 1.83m min plus bay window)

With window to the front elevation, central heating radiator. Laminate flooring.

OUTSIDE

Small rear yard.

SERVICES

Mains electricity, gas, water and drainage are connected.



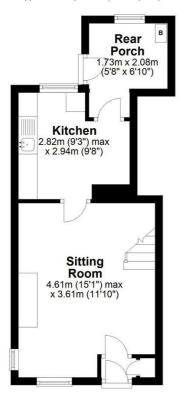




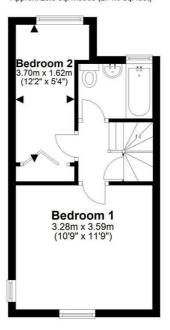
17 Howe End | Kirkbymoorside

Ground Floor

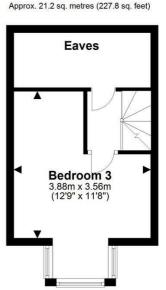
Approx. 28.9 sq. metres (311.3 sq. feet)



First Floor Approx. 25.5 sq. metres (274.0 sq. feet)



Second Floor




Total area: approx. 75.5 sq. metres (813.1 sq. feet) 17 Howe End, Kirkbymoorside

By telephone appointment through the Agents Pickering Office. Tel: 01751 472724.

COUNCIL TAX BAND

ENERGY PERFORMANCE RATING



St Georges House 39 Market Place, Pickering, YO18 7AE t: 01751 472724

e: pickering@boultoncooper.co.uk

boultoncooper.co.uk









