







\*\*NO ONWARD CHAIN\*\* Atwell Martin are pleased to offer this TWO Bedrooom, End Of Terrace House for sale, tucked away on a quiet cul-de-sac in the popular area of SHAW, Swindon.







## The Location

Boydell Close is located in Shaw to the West of Swindon and not far from Lydiard Millicent and Lydiard Country Park.

The property is situated within a short walk of excellent schools and Shaw Village Centre which has great local amenities including shop, chemist, dentist, vets, Doctors surgery and public house/restaurant.

The larger West Swindon/Asda shopping centre is only a short distance away as is the Shaw Ridge Leisure Complex both of which offer an array of shops, a supermarket, cinema complex and a number of pubs / restaurants. The M4 J16 is a two minute drive which provides access to the East and West and the Town Centre with mainline Rail Station is only a ten minute drive.

## The Property

An end of terrace two bedroom home in the popular Shaw area to the West of Swindon

The accommodation comprises; Entrance hall, living room, newly fitted kitchen diner. The first floor offers a large main bedroom, a good sized second bedroom and fitted bathroom.

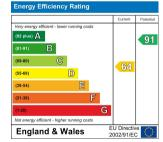
## Outside


▼ 1st Floor

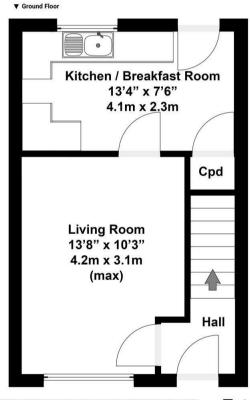
Gravel driveway parking area to front and further allocated parking space. Low maintenance rear garden, with gated access, timber shed.

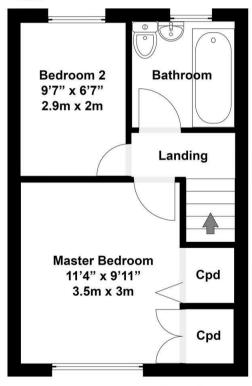












Total area approx: 545 sq ft / 51 sq m



