









24 Western Avenue Epping, Essex, CMI6 4JS £650,000

PROPERTY FEATURES

- Established Semi-Detached House
- 3 Bedrooms
- Gas Central Heating
- Southwest Facing Garden
- uPVC Double Glazing
- Off-Street Parking

FULL DESCRIPTION

Occupying one of the largest corner plots in the area and overlooking an area of green, this semi-detached house offers attractive 3-bedroom accommodation that has been modernised in recent years. There's great scope to further enhance the property and make a superb family home as PLANNING PERMISSION has been passed for a substantial 2-storey extension to the side and ground floor extension to the rear (approx 758 sq.ft/70sqm.) that would take advantage of the large southwest-facing garden (approx 19m/62ft x 10m/33ft) and create a large 4-bedroom home. Western Avenue stands to the south of the town centre and is a short walk to Ivy Chimneys School (0.2 miles/approx. 5 mins) and the Central Line station (0.4 miles/approx. 9 mins).

GROUND FLOOR

ENTRANCE HALL

LIVING ROOM 12' 2" x 10' 11" (3.71m x 3.33m)


KITCHEN 12' 6" x 7' 6" (3.81m x 2.29m)

DINING ROOM 10' 3" x 10' 11" (3.12m x 3.33m)

COVERED PASSAGE

STORE 10' 0" x 6' 5" (3.05m x 1.96m)

(FORMER) WC









FIRST FLOOR

LANDING

BEDROOM I 13' 3" max x 10' 11" (4.04m x 3.33m)

BEDROOM 2 11' 5" max x 10' 11" (3.48m x 3.33m)

BEDROOM 3 9' 0" x 7' 6" (2.74m x 2.29m)

BATHROOM & WC 7' 6'' x 5' 6'' (2.29m x 1.68m)

EXTERIOR

The house stands in a slightly elevated position and is accessed by a driveway that affords good off-street parking as well as a hated garden path.

The rear garden is of exceptional size and is laid to lawn and enclosed by fencing.

TENURE

We understand the property to be freehold and vacant possession is to be granted upon completion (subject to confirmation by the seller's solicitor).

SERVICES

All mains services are understood to be connected. No services or installations have been tested.

BROADBAND

It is understood that Fibre Optic Broadband is available in this area.

COUNCIL TAX

Council Tax is payable to Epping Forest District Council. The property is shown in Council Tax band 'D'.

SCHOOL PRIORITY ADMISSIONS AREA

The property stands in the Priority Admissions Area for Ivy Chimneys School and Epping St John's Senior School.





















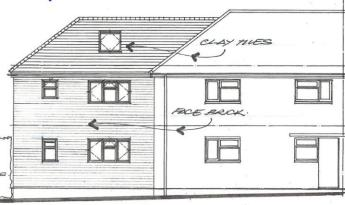


PLANNING PERMISSION

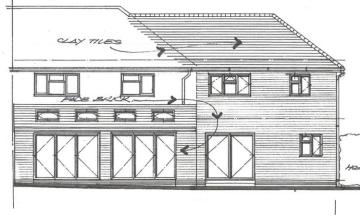
Under application ref EPF/0979/22, planning permission has been passed by Epping Forest District Council for the 'demolition of the existing single-storey outbuildings and the erection of a two-storey side and single storey rear extension'.

The approved design would add a large day kitchen and sitting room as well as a master bedroom with dressing room and en-suite (a total of an additional approximately 758sq.ft. / 70sqm.)

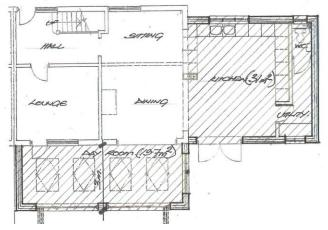
Proposed Front Elevation



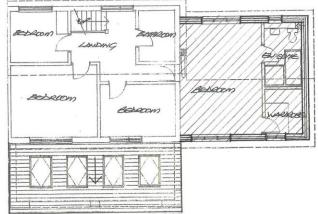
Proposed Rear Elevation



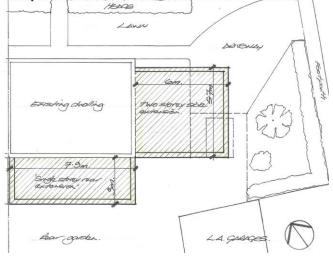
Proposed Ground Floor Plan

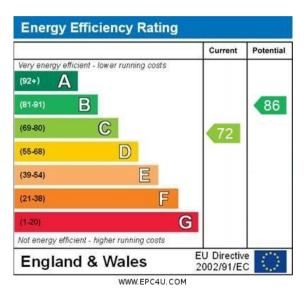


Proposed First Floor Plan



Proposed Block Plan





Gross Internal Floor Area : Approximately 950 sq.ft. / 88sq.m (1140 sq.ft. / 106 sq.m. including Outbuildings)



PROPERTY PEOPLE PROFESSIONALISM

5a Simon Campion Court 232-234 High Street Epping Essex CMI6 4AU www.stevenette.com enquiries@stevenette.com 01992 563090 Agents Note: Whilst every care has been taken to prepare these particulars, they are for guidance purposes only. All measurements are approximate are for general guidance purposes only and whilst every care has been taken to ensure their accuracy, they should not be relied upon and potential

buyers/tenants are advised to recheck the measurements