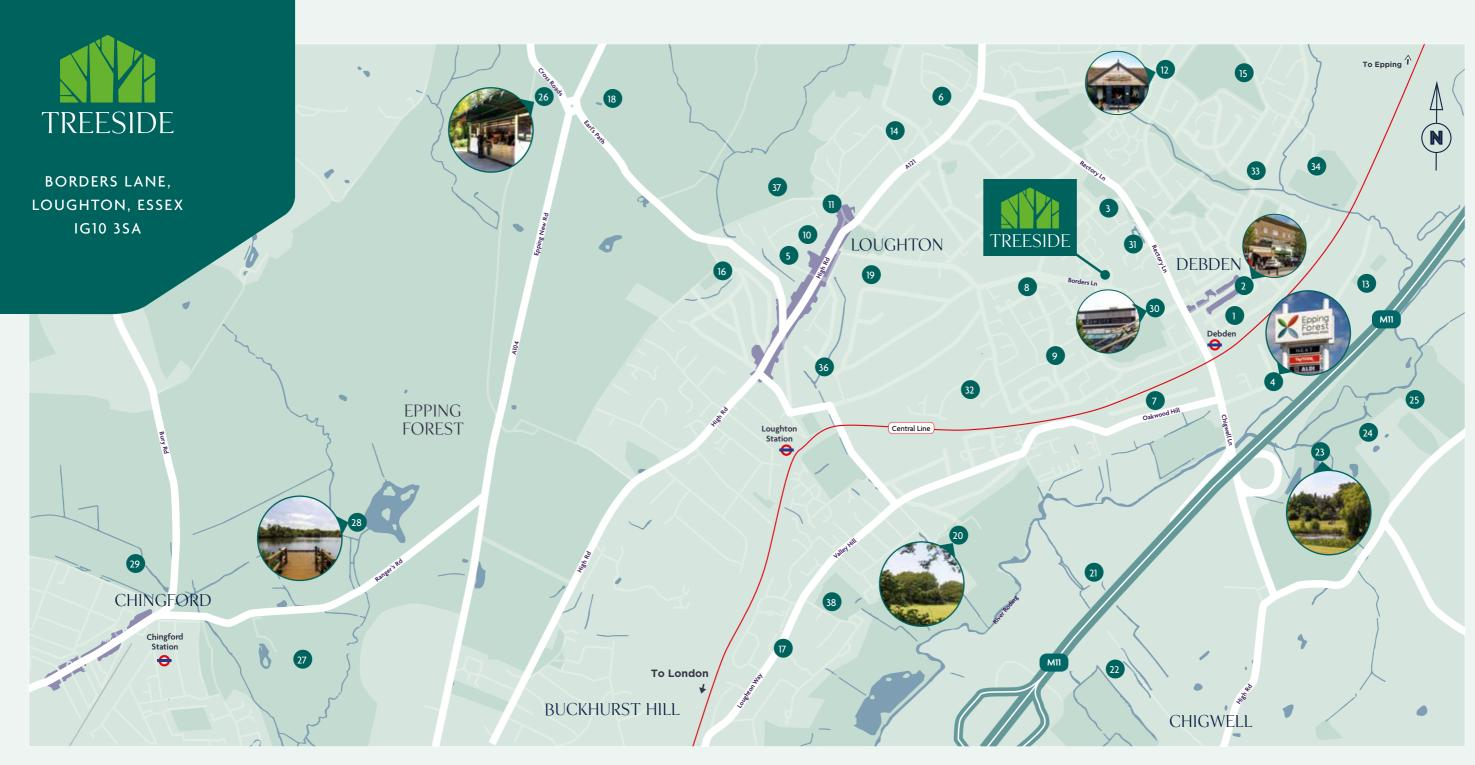


If retail therapy is more your thing, Loughton boasts an intriguing mix of familiar stores and independent boutiques as well as having Epping Forest Retail Park just a short drive away.

For shopping further afield jump on the tube at Debden and head to Westfield Shopping Centre and be there in under 30 mins.







#### **LOCAL SHOPS & AMENITIES**

Loughton

Chingford

1	Sainsbury's	0.4 miles
2	The Broadway Debden - local shops	0.4 miles
3	Corbett Theatre	0.5 miles
4	Aldi & Epping Forest Shopping Park	0.8 miles
5	Morrisons	0.9 miles
6	Lidl	1.0 mile
7	Crate Loughton	0.7 miles
	TRANSPORT	
	Debden	0.6 miles

1.1 miles

3.6 miles

#### PLACES TO EAT & DRINK

8	Gullotti Cafe	0.2 miles
9	The Black Deer	0.4 miles
10	Cafe Caribbean	0.8 miles
11	Quindici	1.0 miles
12	Gunmakers Arms	1.1 mile
13	Manjal Indian Restaurant	1.1 miles
14	The Gardeners Arms	1.1 miles
15	The Cottage Loaf	1.2 miles
16	The Victoria Tavern Public House	1.4 miles
17	Trinacria's Kitchen	1.9 miles
18	The Robin Hood Thai Restaurant	2.1 miles

#### SPORTS, PARKS & RECREATION (CYCLE)

19	Loughton Leisure Centre	0.8 miles
20	Roding Valley Meadows	1.2 miles
21	Roding Valley Recreation Ground	1.4 miles
22	Grange Farm Centre & Pelican Playground	1.6 miles
23	Woolston Manor Golf Course & Club	1.8 miles
24	Nuffield Health Gym	1.9 miles
25	Topgolf Chigwell	2.0 miles
26	Original Tea Hut	2.1 miles
27	The Connaught Club	3.4 miles
28	Connaught Water	3.6 miles
29	Chingford Golf Course	3.6 miles

#### **EDUCATION & LOCAL SCHOOLS**

30	New City College, Epping Forest	0.2 miles
31	East 15 Acting School	0.5 miles
32	Alderton Infant & Junior School	0.6 miles
33	St John Fisher Catholic Primary	0.8 miles
34	Debden Park High School	1.0 miles
36	Roding Valley High School	1.0 miles
37	Staples Road Primary School	1.1 miles
38	White Bridge Primary	1.8 miles

Distances taken from www.google.co.uk/maps\*\*











This is a great area for trying out new cuisines. Whether it's a fresh coffee to start the day or a leisurely afternoon tea, a handy takeaway after a long day's work or a romantic meal to celebrate your anniversary, Loughton and the surrounding district offer a world of choice. In fact you only need head to Loughton High Street to find a great choice of cafés and diners.

There are old-school pubs and trendy modern bars, traditional fish and chips and contemporary fusion food restaurants, pizza parlours, brilliant bistros and temples to fine Indian, Italian and Thai cuisine.

Both Debden and Loughton buzz with a vibrant array of popular chains and a plethora of unique independent shops and restaurants. You can savour something healthy and enjoyable at Zest or treat your taste buds to a spicy delight at Cafe Caribbean. Alternatively, you can unwind at Atesh Grill and Bar or experience the flavours of the Mediterranean at Efezade. For a delightful start to your day, head to The Wagon Boulangerie and relish one of their

beloved breakfast options, or venture to the new Dada Cafe for a fresh experience.

If you're seeking distinctive attire, Yazz or Bonnie & Clyde are excellent choices, while New Breed Bottle Shop awaits your visit to discover a craft beer that suits your taste.



Close to home there is a plethora of retail experiences to choose from including a local Sainsbury's and M&S on The Broadway. Not much further away, Epping Forest Retail Park has a wide selection of clothing, home and food stores to explore, but if its something a little more personal you are looking for then try Crate Loughton that is home to a range of boutique cosmetics, hair and beauty salons as well as art and interiors, plus many others.

Whatever your taste you won't be disappointed.















## IT'S EASY TO SEE WHY THIS PART OF ESSEX IS SO POPULAR.

You'll find excellent local medical facilities and the choice of well-respected schools is first class, from pre-nursery right up to further education including New City College.

For the sporty there's a wide selection of leisure facilities including Nuffield Chigwell and Loughton Leisure to enjoy along with many great golf courses and the ever popular Topgolf Chigwell.

The town has a long association with drama and acting. The nearby The Corbett Theatre is used extensively for by the world-renowned East 15 Acting School productions and is built in a medieval tithe barn.

The choice doesn't stop there. With London on your doorstep you have some of the most famous bars and restaurants waiting to welcome you.

Living at Treeside you'll have everything you need, on your doorstep.



From Loughton Underground
Station (Zone 6) it's under half an hour to Liverpool Street. Continue on the Central Line and you'll soon reach Bank, Holborn, Oxford Circus and Bond Street. By bus you could be in Buckhurst Hill in ten minutes.
Or Chigwell in twenty. In fact wherever you want to go in London, this is a great part of London to start the journey.

There's a growing number of cycle lanes and, if you're travelling by car, the M11 is close by, giving you an easy road link into London. The motorway is also handy when you're heading in the other direction. You'll be out in the Fens of East Anglia before you know it, exploring the magnificent architecture of Cambridge or backing the favourite at Newmarket.

When you want to head even further afield, London City Airport, Stansted and Luton are all within easy reach.



#### BY TUBE FROM DEBDEN (CENTRAL LINE)\*



#### CYCLING† FROM TREESIDE

	Loughton Town Centre 0.9 miles*	Loughton Station 1.2 miles*	Epping Forest 6.3 miles*	Welwyn Garden City 5.7 miles*	Hatfield Park 8.1 miles*
(4p)			<u> </u>	<u> </u>	<u> </u>


#### BUS FROM THE MURRAY HALL BUS STOP - BUS NO. 397 & 66

	Aldi & Eping Forest			
Loughton High Street	Shopping Park	Loughton Station	Buckhurst Hill	Chingford
5 mins	6 Mins	7 mins	18 mins	21 mins
		<u></u>		

#### WALKING† FROM TREESIDE









Located close to the centre, with open spaces just a short walk away, Treeside uses patterned brickwork to simultaneously blend with the surrounding area and yet make its own confident design statement. Many apartments feature their own balcony.

The development is creating a new community in Loughton. There are carefully landscaped areas where you can meet up with neighbours and enjoy the sunshine, together with a café, playground and zones set aside for wildlife.

First homes launching Summer 2023 through to October 2023. The new homes will be sold in 2 phases. Take a look at the floorplans of the new homes we have available.

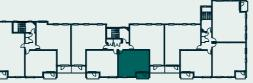
Images above are computer generated.



## **BLOCK C**

PLOTS 119, 122 & 126

1 BEDROOM **APARTMENTS** 



2nd Floor - Plot 126

1st Floor - Plot 122

Gd Floor - Plot 119





## **BLOCK C**

**PLOTS 123 & 127** 

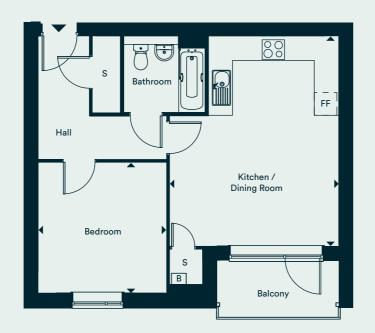


2nd Floor - Plot 127 1st Floor - Plot 123

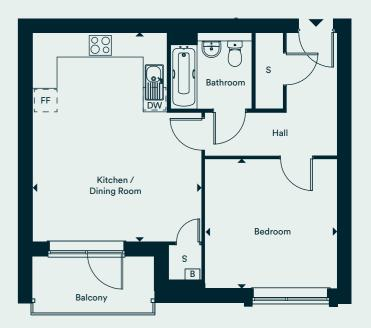


I BEDROOM	
APARTMENT	9

Living / Dining /	5.54m x 4.48m
Kitchen	18' 2" x 14' 8"
Bedroom	3.52m x 3.43m
	11' 7" x 11' 3"
Total	50.2 m <sup>2</sup>
	540 ft <sup>2</sup>



Living / Dining / 5.56m x 4.148m Kitchen 18' 3" x 14' 8" Bedroom 3.46m x 3.40m 11' 4" x 11' 2" Total 50 m<sup>2</sup> 538 ft<sup>2</sup>



DW - Dish Washer

FF - Fridge/Freezer

S - Storage

B - Boiler





B - Boiler



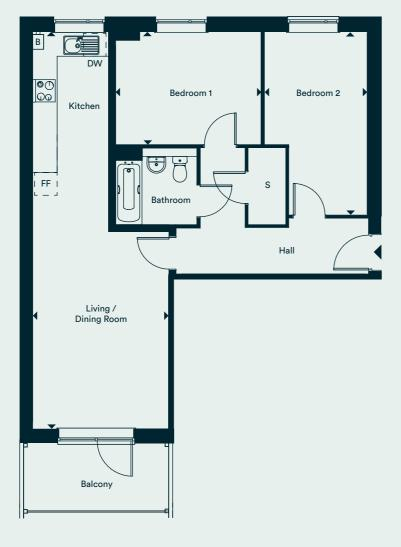


### **BLOCK C**

PLOTS 120, 124 & 128

2 BEDROOM APARTMENTS

Living / Dining /	10.51m x 3.55m
Kitchen	34' 6" x 11' 8"
Bedroom 1	3.86m x 2.99m
	12' 8" x 9' 10"
Bedroom 2	4.86m x 2.72m
	15' 11" x 8' 11"
Total	71.3 m <sup>2</sup>
	767 ft <sup>2</sup>



2nd Floor - Plots 128

1st Floor - Plots 124

Gd Floor - Plots 120

N

DW - Dish WasherFF - Fridge/FreezerS - Storage

. - Storage

B - Boiler



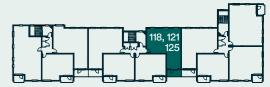
Point from which maximum dimensions are measured. Dimensions are intended for guidance only. The developer reserves the right to vary as necessary to complete works. All measurements and areas may vary by approximately 5%. We operate a policy of continuous product development and features may, therefore, vary from time to time. This information does not constitute a contract, part of a contract or warranty. They are not intended to be used for carpet sizes, appliance sizes or items of furniture. All details correct at time of going to press. July 2023.



## **BLOCK C**

PLOTS 118, 121 & 125

2 BEDROOM APARTMENTS

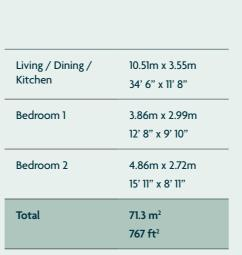


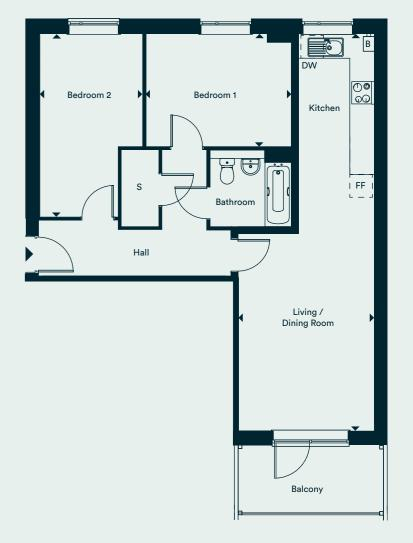
2nd Floor - Plots 125

1st Floor - Plots 121

Gd Floor - Plots 118







DW - Dish WasherFF - Fridge/FreezerS - Storage

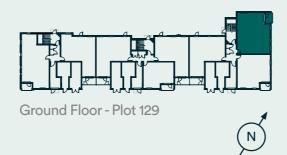
B - Boiler

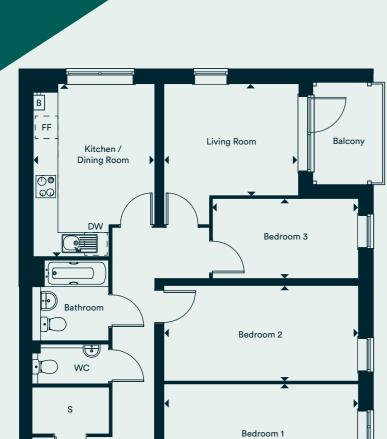




BLOCK C PLOT 129

3 BEDROOM APARTMENTS





Living Room	3.57m x 2.96m	11' 9" x 9' 9"
Kitchen / Dining 4.57m x 3.21m Room		15' 0" x 10' 7"
Bedroom 1	5.14m x 2.79m	16' 11" x 9' 2"
Bedroom 2	5.14m x 2.53m	16' 11" x 8' 4"
Bedroom 3	3.89m x 2.11m	12' 9" x 6'11"
Total	87.6 m <sup>2</sup>	943 ft <sup>2</sup>

FF - Fridge/FreezerS - StorageB - Boiler

DW - Dish Washer



Point from which maximum dimensions are measured. Dimensions are intended for guidance only. The developer reserves the right to vary as necessary to complete works. All measurements and areas may vary by approximately 5%. We operate a policy of continuous product development and features may, therefore, vary from time to time. This information does not constitute a contract, part of a contract or warranty. They are not intended to be used for carpet sizes, appliance sizes or items of furniture. All details correct at time of going to press. July 2023.



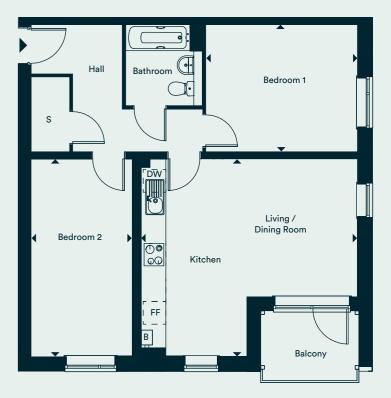
## **BLOCK C**

**PLOT 130** 

2 BEDROOM APARTMENTS



Living / Dining / Kitchen	5.72m x 5.23m 18' 9" x 17' 2"
Bedroom 1	4.01m x 3.37m 13' 2" x 11' 1"
Bedroom 2	5.23m x 2.67m 17' 2" x 8' 9"
Total	71.2 m² 766 ft²



DW - Dish WasherFF - Fridge/FreezerS - Storage

B - Boiler

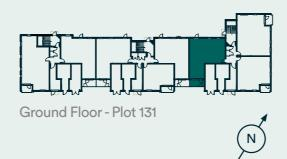


Point from which maximum dimensions are measured. Dimensions are intended for guidance only. The developer reserves the right to vary as necessary to complete works. All measurements and areas may vary by approximately 5%. We operate a policy of continuous product development and features may, therefore, vary from time to time. This information does not constitute a contract, part of a contract or warranty. They are not intended to be used for carpet sizes, appliance sizes or items of furniture. All details correct at time of going to press. July 2023.



BLOCK C
PLOT 131

3 BEDROOM APARTMENTS






Living / Dining / Kitchen	7.43m x 3.77m	24' 5" x 12' 5"
Bedroom 1	3.84m x 3.00m	12' 7" x 9' 10"
Bedroom 2	3.00m x 2.62m	9' 10" x 8' 7"
Bedroom 3	3.00m x 2.62m	9' 10" x 8'7"
Total	75.2 m <sup>2</sup>	809 ft <sup>2</sup>

Network Homes

DW - Dish WasherFF - Fridge/FreezerS - StorageB - Boiler

Point from which maximum dimensions are measured. Dimensions are intended for guidance only. The developer reserves the right to vary as necessary to complete works. All measurements and areas may vary by approximately 5%. We operate a policy of continuous product development and features may, therefore, vary from time to time. This information does not constitute a contract, part of a contract or warranty. They are not intended to be used for carpet sizes, appliance sizes or items of furniture. All details correct at time of going to press. July 2023.





#### KITCHEN

- Contemporary, white high gloss fitted kitchen with Handle-less doors with Black Brazil post formed worktops with matching upstand
- Stainless Steel built in electric oven with frameless black 4 Zone induction hob
- SMEG integrated canopy cooker hood
- Integrated 70:30 fridge freezer
- Fully integrated washer dryer or free standing washer dryer depending on unit type
- Integrated dishwasher
- Black toughened glass 600mm wide to suit hob
- Blanco Toga 6S stainless steel 1½ bowl inset sink with single drainer and Blanco Crest Single mixer tap
- Amtico Spacia Sun Bleached Oak floor tiles

#### BATHROOM

- Ideal Standard contemporary white bathroom suite
- Tempo Arc bath with a Cerathem T25 exposed thermostatic shower mixer pack and idealrain s3 3 function handspray, rail and hose. New Connect Angle bath screen
- Tempo close coupled pan, seat and cover to WC
- Ideal Standard Tempo washbasin built in to a white vanity unit beneath and slim single-lever basin mixer
- Tempo washbasin with pedestal to cloakrooms
- Bathroom mirror
- Heated chrome towel rail
- Large Chelsea 2 grey floor tiles and matching grey wall tiles full height around bath with one tile above washbasin to full width
- Extractor fan

#### **BEDROOMS**

- Grey carpet to all bedrooms, 100% Polypropylene New Dublin Twist
- TV points to master bedrooms
- Telephone point to main bedroom
- Fitted wardrobe to main bedroom

#### **FINISHES**

- Amtico Spacia Sun Bleached Oak floor tiles to kitchen, living, dining and hall
- Square Edge rounded MDF skirting skirting and architraves
- Premium flat front door with 4 horizontal moulded lines
- Oak veneer internal doors with polished chrome satin finish handles (for site A) and 5 panel moulded white internal doors with polished chrome satin finish handles (for site B)

#### **HEATING & ELECTRICAL**

- Individual gas central heating with 7 day programmable heating controls
- Radiators with thermostatic radiator valves
- LED downlighters to kitchens, bathrooms and en-suites
- Pendants lighting to living, dining area, hallways and bedrooms
- Under unit lighting and sensor lighting to cuboard interior in kitchen
- Main operated Smoke and Carbon Monoxide detectors
- Standard phone provision capable of delivering broadband service (subject to purchaser subscription)
- Media plate TV/FM/sat/telephone socket outlet
- Sockets and switches to Satin Chrome throughout the unit

#### EXTERNAL

- Wall mounted stainless steel external balcony/ terrace light fitting
- Entrotect KMS Door entry system fitted with a high frequency PAC key fobs for door entry

#### WARRANTY

NHBC 10 year Warranty





A previous development show home photography






#### **BEAUTIFUL HOMES**

Homes are built and equipped to the highest standards and include the latest energy saving features.

## GREAT LOCATION & AMENITIES

From shops to restaurants to live entertainment, everything is close at hand. With London on your doorstep.



You'll be living adjacent to the ancient woods of Epping Forest and the countryside of East Anglia is within reach.



#### **FOR EVERY FAMILY**

A wide choice of open spaces, sports clubs and a dedicated play area on site make this a great place to raise children.

# E

**GREAT** 

By tube, bus, bike or car, it's easy to get to surrounding towns and commute into the centre of London.

**CONNECTIONS** 



#### A NEW COMMUNITY $^{\prime}$

You'll be there at the start of a growing new community, with plenty of opportunities to make new friendships.

# EDUCATION FOR THE FUTURE

There is an excellent choice of local schools from pre-nursery all the way through to university level.



Shared Ownership with Network homes can give you the repayment flexibility you need to get on the housing ladder.



No more sharing the fridge with strangers. With a Shared Ownership home you're in charge and free to decide the style and décor.



## A NAME YOU CAN TRUST

We have the experience and expertise to tailor exactly the right Shared Ownership package for you, simply and affordably.







Because good homes make everything possible

Network Homes is one of England's leading providers of quality homes. We love to build and we take great pride in the homes we deliver and manage. We build homes for Shared Ownership with a range of homes in London and the home counties.

We operate commercially but our profits are reinvested back into building more homes and providing a first class service to our customers. We take pride in providing an impressive specification which, coupled with sustainable design features, means our homes are ideal for modern living.

Working in partnership to provide local homes to local people.







FIND US AT:
Borders Lane, Loughton, Essex IG10 3SA

0344 8000 968 networkhomessales.co.uk