

41 St Johns Hill ■ Shrewsbury ■ SY1 1JQ ■ Tel: 01743 248351 ■ Fax: 01743 249217 ■ Web: www.zjandb.com ■ Email: info@zjandb.com



# 2 Sefton Drive, Bomere Heath, Shrewsbury, Shropshire, SY4 3NL

£275,000

A large 3 bedroom detached bungalow situated in the heart of a popular village. With a large detached garage/workshop, accommodation includes: Generous Entrance Hall, Living Room, Kitchen, Utility Room, 3 Double Bedrooms, Bathroom, GCH, DG, Solar Panels saving over £1000 per annum.

Useful Loft Space Offering Further Potential (subject to consent).

No Upward Chain.





# 2 Sefton Drive, Bomere Heath, Shrewsbury, Shropshire, SY4 3NL

The mention of any appliances and/or services within these sales particulars does not imply that they are in full and efficient working order.

## **Accommodation comprises**

Georgian style uPVC double glazed entrance door, with double glazed side windows.

# **Spacious Entrance Hall** 17' 5" x 10' 8" (5.30m x 3.25m)

2 double radiators, cupboard, access to useful, extensively boarded loft space with scope to provide further accommodation subject to any necessary planning consent.

**Living Room** 16' 0" x 12' 0" (4.87m x 3.65m) Feature exposed brick fireplace with quarry tile hearth and wooden lintel, cast iron glass fronted stove inset, double radiator, double glazed sliding patio doors lead onto rear garden, high level double glazed window to the side.

# **Kitchen** 12' 8" x 9' 7" (3.86m x 2.92m)

Fitted with wood fronted units with laminated work top, inset 1 1/2 bowl sink unit, deep tiled surround to work areas. integrated oven, microwave, 4 ring gas hob with filter hood above and fridge. Pull out larder, glass fronted display cabinet, double glazed side window, double radiator.

# **Utility Room** 8' 10" x 5' 3" (2.69m x 1.60m) Belfast style glazed sink, double radiator, wall mounted gas fired central heating boiler, double glazed window overlooking rear garden, double glazed door to the side.

**Bedroom 1** 13' 5"  $\times$  9' 11" (4.09m  $\times$  3.02m) Double radiator, double glazed window to the front.

**Bedroom 2** 10' 10" x 12' 10" max 9' 6" min (3.30 m x 3.91 m/2.89 m) Double radiator, double glazed window to the

front.

**Bedroom 3** 12' 8"  $\times$  7' 0" (3.86m  $\times$  2.13m) Double radiator, double glazed window to the side.

# **Bathroom** 9' 4" x 7' 1" (2.84m x 2.16m)

Fitted with bath with deep tiled surround, tiled shower cubicle, wash basin, WC, radiator, double glazed window to the rear.

#### Outside

The property is approached over a wide tarmacadam driveway providing ample parking, flanked to either side by lawns with shrub borders and rockery. The driveway continues through a gate to provide further parking and access to Large 'L' shape Garage/Workshop.

# Large 'L' shape Garage/Workshop

Up and over door and personal door.

## Rear Garden

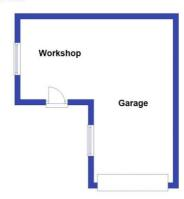
Providing privacy, mainly laid to lawn with raised paved patio to one corner and enclosed by close boarded timber fencing with concrete posts.

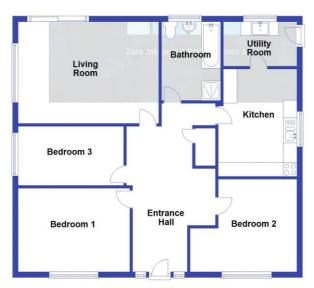
#### **Council Tax Band C**

**Tenure:** Our client advises us that the property is Freehold. Should you proceed with the purchase of the property, these details must be verified by your solicitor.

**Viewing:** To arrange a viewing call in at our office or telephone **01743 248351** 

#### **Ground Floor**






We accept no responsibility for any mistake or inaccuracy contained within the floorplan. The floorplan is provided as a guide only and should be taken as an illustration only. The measurements, contents and positioning are approximations only and provided as a guidance tooland not an exact replication of the property. Plan produced using PlanUp.

2 Sefton Drive, Bomere Heath

# FLOOR PLANS FOR GUIDANCE ONLY















## FREE MORTGAGE ADVICE

Whether you are a first time buyer, moving home, buying as an investor or looking to save on your mortgage payments, you will benefit from some **free** no obligation mortgage advice.

To arrange an appointment with Stephen Bath of Bee Mortgages, who is based at our office, call us on **01743 248351** 

Whole of Market, clear and relevant tailored to your individual needs and circumstances.

Your home may be repossessed if you do not keep up repayments on your mortgage