

PARK MODERN

Hyde Park, London



PARK MODERN

Hyde Park, London

parkmodern.com

PARK LIFE



NOTTING HILL

-124 - 270-2

KENSINGTON PALACE GARDENS

KENSINGTON PALACE KENSINGTON KENSINGTON GARDENS
































PARK MODERN Hyde Park, London























-










































Park Modern is the finest new residential development on Hyde Park, overlooking the gardens of Kensington Palace. The large floor-to-ceiling windows flood the residences with natural light and frame spectacular south-facing views of the Royal Park and London's iconic skyline.

The building by award-winning developers Fenton Whelan will include 57 residences, including three penthouses with significant park-facing terraces and two mews houses.

Amenities include concierge and security, valet parking and private car park, 25m swimming pool, gym and spa, beauty salon and cinema.

Park Modern is well-connected to Mayfair and the City and only a short stroll away from vibrant Notting Hill. Park Modern forms part of the £2 billion regeneration of Queensway which includes Fenton Whelan's new gates into the park.







DESIGN DEVELOPMENT

Please note that all aspects of the design development of Park Modern are continuously reviewed and Fenton Whelan Ltd reserve the right to make alterations without notice. All images are indicative only. © August 2021

THE LEASE

999 years

COPYRIGHT

Copyright for this document is retained by Fenton Whelan Ltd. The reproduction of the whole or any part of this document is strictly prohibited.

DEVELOPMENT BY FENTON WHELAN

PARK MODERN SALES



E: PCLD@KNIGHTFRANK.COM T: (0)20 7861 5321



FENTON WHELAN

parkmodern.com