

Silcroft House, High Street, Clayton West

Offers in Region of £600,000

Huddersfield, HD8 9NS



Whilst every attempt has been made to ensure the accuracy of the floorplan contained here, measurements of doors, windows, rooms and any other items are approximate and no responsibility is taken for any error, omission or mis-statement. This plan is for illustrative purposes only and should be used as such by any prospective purchaser. The services, systems and appliances shown have not been tested and no guarantee as to their operability or efficiency can be given. Made with Metropix ©2024



## Silcroft House, High Street

## Clayton West, Huddersfield, HD8 9NS

SILCROFT HOUSE IS A MOST UNIQUE, PERIOD RESIDENCE WITH FANTASTIC, MULTI-PURPOSE, TWO-STOREY BARN AND STUNNING STONE COBBLED COURTYARD. SET-BACK OUT OF HARMS WAY, THE PROPERTY OFFERS CHARACTER AND CHARM IN ABUNDANCE, OCCUPYING A GENEROUS PROPORTIONED PLOT AND IS COMPLEMENTED BY SPACIOUS AND VERSATILE ACCOMMODATION INTERNALLY. SITUATED IN THE SOUGHT-AFTER VILLAGE OF CLAYTON WEST, THE PROPERTY IS IN CATCHMENT FOR WELL-REGARDED SCHOOLING, CLOSE TO VILLAGE AMENITIES AND IDEALLY POSITIONED FOR ACCESS TO COMMUTER LINKS.

Tenure Freehold. Council Tax Band D. EPC Rating TBC.

## **KEY FEATURES:**

- Period property
- Four double bedrooms
- Separate barn building with two-floor accommodation
- Lower ground floor annexe with kitchen facilities





The property comprises entrance hall, spacious lounge, formal dining room, open-plan dining kitchen with balcony and cloakroom/pantry to the ground floor. To the lower ground floor is a versatile array of accommodation which is utilised as a guest suite/annexe currently, including an inner hallway, double bedroom, breakfast kitchen and shower room, which has independent, external access door from the courtyard into the kitchen. This portion of the property could be incorporated as further living accommodation to the main house and be utilised as a utility room and home office/playroom. To the first floor are three bedrooms and the house bathroom, with bed one having dressing room, ensuite facilities and access to a boarded attic space.

Externally, there is a gated driveway providing offstreet parking to the front, with beautiful, well stocked gardens laid to lawn with various flagged patio areas, a vegetable garden, external WC and garden store. A stone cobbled drive to the rear leads to the courtyard between the Silcroft House and the barn. There is a car port under the property providing sheltered storage, and a further external WC. The barn offers a great deal of opportunity with a workshop and store room to the ground floor and entertainment space to the first floor.





## **GROUND FLOOR**

## **ENTRANCE HALL**

Enter into the property through a double-glazed hardwood front door. The entrance hall features two ceiling light point, a radiator, multi-panel timber doors providing access to the formal dining room and the lounge, and a cottage-style door with Suffolk thumb latch encloses a staircase descending to the lower ground floor. There is a carpeted staircase with wooden banister rising to the first floor accommodation, and a useful overhead storage cupboard.

## LOUNGE

As the photography suggests, the lounge is a generously proportioned, light and airy reception room which enjoys a great deal of natural light courtesy of dual-aspect windows to the front and rear elevations. There is a central ceiling light point, two radiators, and twin multi-panel and timber doors providing access to the dining room. The focal point of the room is the fabulous, inglenook stone fireplace with brick backcloth and a twin-door, cast iron, log-burning stove set upon a raised brick hearth. There is also a beautiful, exposed stone surround and a vertical log store.

#### FORMAL DINING ROOM

The formal dining room boasts an array of period features, including decorative coving to the ceiling, a decorative picture rail, and exposed timber floorboards. There is a radiator, a central ceiling light point, and a part-bayed, double-glazed bank of windows to the side elevation with window seat beneath, overlooking the property's wellstocked and mature gardens. The focal point of the room is the inglenook fireplace with cast iron, living flame effect, gas fire set upon a raised stone hearth. The dining room also features a multi-panel door providing access to the open-plan dining kitchen.











## OPEN-PLAN DINING KITCHEN

The open-plan dining kitchen is an impressive, light and airy space, featuring three skylight windows, a double-glazed window to the side, and a pair of double-glazed French doors with adjoining windows overlooking the property's beautiful gardens. There is attractive tiled flooring, a fabulous exposed timber truss with beams on display, a partly exposed stone wall, and external doors including a multi-panel timber door to one side and a timber and glazed door leading onto the balcony.

The kitchen features a wide range of fitted base units with high-gloss cupboard fronts and complementary quartz work surfaces over, which incorporate a twinbowl ceramic Belfast sink unit with chrome mixer tap. There is a twin-plate, gas-fired AGA with canopy-style cooker hood over, an integrated microwave oven, and an integrated dishwasher. The kitchen also features space for a tall standing fridge freezer, fitted shelving, electric underfloor heating, three ceiling light points, various light points inset into the beams, and a doorway leading into a useful cloaks cupboard and pantry. The pantry features the same attractive tiled flooring, fitted cupboards, coat hanging, a shelf, and a hardwood double-glazed window to the side elevation.

#### BALCONY

The balcony boasts views over the property's courtyard and barn, as well as far-reaching views across the valley. It features a timber banister with spindle balustrade, and is an ideal space for al fresco dining while enjoying the afternoon and evening sun.



## LOWER GROUND FLOOR


Taking the stone stairwell from the entrance hall, you reach the lower ground floor. This versatile and useful space is currently utilised as a guest suite/annexe. At the bottom of the stairs is fabulous Yorkshire stone flagged flooring, inset spotlighting to the ceiling, and recessed stone shelving. A multi-panel sliding door provides access to the bedroom, while the hallway continues to a useful understairs storage area and a doorway providing access to the kitchen.

## LOWER GROUND FLOOR BEDROOM


This bedroom features a beautiful, vaulted, exposed stone ceiling with stone walls, Yorkshire stone flagged flooring, and original stone niches which have been utilised as display shelving. There are two bedside reading lights, floor-mounted spotlights, a wall-mounted LED baton over the door, a vertical anthracite column radiator, and a window to the rear elevation. The bedroom can accommodate a double bed with ample space for freestanding furniture and is currently furnished with a fitted cupboard with shelving in situ and an adjoining hanging rail. This cupboard also houses the hot water cylinder.

## LOWER GROUND FLOOR SHOWER ROOM

The shower room features a contemporary three-piece suite comprising of a wet room-style shower with fixed glazed shower guard and thermostatic shower, a lowlevel w.c. with concealed cistern and push-button flush which also incorporates a broad wash hand basin with chrome Monobloc mixer tap and vanity cupboards beneath. There is tiled flooring and tiling to the walls, inset spotlighting to the ceiling, an anthracite ladder-style radiator, an extractor fan, an LED backlit vanity mirror, and a recessed shelf ideal for toiletries.







## LOWER GROUND FLOOR KITCHEN

The beautiful Yorkshire stone flagged flooring continues through from the lower ground hallway into the kitchen, which features featured base units with high-gloss cupboard fronts and complementary rolled edge work surfaces over. The kitchen is equipped with a four-ring ceramic hob with canopystyle cooker hood over, a built-in electric double oven, plumbing and provisions for an automatic washing machine, a beautiful stone sink, fitted wall cabinets, and a stone shelf. There is inset spotlighting to the ceiling, a ceiling light point, a double-glazed hardwood window to the side elevation, and a multipanel door leading to the wet room-style shower room. A fabulous timber and obscure-glazed door to the rear elevation provides access to the property's courtyard.

## **FIRST FLOOR**

#### **FIRST FLOOR LANDING**


Taking the staircase from the entrance hall, you reach the first floor landing, which features multi-panel timber doors providing access to two bedrooms and the house bathroom, a further multi-panel and obscure-glazed door providing access to the principal bedroom, and a secret cupboard at the head of the staircase which is utilised as shoe storage. The landing also features two ceiling light points, a wooden banister with spindle balustrade, and various overhead cabinets for additional storage.

#### BEDROOM ONE

Bedroom one is a generously proportioned, light and airy double bedroom with ample space for freestanding furniture. The room boasts decorative coving to the ceiling, exposed timber floorboards, a central ceiling light point, a radiator, and two double-glazed hardwood windows to the side elevation. The principal bedroom is separated into various sections, including a walk-in wardrobe/dressing area and an open en-suite shower room. The dressing area features a ceiling light point and a radiator and was previously utilised as an entirely separate bedroom. A kite winding staircase provides access to a useful attic space.









## BEDROOM ONE EN-SUITE SHOWER ROOM

The principal bedroom also boasts open en-suite shower room which features a modern three-piece suite comprising of a fixed frame shower cubicle with thermostatic rainfall shower and separate handheld attachment, a low-level w.c. with push-button flush, and a circular bowl wash hand basin set upon a large vanity shelving unit with mounted chrome mixer tap and mirrored splashback. There is attractive tiled flooring and tiling to the splash areas, inset spotlighting to the ceiling, an extractor fan, and a chrome ladder-style radiator.

## ATTIC SPACE

The attic is accessed via a kite winding staircase from the dressing area of bedroom one. It is boarded, features a fluorescent tube light point, has plug points in situ, and is a great space for additional storage.

## **BEDROOM TWO**


Bedroom two is a generously proportioned double bedroom with ample space for freestanding furniture. There is inset spotlighting to the ceiling, a radiator, a loft hatch providing access to a separate useful attic space, and a bank of double-glazed windows to the front elevation, offering a pleasant open-aspect view up Holmfield Close and over rooftops.

## BEDROOM THREE

Bedroom three can accommodate a double bed with ample space for freestanding furniture. There are two sets of hardwood double-glazed windows to the rear elevation, a ceiling light point, a radiator, and a decorative cast-iron fireplace.







## HOUSE BATHROOM

The house bathroom features a white three-piece suite which comprises of a double-ended panel bath with showerhead mixer tap, a broad pedestal wash hand basin with chrome mixer tap, and a low-level w.c. with push-button flush. There is tiled flooring and tiling to the walls, recessed lighting to the ceiling, a cast-iron column radiator, and a bank of doubleglazed hardwood windows with obscure glazed inserts to the front elevation.

## **EXTERNAL**

Externally, Silcroft House features a tarmacadam driveway, accessed off High Street via twin gates. The driveway continues to a pathway which leads to the side entrance door. The gardens are laid predominantly to lawn and feature well-stocked flower, tree and shrub beds with various rockeries, additional lawn areas, and privacy bearing laurel hedging. The gardens are most impressive, featuring a stone flagged patio area which is an ideal space for al fresco dining and barbecuing, a hard standing for a Wendy house, and a vegetable patch comprising various raised beds and space for a greenhouse. There is also a hardstanding for a garden tool shed, an external tap, and a gate which encloses a staircase leading to the courtyard. A stone arched doorway leads to the first floor pedestrian access door into the barn and to the outside w.c., which features a lowlevel w.c. with raised cistern. COURTYARD The courtyard is accessed via five-bar timber gate from High Street and is a shared pedestrian access lane for the neighbouring property. The curtilage of the property begins inline with the cobbled driveway, which leads to the rear courtyard, where there is a fabulous stone barn, an access door to the lower ground floor annexe/guest suite, and a fantastic under dwelling storage area which could be utilised as a garage/workshop or garden/log store. The rear courtyard also features external security lights, a staircase leading to the main garden to the side of the property, and provides access to various stone sheds and outbuildings.







## BARN

The ground floor accommodation of the barn comprises of two useful and versatile spaces; the first of which is utilised as a workshop with lighting and power in situ, Yorkshire stone flagged flooring and exposed stone walls. There is an exposed brick chimney breast with space for an open fire. The second room is utilised as a garage store, again with lighting and power in situ, and a timber tread staircase leads to the first floor accommodation. There is an access hatch to the side of the barn which leads to a sub-terrain courtyard/storage area with separately accessed, pedestrian, cottage-style door. The first floor accommodation of the barn has had a variety of uses over the years, including as a quest suite and entertainment area. The space enjoys a great deal of natural light courtesy of three banks of double-glazed hardwood windows to the front elevation and three double-glazed skylight windows. There are exposed timber floorboards, and lighting and power in situ.







## VIEWING

For an appointment to view, please contact the Kirkburton Office on 01484 603399.

#### **BOUNDARY OWNERSHIP**

The boundary ownerships and tenure of the property have not been checked on the title deeds for any discrepancies or rights of way if any (This is a standard statement on all our brochures due to the Property Misdescription's Act)

## COPYRIGHT

Unauthorised reproduction prohibited.

#### **FREE VALUATIONS**

If you are thinking of a move then take advantage of our FREE valuation service, telephone our nearest office for a prompt and efficient service.

#### CONSUMER PROTECTION FROM UNFAIR TRADING REGULATIONS 2008

Simon Blyth for themselves and for the vendors or lessors of this property, whose agent they are, have made every effort to ensure the details given have been prepared in accordance with the above act and to the best of our knowledge give a fair and reasonable representation of the property. Please note:

- There is a six inch measurement tolerance or metric equivalent and the measurements given should not be entirely relied upon and purchasers must make their own measurements if ordering carpets, curtains or other equipment.
- 2. None of the main services, i.e. gas, water, electricity, drainage or central heating system (if any) have been tested in any way whatsoever. This also includes appliances which are to be left in situ by the vendors.

PURCHASERS MUST SATISFY THEMSELVES AS TO THE CONDITION AND EFFECTIVENESS OF ANY SUCH APPLIANCES OR SERVICES.

#### FLOOR PLANS NOT TO SCALE - FOR IDENTIFICATION PURPOSES ONLY.

#### MAILING LIST

Keep up to date with all our new properties. Let us know your price range, the area and type of home you require by registering on our mailing list.

#### MORTGAGE ADVICE

Simon Blyth Estate Agents understand that getting appropriate mortgage advice is a crucial part of the home buying process. Finding a suitable mortgage has always been something of a daunting experience which is why we would like to introduce you to our independent mortgage advisors. They provide tailored mortgage solutions through a wealth of experience in the mortgage and property market and offer access to the full unrestricted range of products available.

Our advisors are dedicated to providing ongoing guidance and advice throughout the entire house purchase process keeping you, your estate agent and solicitor involved with continual updates on the progress. Once in your new home they will be available for ongoing support to build a long term relationship for your future mortgage planning. Your home may be repossessed if you do not keep up repayments on your mortgage.

For friendly expert advice on your mortgage requirements, or to discuss the potential of making your ideas a reality then please call in or phone for a chat.

OFFICE OPENING TIMES 7 DAYS A WEEK Monday to Friday – 8:45am to 5:30pm Saturday – 9am to 4:30pm Sunday – 11am to 4pm



# Simon Blyth Estate Agents

81e North Road, Kirkburton - HD8 0RL

01484 603399

kirkburton@simonblyth.co.uk

www.simonblyth.co.uk/

	Huddersfield						Pontefract		
01924	01484	01484	01484	01226	01143 216	01226	01977	0113	
361631	651878	689689	603399	762400	590	731730	800259	4689331	